


TDK Thin Film Power inductor TFF160805ALC series

FEATURES

- The package size of TFF1608 is L 1.6mm x W 0.8mm.
- The thickness of this product is 0.55mm, and it is very thin compared with other same kind of products.
- This product consists of original fine copper pattern with micro-processing technology .
- The coil pattern is coated with metal magnetic material.
- · Superior DC-Bias characteristics .
- This product corresponds to ROHS.

PRODUCTS SHAPE



APPLICATIONS

- •Generic use for DC/DC Converter of portable device.
- •Used for Smart phone, Feature phone, HDD, SSD, etc.

DIMENSIONS

	±0.2	Width ±0.2 [mm]	Max.	Terminal Ref. [mm]
TFF160805ALC	1.6	0.8	0.55	0.3

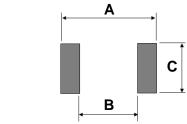
PRODUCT IDENTIFICATIONS

TFF 1608 05 ALC-1R0 M T AA

(1) (2) (3) (4) (5) (6) (7) (8)

- (1) Series name
- (2) Product size (Length, Width)
- (3) Product height
- (4) Product identification
- (5) Inductance value (R10: 0.10µH)
- (6) Inductance tolerance (M: ±20%)
- (7) Packing style (T: Taping)
- (8) Control mark

RECOMMENDED RAND PATTERN



	A [mm]	B [mm]	C [mm]	
TFF160805ALC	2.0	0.8	0.8	

ELECTRICAL CHARACTERISTICS

Identification	Inductance [μH]	Test frequency [MHz]	DC Resistance [mOhm]	Rated current	
				Isat [A]	Itemp [A]
			Max	Max.	Max
TFF160805ALC-1R0MTAA	1.0 +/-20%	1.0	250	1.0	1.1

Isat : Depend on the Inductance Saturation. (-30% Reduction from Initial L Value/ Test Freq. 1MHz)

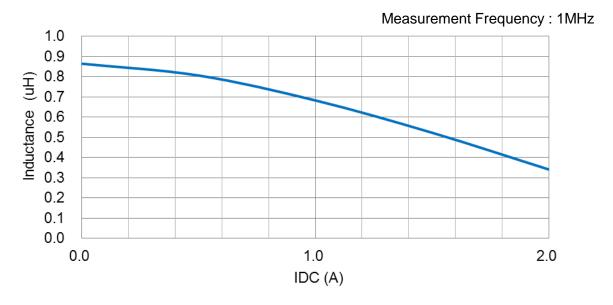
Itemp: Depend on the Self Temperature Rise. (40deg.C Typ. Thermal Resistance of test board: 50deg.C/W)



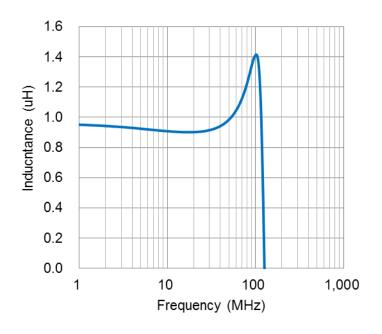
TDK Thin Film Power inductor TFF160805ALC series

公TDK

INDUCTANCE vs. DC BIAS



INDUCTANCE vs. FREQUENCY



RESISTANCE vs. FREQUENCY

