

Approval Specification	Customer's Approval Certificate			
TO:	Checked & Approved by:			
Part No.:	Date:			
Customer's Part No.:	Please return this copy as a certification of your approval			

BEIJING ZHONGXUN SIFANG SCIENCE & TECHNOLOGY CO.,LTD.

Tel: +86-010-58937383 Fax: +86-010-58937263 E-mail: zxsf_sales@163.com

QQ: 3037058772

Website: http://www.sfsaw.com
Add: No 201, Block A. Building 3. Yongjie Beilu

Yongfeng high-tech industrial base

Haidian District Beijing city

Part No.	:	SFR304D
Pages	:	7
Date	:	2015/11/17
Revision	:	1.0





Prepared by:	重档林
Checked by:	张伟
Approved by:	蒋燕港


History Record

Date	Part No.	Version No.	Modify Content	Remark

Please read notes at the end of this document. -2 - <u>www.bjzxsf.net</u> <u>www.sfsaw.com</u> 2015/11/17

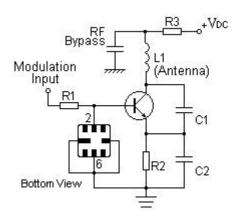
Features

- 1-port Resonator
- Ceramic Package for Surface Mounted Technology (SMT)
- **RoHS** compatible
- Package size 5.00x5.00x1.50mm³
- Package Code QCC8C
- Electrostatic Sensitive Device(ESD)

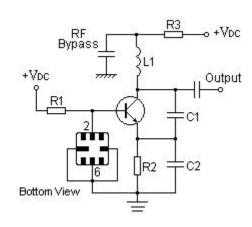


Application

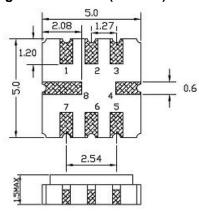
Typical Low-Power Transmitter Application

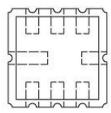


Typical Local Oscillator Application



Package Dimensions (QCC8C)

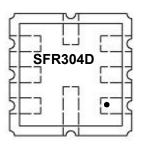




Pin Configuration

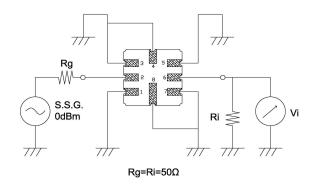
2	Input/ Output			
6	Output/ Input			
1,3,5,7	To be Grounded			
4,8	Case Ground			

Marking Description

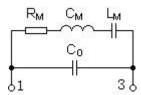


•	Pin 4
R	SAW Resonator
340.3	Part Number

Test Circuit



Equivalent LC Model



Performance

Maximum Rating

ltem		Value	Unit
DC Voltage	V_{DC}	±30	V
Operation Temperature	Т	-40 ~ +85	℃
Storage Temperature	T_{stg}	-40 ~ +85	℃
RF Power Dissipation	Р	15	dBm

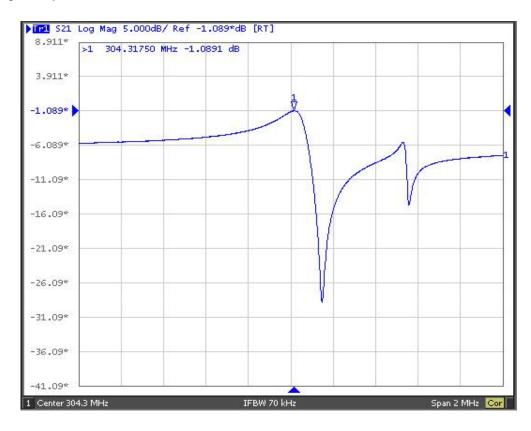
Electronic Characteristics

Test Temperature: 25°C±2°C

Terminating source impedance: 50Ω Terminating load impedance: 50Ω

	Item:		Minimum	Typical	Maximum	Unit
Center	Absolute Frequency	fc		304.30		MHz
Frequency	Tolerance from 304.30MHz	$\triangle f_c$		±75		KHz
Insertion Loss(n	nin)	IL		1.1	2.0	dB
Quality Factor	Unloaded Q	Qu		17496		
Quality Factor	50Ω Loaded Q	Q_L		1789		
Frequency Aging Absolute Value during the First Year		f _A		≤10		ppm/yr
DC Insulation R	esistance between Any Two Pins		1.0			ΜΩ
RF Equivalent RLC Model	Motional Resistance	R _M		11.3	15.0	Ω
	Motional Inductance	L _M		104.3		μН
	Motional Capacitance	См		2.74		fF
	Static Capacitance	C ₀	3.62	3.92	4.22	pF

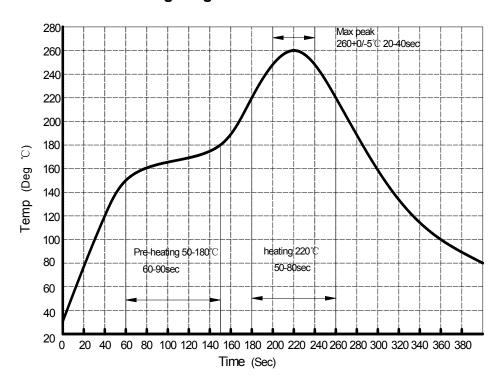
Frequency Response



Reliability (The SAW components shall remain electrical performance after tests)

No.	Test item	Test condition
1	Temperature Storage	(1) Temperature: 85°C±2°C , Duration: 250h , Recovery time: 2h±0.5h (2) Temperature: -40°C±3°C , Duration: 250h ,Recovery time: 2h±0.5h
2	Humidity Test	Conditions: 60°C±2°C , 90~95% RH Duration: 250h
3	Thermal Shock	Heat cycle conditions: TA=-40°C±3°C, TB=85°C±2°C, t1=t2=30min, Switch time: ≤3min , Cycle time: 100 times , Recovery time : 2h±0.5h.
4	Vibration Fatigue	Frequency of vibration: 10~55Hz Directions: X,Y and Z Duration: 2h
5	Drop Test	Cycle time: 10 times Height: 1.0m
6	Solder Ability Test	Temperature: 245°C±5°C Duration: 3.0s5.0s Depth: DIP2/3 , SMD1/5
7	Resistance to Soldering Heat	(1)Thickness of PCB:1mm , Solder condition: 260°C±5°C , Duration: 10±1s (2)Temperature of Soldering Iron: 350°C±10°C , Duration: 3~4s , Recovery time : 2 ± 0.5h

Recommended Reflow Soldering Diagram



SAW Resonator SFR304D 340.3MHz

Notes

- 1. As a result of the particularity of inner structure of SAW products, it easy to be breakdown by electrostatic, so we should pay attention to **ESD protect** in the test.
- 2. **Static voltage** between signal load and ground may cause deterioration and destruction of the component. Please avoid static voltage.
- 3. **Ultrasonic cleaning** may cause deterioration and destruction of the component. Please avoid ultrasonic cleaning.
- 4. Only leads of component may **be soldered**. Please avoid soldering another part of component.
- 5. There is a close relationship between the device's performance and **matching network**. The specifications of this device are based on the test circuit shown above. L and C values may change depending on board layout. Values shown are intended as a guide only.

Please read notes at the end of this document. -7- www.bjzxsf.net www.sfsaw.com 2015/11/17