

RŏHS

### HfUbg]YbhJo`HU[ Y Gi ddfeggcfg for ESD protection

## GC8!) & 'D`Ugh]W9bWUdgi `UhY''9G8 'DfchYWi]cb'D]cXYg'

## DESCRIPTION

The ESD5Z5.0C is designed to protect voltage sensitive components from ESD and transient voltage events. Excellent clamping capability, low leakage, and fast response time, make these parts ideal for ESD protection on designs where board space is at a premium. This device has been specifically designed to protect sensitive components which are connected to data and transmission lines from overvoltage caused by ESD (electrostatic discharge), CDE (Cable Discharge Events), and EFT (electrical fast transients).

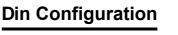
## **Features**

- ◆ IEC61000-4-2 ( ESD) ± 15KV (Air)
  - ± 8KV (contact)
- ◆ IEC61000-4-4 (EFT) 40A (5/50ns)
- Peak power dissipation: 45W (8/20us)
- Protects one directional I/O line
- Low clamping voltage
- Working voltages : 5.0V
- Low leakage current

# AUf\_]b[. 5C∞


# Applications

- High Speed Line :USB1.0/2.0, VGA, DVI, SDI,
- Serial and Parallel Ports
- Notebooks, Desktops, and Servers
- Cellular handsets and accessories
- Portable Instrumentation
- Projection TV
- Peripherals





## 7]fWi]hi8]U[fUa



# **Mechanical Characteristics**

- ♦ Package: SOD-523
- ♦ Flammability Rating: UL 94V-0
- Terminals: Gold plated, solderable per MIL-STD-750, method 2026
- Packaging: Tape and Reel

## Absolute Maximum Ratings (T<sub>A</sub>=25°C unless otherwise specified)

Parameter	Symbol	Value	Unit
ESD per IEC 61000-4-2 (Air) ESD per IEC 61000-4-2 (Contact)	VESD	± 15 ± 8	KV
Peak Pulse Power (8/20µs)	P <sub>PP</sub>	45	W
Operating Temperature	Торт	−40 to +150	°C
Storage Temperature	Тѕтс	-40 to +150	°C

The above data above is for reference only.





## HfUbg]YbhJo`HU[YGiddfeggcfg for ESD protection

## Electrical Characteristics (TA=25°C unless otherwise specified)

Symbol	Param	Test Condition	Min	Тур	Max	Units
V <sub>RWM</sub>	Reverse Working Voltage				5.0	V
$V_{BR}$	Reverse Breakdown Voltage	I <sub>T</sub> = 1mA	5.6			V
I <sub>R</sub>	Reverse Leakage Current	V <sub>RWM</sub> = 5V			1.0	μA
Vc	Clamping Voltage	$I_{PP} = 1A, t_p = 8/20 \mu s$			10	V
V <sub>C</sub>	Clamping Voltage	I <sub>PP</sub> = 3A, t <sub>p</sub> = 8/20μs			15	V
CJ	Junction Capacitance	V <sub>R</sub> = 0V, f = 1MHz		6.5	12	pF

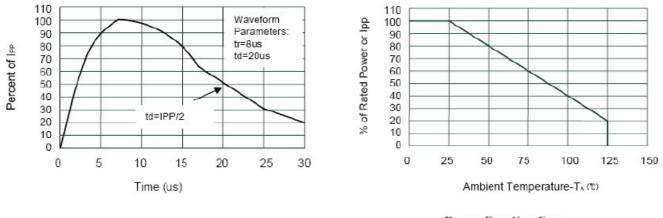
The above data are for reference only.



# 9G8) N5.0C

## HfUbg]YbhJo`HU[YGiddfeggcfg for ESD protection

### **ELECTRICAL CHARACTERISTICS CURVE**



Pulse Waveform

Power Derating Curve

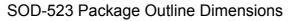
The above data are for reference only.

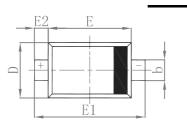


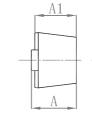
# 9G8) N5.0C

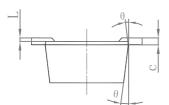
### HfUbg]YbhJo`HU[ Y Gi ddfeggcfg for ESD protection

#### **Outlitne Drawing**



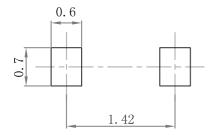






Symbol	Dimensions	In Millimeters	Dimensions In Inches			
Symbol	Min	Max	Min	Max		
A	0.510	0.770	0.020	0.031		
A1	0.500	0.700	0.020	0.028		
b	0.250	0.350	0.010	0.014		
С	0.080	0.150	0.003	0.006		
D	0.750	0.850	0.030	0.033		
E	1.100	1.300	0.043	0.051		
E1	1.500	1.700	0.059	0.067		
E2	0.200 REF		0.008 REF			
L	0.010	0.070	0.001	0.003		
K	7° REF		7° REF			

### Suggested Pad Layout



Note:

1.Controlling dimension:in/millimeters.

2.General tolerance: ±0.05mm.

3. The pad layout is for reference purposes only.

#### PACKAGE SPECIFICATIONS

Package	Reel Size	Reel DIA. (mm)	Q'TY/Reel (pcs)	Box Size (mm)	QTY/Box (pcs)	Carton Size (mm)	Q'TY/Carton (pcs)
SOD-523	7'	178	3000	183×188×80	18,000	386×265×215	108,000

## Important Notice and Disclaimer

Microdiode Electronics (Jiangsu) reserves the right to make changes to this document and its products and specifications at any time without notice. Customers should obtain and confirm the latest product information and specifications before final design, purchase or use.

Microdiode Electronics (Jiangsu) makes no warranty, representation or guarantee regarding the suitability of its products for any particular purpose, not does Microdiode Electronics (Jiangsu) assume any liability for application assistance or customer product design. Microdiode Electronics (Jiangsu) does not warrant or accept any liability with products which are purchased or used for any unintended or unauthorized application.

No license is granted by implication or otherwise under any intellectual property rights of Microdiode Electronics (Jiangsu).

Microdiode Electronics (Jiangsu) products are not authorized for use as critical components in life support devices or systems without express written approval of Microdiode Electronics (Jiangsu).