

ESDLC3V3D3B

Description

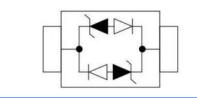
ESDLC3V3D3B is designed to protect voltage sensitive components from ESD and transient voltage events. Excellent clamping capability, low leakage, and fast response time, make these parts ideal for ESD protection on designs where board space is at a premium. Because of its small size, ultra-low capacitance values, it is very suitable for signal port and board space speed transmission is very small places, such as Ethernet, mobile phones, MP3 players, digital cameras and other portable.

Features

- Ultra low leakage: nA level
- Operating voltage: 3.3V
- Package: SOD-323
- Protects one I/O line (unidirection)
- Low clamping voltage
- Complies with following standards:
 - IEC 61000-4-2 (ESD) immunity test
 Air discharge: ±15kV
 Contact discharge: ±8kV
 - Contact alcontaiger _cont
 - IEC61000-4-4 (EFT) 40A (5/50ns)
 - IEC61000-4-5 (Lightning) 12A (8/20µs)



Functional Diagram



Applications

- Cell Phone Handsets and Accessories
- Microprocessor based equipment
- Personal Digital Assistants (PDA's)
- Notebooks, Desktops, and Servers
- Portable Instrumentation
- Peripherals
- USB Interface

Absolute Maximum Ratings(Tamb=25°C unless otherwise specified)

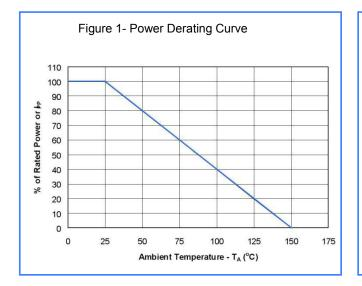
Parameter	Symbol	Value	Unit	
Peak Pulse Power (8/20µs)	P_{PP}	350	Watts	
ESD per IEC 61000-4-2 (Air)	M	±15	KV	
ESD per IEC 61000-4-2 (Contact)	V _{ESD}	±8	KV	
Lead Soldering Temperature	Τι	260 (10 sec)	°C	
Operating Temperature Range	TJ	-55 to +150	°C	
Storage Temperature Range	T _{stj}	-55 to +150	°C	

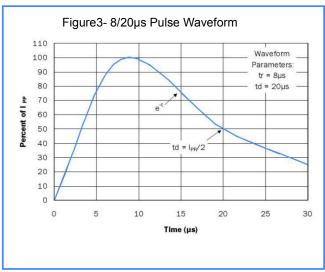


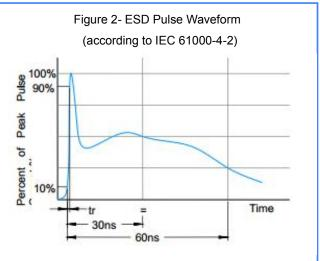
Electrical Characteristics (TA = 25 °C unless otherwise noted)

Parameter	Symbol	Conditions	Min.	Тур.	Max.	Units
Reverse Stand-off Voltage	V_{RWM}				3.3	V
Reverse Breakdown Voltage	V_{\scriptscriptstyleBR}	It = 1mA		4		v
Reverse Leakage Current	I _R	V _R =VRWM			40	μA
Clamping Voltage	Vc	I _{₽₽} =1A, t _₽ = 8/20µs			7.5	V
		I _{₽₽} =21A, t _₽ = 8/20µs			15	V
Junction Capacitance	C	V _R =0V, f = 1MHz		1		pF

Characteristics Curves

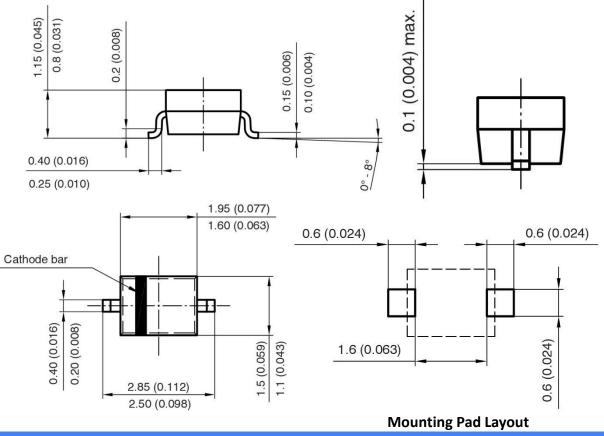








ACKAGE OTLINE DIMENSIONS in millimeters (inches) :SOD3B23



Disclaimer

Specifications are subject to change without notice.

The device characteristics and parameters in this data sheet can and do vary in different applications and actual device performance may vary over time.

Users should verify actual device performance in their specific applications.