

APPROVAL SHEET

RFLPF Series – 1608(0603)- RoHS Compliance

MULTILAYER CERAMIC LOW PASS FILTER

Halogens Free Product

690 ~ 960 MHz Working Frequency

P/N: RFLPF16080G9D9T

*Contents in this sheet are subject to change without prior notice.

FEATURES

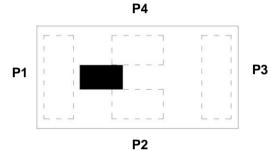
- 1. Miniature footprint: 1.6 X 0.8 X 0.7 mm³.
- 2. Low Profile Thickness
- 3. Low Insertion loss
- 4. LTCC process

APPLICATIONS

1. 690~960 MHz Working Frequency.

CONSTRUCTION

Top view



PINConnectionPINConnection1Input port3Output port2GND4GND

DIMENSIONS

Figure	Symbol	Dimension (mm)
L T	L	1.60 ± 0.10
Top view ≥	W	0.80 ± 0.10
	Т	0.7 max.
Side view	А	0.225 ± 0.05
Side view	В	0.40 ± 0.05
A B C	С	0.30 ± 0.05
Bottom view	D	0.65 ± 0.05
Bottom view	Е	0.21 ± 0.05
	F	0.22 ± 0.05



ELECTRICAL CHARACTERISTICS

RFLPF16080G9D9T	Specification	
Frequency Range	690 ~ 960 MHz	
Insertion Loss	0.9 dB max. at +25℃ 1.1 dB max. at -40℃~+85℃	
Attenuation	20 dB min. @ 1350 ~ 1920 MHz 45 dB min. @ 2070 ~ 2880 MHz	
VSWR	1.92 max.	
Characteristics Impedance	50 Ω	
Moisture sensitivity levels	LEVEL 1 (Refer to : IPC/JEDEC J-STD-020)	

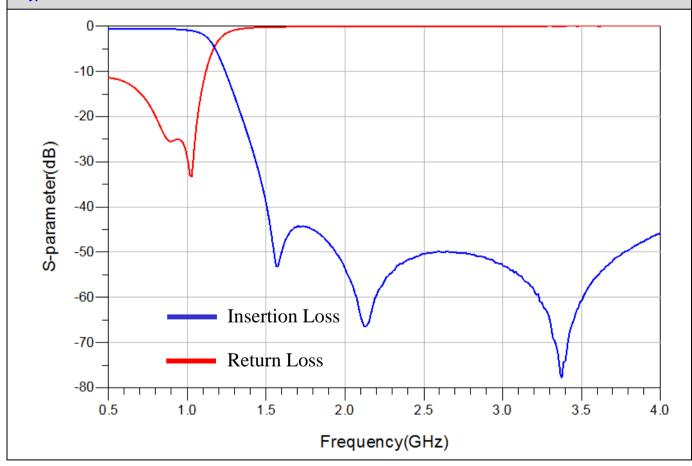
Operating & Storage Condition (Component)

Operation Temperature Range: $-40 \sim +85 ^{\circ}\text{C}$ Storage Temperature Range: $-40 \sim +85 ^{\circ}\text{C}$

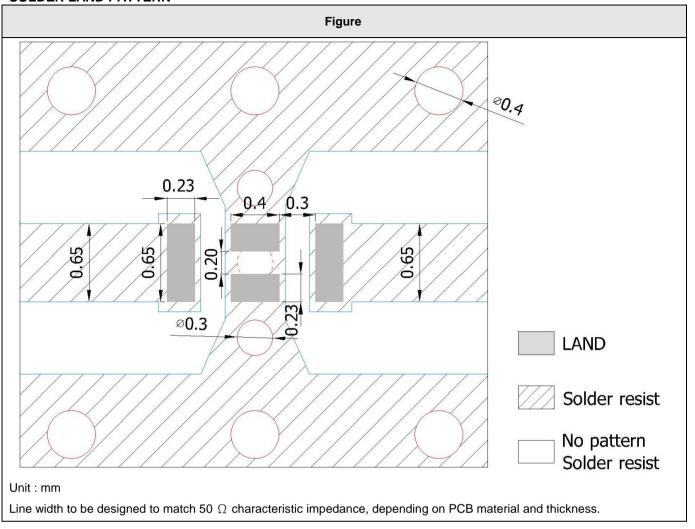
Storage Condition before Soldering (Included packaging material)

Storage Temperature Range: $+5 \sim +40 \,^{\circ}$ C Humidity: 30 to 70% relative humidity

Typical Electrical Chart



SOLDER LAND PATTERN





RELIABILITY TEST

Test item	Test condition / Test method	Specification	
Solderability	*Solder bath temperature : 235 ± 5°C	At least 95% of a surface of each terminal	
JIS C 0050-4.6	*Immersion time : 2 ± 0.5 sec	electrode must be covered by fresh solder.	
JESD22-B102D	Solder : Sn3Ag0.5Cu for lead-free		
Leaching	*Solder bath temperature: 260 ± 5°C	Loss of metallization on the edges of each	
(Resistance to	*Leaching immersion time : 30 ± 0.5 sec	electrode shall not exceed 25%.	
dissolution of	Solder : SN63A	electrode Shall flot exceed 25 %.	
metallization)			
IEC 60068-2-58			
Resistance to soldering heat	*Preheating temperature: 120~150°C,	No mechanical damage.	
JIS C 0050-5.4	1 minute.	Electrical specification shall satisfy the	
	*Solder temperature : 270±5°C	descriptions in electrical characteristics under	
	*Immersion time: 10±1 sec	the operational temperature range within -40	
	Solder : Sn3Ag0.5Cu for lead-free	~ 85°C.	
	Measurement to be made after keeping at	Loss of metallization on the edges of each	
		electrode shall not exceed 25%.	
	room temperature for 24±2 hrs		
Drop Test	*Height: 75 cm	No mechanical damage.	
JIS C 0044	*Test Surface : Rigid surface of concrete or	Electrical specification shall satisfy the	
Customer's specification.	steel.	descriptions in electrical characteristics under	
		the operational temperature range within -40	
	*Times : 6 surfaces for each units ; 2 times	~ 85°C.	
	for each side.		
Vibration	*Frequency: 10Hz~55Hz~10Hz(1min)	No mechanical damage.	
JIS C 0040	*Total amplitude : 1.5mm	Electrical specification shall satisfy the	
	·	descriptions in electrical characteristics under	
	*Test times : 6hrs.(Two hrs each in three	the operational temperature range within -40	
	mutually perpendicular directions)	~ 85°C.	
Adhesive Strength	*Pressurizing force :	No remarkable damage or removal of the	
of Termination	5N(≦0603) ; 10N(>0603)	termination.	
JIS C 0051- 7.4.3	*Test time: 10±1 sec		
Bending test	The middle part of substrate shall be	No mechanical damage.	
JIS C 0051- 7.4.1	pressurized by means of the pressurizing rod	Electrical specification shall satisfy the	
	at a rate of about 1 mm/s per second until the	descriptions in electrical characteristics under	
	deflection becomes 1mm/s and then pressure	the operational temperature range within -40	
	shall be maintained for 5±1 sec.	~ 85°C.	
	Measurement to be made after keeping at		
	room temperature for 24±2 hours		

Temperature cycle JIS C 0025	 30±3 minutes at -40°C±3°C, 10~15 minutes at room temperature, 30±3 minutes at +85°C±3°C, 10~15 minutes at room temperature, Total 100 continuous cycles Measurement to be made after keeping at room temperature for 24±2 hrs 	No mechanical damage. Electrical specification shall satisfy the descriptions in electrical characteristics under the operational temperature range within -40 ~ 85°C.
High temperature JIS C 0021 Humidity	*Temperature: 85°C±2°C *Test duration: 1000+24/-0 hours Measurement to be made after keeping at room temperature for 24±2 hrs	No mechanical damage. Electrical specification shall satisfy the descriptions in electrical characteristics under the operational temperature range within -40 ~ 85°C.
(steady conditions) JIS C 0022	*Humidity: 90% to 95% R.H. *Temperature: 40±2°C *Time: 1000+24/-0 hrs. Measurement to be made after keeping at room temperature for 24±2 hrs % 500hrs measuring the first data then 1000hrs data	No mechanical damage. Electrical specification shall satisfy the descriptions in electrical characteristics under the operational temperature range within -40 ~ 85°C.
Low temperature JIS C 0020	*Temperature : -40°C±2°C *Test duration : 1000+24/-0 hours Measurement to be made after keeping at room temperature for 24±2 hrs	No mechanical damage. Electrical specification shall satisfy the descriptions in electrical characteristics under the operational temperature range within -40 ~ 85°C.



SOLDERING CONDITION

Typical examples of soldering processes that provide reliable joints without any damage are given in Fig 2,

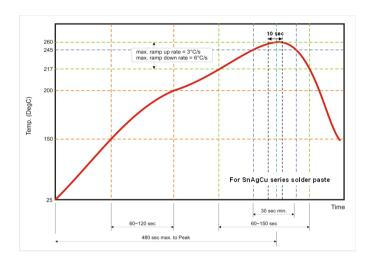


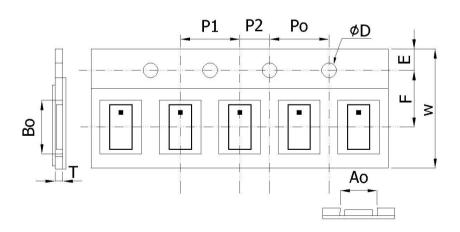
Fig 2. Infrared soldering profile

ORDERING CODE

RF	LPF	1608	0G9	D	9	T
Walsin	Product Code	Dimension code	Central	Application	Specification	Packing
RF device	LPF:	Per 2 digits of	Frequency	D:GSM900/	Design Code	T : Reeled
	Low Pass Filter	Length, Width	0G9 :0.9 GHz	DCS1800		
		e.g:1608:				
		L=1.6mm,				
		W= 0.8mm,				

Minimum Ordering Quantity: 4000 pcs per reel.

PACKAGING

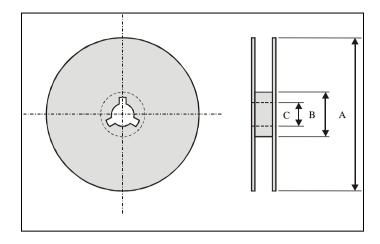


Paper Tape specifications (unit :mm)

Index	Ao	Во	ΦD	Т	W
Dimension (mm)	0.975 ± 0.10	1.83 ± 0.10	1.55 + 0.05	0.75 ± 0.10	8.0 ± 0.10
Index	E	F	Po	P1	P2
Dimension (mm)	1.75 ± 0.10	3.50 ± 0.05	4.00 ± 0.10	4.00 ± 0.10	2.00 ± 0.05



Reel dimensions



Index	А	В	С
Dimension (mm)	Ф178.0	Ф60.0	Ф13.0

Taping Quantity:4000 pieces per 7" reel

CAUTION OF HANDLING

Limitation of Applications

Please contact us before using our products for the applications listed below which require especially high reliability for the prevention of defects, which might directly cause damage to the third party's life, body or property.

- (1) Aircraft equipment
- (2) Aerospace equipment
- (3) Undersea equipment
- (4) Medical equipment
- (5) Disaster prevention / crime prevention equipment
- (6) Traffic signal equipment
- (7) Transportation equipment (vehicles, trains, ships, etc.)
- (8) Applications of similar complexity and /or reliability requirements to the applications listed in the above.

Storage condition

- (1) Products should be used in 6 months from the day of WALSIN outgoing inspection.
- (2) Storage environment condition.
 - Products should be storage in the warehouse on the following conditions.

■ Temperature : +5 to +40°C

Humidity : 30 to 70% relative humidity

- Don't keep products in corrosive gases such as sulfur. Chlorine gas or acid or it may cause oxidization of electrode, resulting in poor solderability.
- Products should be storage on the palette for the prevention of the influence from humidity, dust and son on.
- Products should be storage in the warehouse without heat shock, vibration, direct sunlight and so on.
- Products should be storage under the airtight packaged condition.