### INDUCTORS

**⊗TDK** 

### Inductors for standard circuits Multilayer ferrite MLF series



# MLF2012 type



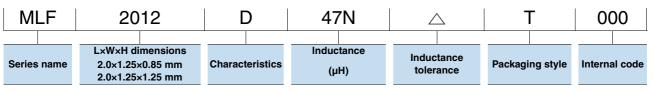
### FEATURES

- The lineup includes a wide inductance range.
- O Highly reliable monolithic structure with multilayer integration.
- Operating temperature range: -55 to +125°C

### APPLICATION

Smart phones, tablet terminals, tuners, LCD-TVs, PDP-TVs, audio equipment, computers, signal processing for modules etc.
 Application guides: <u>Smart phones/tablets</u>

### PART NUMBER CONSTRUCTION




### CHARACTERISTICS SPECIFICATION TABLE

L		Q		L, Q measu conditions	Ū	Self-reson frequency	ant	DC resist	ance	Rated current	Thickness	Part No.*
(µH)	Tolerance	min	typ.	Frequency (MHz)	Current (mA)	(MHz)min	(MHz)typ.	(Ω)max.	(Ω)typ.	(mA)max.	(mm)	
0.047	±20%	15	25	50	1.0	550	700	0.10	0.05	300	0.85	MLF2012D47NMT000
0.068	±20%	15	25	50	1.0	500	600	0.15	0.08	300	0.85	MLF2012D68NMT000
0.082	±20%	15	25	50	1.0	450	550	0.15	0.08	300	0.85	MLF2012D82NMT000
	±5%											MLF2012DR10JT000
0.10	±10%	20	30	25	1.0	400	500	0.15	0.10	300	0.85	MLF2012DR10KT000
	±20%											MLF2012DR10MT000
	±5%											MLF2012DR12JT000
0.12	±10%	20	30	25	1.0	360	450	0.20	0.12	300	0.85	MLF2012DR12KT000
	±20%											MLF2012DR12MT000
	±5%											MLF2012DR15JT000
0.15	±10%	20	30	25	1.0	320	410	0.20	0.13	300	0.85	MLF2012DR15KT000
	±20%											MLF2012DR15MT000
	±5%											MLF2012DR18JT000
0.18	±10%	20	30	25	1.0	280	370	0.25	0.15	300	0.85	MLF2012DR18KT000
	±20%											MLF2012DR18MT000
	±5%											MLF2012DR22JT000
0.22	±10%	20	30	25	1.0	250	330	0.30	0.16	250	0.85	MLF2012DR22KT000
	±20%											MLF2012DR22MT000
	±5%											MLF2012DR27JT000
0.27	±10%	20	30	25	1.0	220	300	0.35	0.18	250	0.85	MLF2012DR27KT000
	±20%											MLF2012DR27MT000

#### Measurement equipment

Measurement item	Product No.	Manufacturer		
L, Q	4294A+16034G	Keysight Technologies		
Self-resonant frequency	E4991A	Keysight Technologies		
DC resistance	Type-7561	Yokogawa		
* Equivalent management againment may be used				

\* Equivalent measurement equipment may be used.



A Please be sure to request delivery specifications that provide further details on the features and specifications of the products for proper and safe use. (1/9) Please note that the contents may change without any prior notice due to reasons such as upgrading.

### CHARACTERISTICS SPECIFICATION TABLE

L		Q		L, Q measu conditions	ring	Self-reson frequency	ant	DC resist	tance	Rated current	Thickness	Part No.*
				Frequency	Current							
(µH)	Tolerance	min.	typ.	(MHz)	(mA)	(MHz)min.	(MHz)typ.	( $\Omega$ )max.	( $\Omega$ )typ.	(mA)max.	(mm)	
	±5%											MLF2012DR33JT000
0.33	±10%	20	30	25	1.0	200	270	0.40	0.23	250	0.85	MLF2012DR33KT000
	±20%											MLF2012DR33MT000
0.39	±5% ±10%	25	35	25	1.0	180	250	0.45	0.25	200	0.85	MLF2012DR39JT000 MLF2012DR39KT000
0.39	±10% ±20%	20	35	20	1.0	100	200	0.45	0.25	200	0.85	MLF2012DR39MT000
	±5%											MLF2012DR47JT000
0.47	±10%	25	35	25	1.0	160	230	0.50	0.25	200	1.25	MLF2012DR47KT000
••••	±20%											MLF2012DR47MT000
	±5%											MLF2012DR56JT000
0.56	±10%	25	35	25	1.0	150	210	0.55	0.30	150	1.25	MLF2012DR56KT000
	±20%											MLF2012DR56MT000
	±5%											MLF2012DR68JT000
0.68	±10%	25	35	25	1.0	140	190	0.60	0.35	150	1.25	MLF2012DR68KT000
	±20%											MLF2012DR68MT000
	±5%											MLF2012DR82JT000
0.82	±10%	25	35	25	1.0	130	170	0.65	0.40	150	1.25	MLF2012DR82KT000
	±20%											MLF2012DR82MT000
1.0	±5%	45		10	1.0	100	100	0.00	0.45	00	0.05	MLF2012A1R0JT000
1.0	±10%	45	55	10	1.0	120	160	0.30	0.15	80	0.85	MLF2012A1R0KT000
	±20%											MLF2012A1R0MT000
1.2	±5% ±10%	45	55	10	1.0	110	150	0.35	0.15	80	0.85	MLF2012A1R2JT000 MLF2012A1R2KT000
1.2	±20%	45	55	10	1.0	110	150	0.00	0.15	00	0.05	MLF2012A1R2MT000
	±5%											MLF2012A1R5JT000
1.5	±10%	45	60	10	1.0	100	140	0.40	0.18	80	0.85	MLF2012A1R5KT000
	±20%											MLF2012A1R5MT000
	±5%											MLF2012A1R8JT000
1.8	±10%	45	60	10	1.0	90	130	0.45	0.20	80	0.85	MLF2012A1R8KT000
	±20%											MLF2012A1R8MT000
	±5%											MLF2012A2R2JT000
2.2	±10%	45	60	10	1.0	80	120	0.50	0.22	50	0.85	MLF2012A2R2KT000
	±20%											MLF2012A2R2MT000
o <b>7</b>	±5%	45		10		70	100		0.05		4.05	MLF2012A2R7JT000
2.7	±10%	45	70	10	1.0	70	100	0.55	0.25	50	1.25	MLF2012A2R7KT000
	±20%											MLF2012A2R7MT000
3.3	±5% ±10%	45	70	10	1.0	60	90	0.60	0.28	50	1.25	MLF2012A3R3JT000 MLF2012A3R3KT000
3.3	±10% ±20%	45	70	10	1.0	60	90	0.60	0.20	50	1.25	MLF2012A3R3MT000 MLF2012A3R3MT000
	±5%											MLF2012A3R9JT000
3.9	±10%	45	70	10	1.0	55	80	0.65	0.30	30	1.25	MLF2012A3R9KT000
0.0	±20%	10	10	10	1.0	00	00	0.00	0.00	00	1.20	MLF2012A3R9MT000
	±5%											MLF2012A4R7JT000
4.7	±10%	45	70	10	1.0	50	70	0.70	0.35	30	1.25	MLF2012A4R7KT000
	±20%											MLF2012A4R7MT000
	±5%											MLF2012E5R6JT000
5.6	±10%	50	75	4	0.1	45	65	0.60	0.30	15	1.25	MLF2012E5R6KT000
	±20%											MLF2012E5R6MT000
	±5%											MLF2012E6R8JT000
6.8	±10%	50	75	4	0.1	40	60	0.65	0.32	15	1.25	MLF2012E6R8KT000
	±20%											MLF2012E6R8MT000
	±5%					05		0.70	0.0-		4.05	MLF2012E8R2JT000
8.2	±10%	50	75	4	0.1	35	55	0.70	0.35	15	1.25	MLF2012E8R2KT000
	±20%											MLF2012E8R2MT000

#### Measurement equipment

Measurement item	Product No.	Manufacturer			
L, Q	4294A+16034G	Keysight Technologies			
Self-resonant frequency	E4991A	Keysight Technologies			
DC resistance	Type-7561	Yokogawa			

\* Equivalent measurement equipment may be used.

A Please be sure to request delivery specifications that provide further details on the features and specifications of the products for proper and safe use. Please note that the contents may change without any prior notice due to reasons such as upgrading. (2/9)

### CHARACTERISTICS SPECIFICATION TABLE

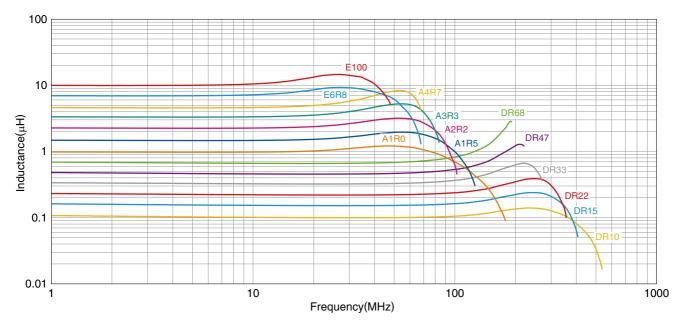
L		Q		L, Q measu conditions Frequency	ring Current	Self-resona frequency	ant	DC resist	ance	Rated current	Thickness	Part No.*
(µH)	Tolerance	min.	typ.	(MHz)	(mA)	(MHz)min.	(MHz)typ.	( $\Omega$ )max.	(Ω)typ.	(mA)max.	(mm)	
10	±5% ±10% ±20%	50	75	2	0.1	30	50	0.80	0.40	15	1.25	MLF2012E100JT000 MLF2012E100KT000 MLF2012E100MT000
12	±5% ±10% ±20%	50	75	2	0.1	25	45	0.90	0.50	15	1.25	MLF2012E120JT000 MLF2012E120KT000 MLF2012E120MT000
15	±10% ±20%	30	45	1	0.1	22	40	0.70	0.35	5	1.25	MLF2012C150KT000 MLF2012C150MT000
18	±10% ±20%	30	45	1	0.1	20	38	0.80	0.38	5	1.25	MLF2012C180KT000 MLF2012C180MT000
22	±10% ±20%	30	45	1	0.1	18	35	0.90	0.45	5	1.25	MLF2012C220KT000 MLF2012C220MT000
27	±10% ±20%	30	45	1	0.1	17	33	1.00	0.50	5	1.25	MLF2012C270KT000 MLF2012C270MT000
33	±10% ±20%	30	45	0.4	0.1	15	28	1.10	0.55	5	1.25	MLF2012C330KT000 MLF2012C330MT000
39	±10% ±20%	35	55	2	0.1	13	23	2.40	1.30	4	1.25	MLF2012K390KT000 MLF2012K390MT000
47	±10% ±20%	35	55	2	0.1	11	20	2.70	1.60	4	1.25	MLF2012K470KT000 MLF2012K470MT000
56	±10% ±20%	35	55	2	0.1	10	18	2.80	1.80	4	1.25	MLF2012K560KT000 MLF2012K560MT000
68	±10% ±20%	25	45	1	0.1	9	16	2.90	2.00	2	1.25	MLF2012C680KT000 MLF2012C680MT000
82	±10% ±20%	25	45	1	0.1	8	14	3.00	2.40	2	1.25	MLF2012C820KT000 MLF2012C820MT000
100	±10% ±20%	25	45	1	0.1	7	12	3.10	2.50	2	1.25	MLF2012C101KT000 MLF2012C101MT000

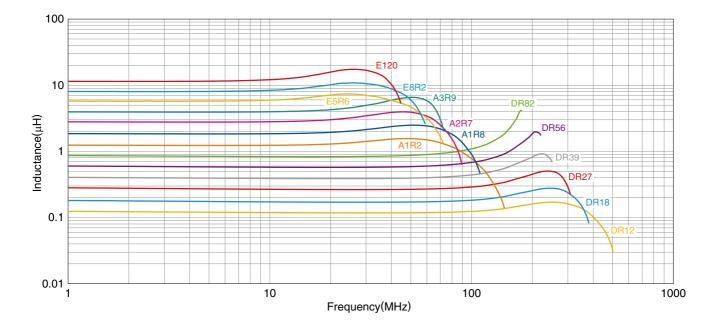
#### Measurement equipment

Measurement item	Product No.	Manufacturer
L, Q	4294A+16034G	Keysight Technologies
Self-resonant frequency	E4991A	Keysight Technologies
DC resistance	Type-7561	Yokogawa
DC resistance	Type-7561	Yokogawa

\* Equivalent measurement equipment may be used.

### L FREQUENCY CHARACTERISTICS





Measurement equipment

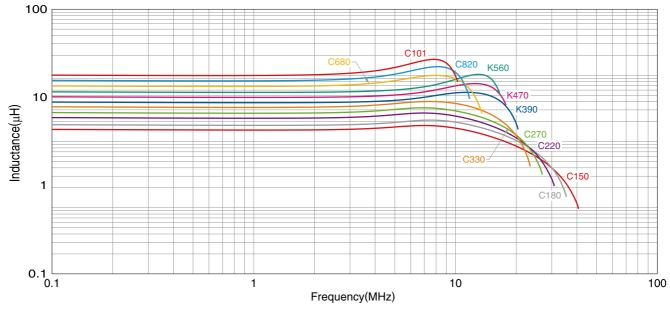
Product No.	Manufacturer
E4991A+16192A	Keysight Technologies

\* Equivalent measurement equipment may be used.

A Please be sure to request delivery specifications that provide further details on the features and specifications of the products for proper and safe use. (4/9) Please note that the contents may change without any prior notice due to reasons such as upgrading.

20190205

### L FREQUENCY CHARACTERISTICS



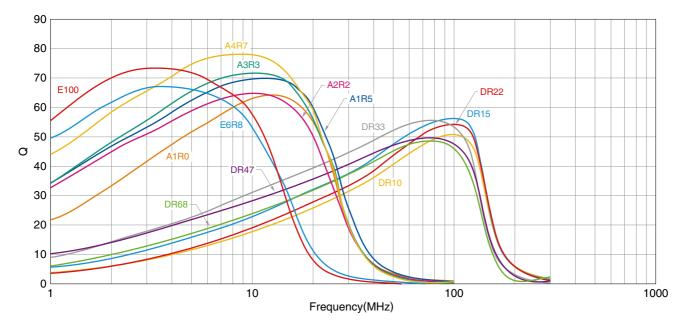
Measurement equipment

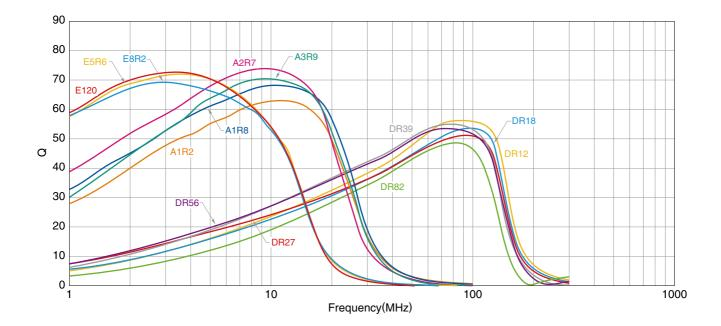
Product No.	Manufacturer			
4294A+16034G	Keysight Technologies			
* Equivalent massurement equipment may be used				

\* Equivalent measurement equipment may be used.

A Please be sure to request delivery specifications that provide further details on the features and specifications of the products for proper and safe use. (5/9) Please note that the contents may change without any prior notice due to reasons such as upgrading.

### Q FREQUENCY CHARACTERISTICS



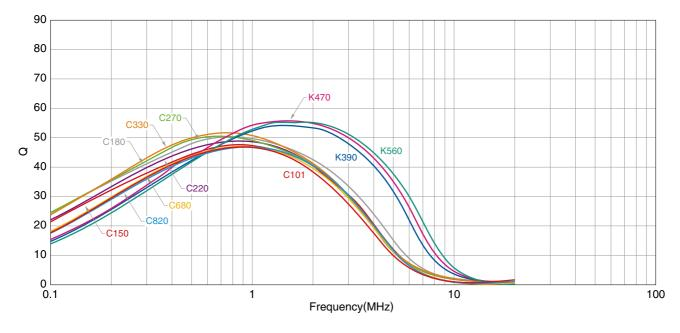


Measurement equipment	
Product No.	Manufacturer
E4991A+16192A	Keysight Technologies

\* Equivalent measurement equipment may be used.

A Please be sure to request delivery specifications that provide further details on the features and specifications of the products for proper and safe use. (6/9) Please note that the contents may change without any prior notice due to reasons such as upgrading.

### Q FREQUENCY CHARACTERISTICS



Measurement equipment

Product No.	Manufacturer		
4294A+16034G	Keysight Technologies		

\* Equivalent measurement equipment may be used.

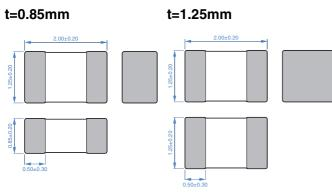
Please be sure to request delivery specifications that provide further details on the features and specifications of the products for proper and safe use.

 (7/9)

 Please note that the contents may change without any prior notice due to reasons such as upgrading.

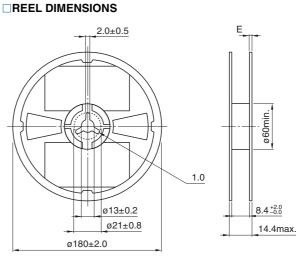
 20190205

### SHAPE & DIMENSIONS



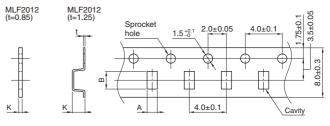
#### Dimensions in mm

### PACKAGING STYLE



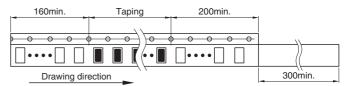
Dimensions in mm

#### **TAPE DIMENSIONS**



Dimensions in mm

Туре		A	В	К
MLF2012	t=0.85	1.5±0.2	2.3±0.2	1.1 max.
IVILF2012	t=1.25	1.5±0.2	2.3±0.2	1.5 max.



Dimensions in mm

#### **PACKAGE QUANTITY**

Package	t=0.85mm	4000 pcs/reel
quantity	t=1.25mm	2000 pcs/reel

### **TEMPERATURE RANGE, INDIVIDUAL WEIGHT**

Туре	Operating temperature range*	Storage temperature range**	Individual weight
t=0.85mm	–55 to +125 °C	–55 to +125 °C	10 mg
t=1.25mm	–55 to +125 °C	–55 to +125 °C	14 mg
* In case the product's inductance is 15uH or higher, both operating and			

ting a storage temperature ranges are -40 to  $+85^{\circ}$ C.

\*\* The storage temperature range is for after the assembly.

Preheating Soldering Peak 250 to 260°C 230°C Temperature 180°C 10s max.

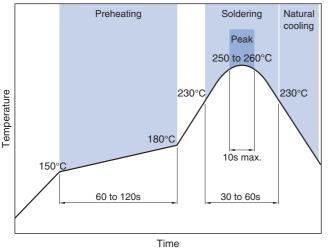
### RECOMMENDED REFLOW PROFILE

RECOMMENDED LAND PATTERN

0.8 1.0

0.8

Dimensions in mm



#### A Please be sure to request delivery specifications that provide further details on the features and specifications of the products for proper and safe use. Please note that the contents may change without any prior notice due to reasons such as upgrading. (8/9)

20190205

### **REMINDERS FOR USING THESE PRODUCTS**

Before using these products, be sure to request the delivery specifications.

### SAFETY REMINDERS

Please pay sufficient attention to the warnings for safe designing when using this products.

<ul> <li>The storage period is less than 12 months. Be sure to follow the storage conditions (temperature: 5 to 40°C, humidity: 10 to 75% RH o less).</li> <li>If the storage period elapses, the soldering of the terminal electrodes may deteriorate.</li> </ul>				
O Do not use or store in locations where there are conditions such as gas corrosion (salt, acid, alkali, etc.).				
Before soldering, be sure to preheat components. The preheating temperature should be set so that the temperature difference between the solder temperature and chip temperature does not exceed 150°C.				
<ul> <li>Soldering corrections after mounting should be within the range of the conditions determined in the specifications.</li> <li>If overheated, a short circuit, performance deterioration, or lifespan shortening may occur.</li> </ul>				
When embedding a printed circuit board where a chip is mounted to a set, be sure that residual stress is not given to the chip due to the overall distortion of the printed circuit board and partial distortion such as at screw tightening portions.				
Self heating (temperature increase) occurs when the power is turned ON, so the tolerance should be sufficient for the set thermal design.				
<ul> <li>Carefully lay out the coil for the circuit board design of the non-mag A malfunction may occur due to magnetic interference.</li> </ul>	netic shield type.			
○ Use a wrist band to discharge static electricity in your body through the grounding wire.				
O Do not expose the products to magnets or magnetic fields.				
$\bigcirc$ Do not use for a purpose outside of the contents regulated in the delivery specifications.				
<ul> <li>The products listed on this catalog are intended for use in general electronic equipment (AV equipment, telecommunications equipment, home appliances, amusement equipment, computer equipment, personal equipment, office equipment, measurement equipment, industrial robots) under a normal operation and use condition.</li> <li>The products are not designed or warranted to meet the requirements of the applications listed below, whose performance and/or quality require a more stringent level of safety or reliability, or whose failure, malfunction or trouble could cause serious damage to society, person or property.</li> <li>If you intend to use the products in the applications listed below or if you have special requirements exceeding the range or conditions</li> </ul>				
set forth in the each catalog, please contact us.				
<ol> <li>(1) Aerospace/aviation equipment</li> <li>(2) Transportation equipment (cars, electric trains, ships, etc.)</li> <li>(3) Medical equipment</li> <li>(4) Power-generation control equipment</li> <li>(5) Atomic energy-related equipment</li> <li>(6) Seabed equipment</li> <li>(7) Transportation control equipment</li> </ol>	<ul> <li>(8) Public information-processing equipment</li> <li>(9) Military equipment</li> <li>(10) Electric heating apparatus, burning equipment</li> <li>(11) Disaster prevention/crime prevention equipment</li> <li>(12) Safety equipment</li> <li>(13) Other applications that are not considered general-purpose applications</li> </ul>			
When designing your equipment even for general-purpose application tection circuit/device or providing backup circuits in your equipment.	s, you are kindly requested to take into consideration securing pro-			

A Please be sure to request delivery specifications that provide further details on the features and specifications of the products for proper and safe use. Please note that the contents may change without any prior notice due to reasons such as upgrading. (9/9)