

June 2015

Multilayer High Pass Filter

For 2400-2500MHz

DEA162400HT-8004B1

1.6x0.8mm [EIA 0603]*

* Dimensions Code JIS[EIA]



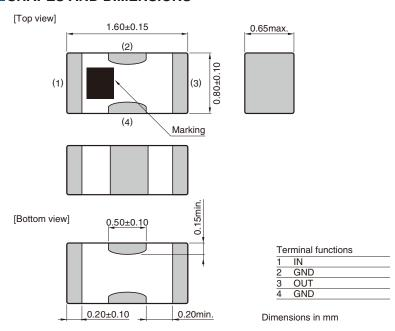
Multilayer High Pass Filter

For 2400-2500MHz

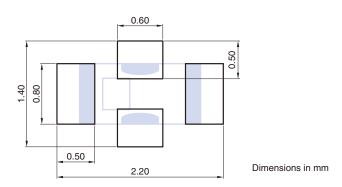
Conformity to RoHS Directive

DEA162400HT-8004B1

SHAPES AND DIMENSIONS



■ RECOMMENDED LAND PATTERN



OROHS Directive Compliant Product: See the following for more details related to RoHS Directive compliant products. http://product.tdk.com/en/environment/rohs/

[•] All specifications are subject to change without notice.

[•] Before using these products, be sure to request the delivery specifications.



DEA162400HT-8004B1

ELECTRICAL CHARACTERISTICS

| Item | Frequency Range (MHz) | Min. | Тур. | Max. |
|------------------------------|--------------------------|------|--------------|------|
| Insertion Loss (dB) | 2400 to 2500 | _ | _ | 1.4 |
| Return Loss (dB) | 2400 to 2500 | 10 | _ | _ |
| | 875 to 920 | 25 | _ | _ |
| Attenuation (dB) | 1705 to 1790 | 18 | _ | _ |
| | 1845 to 1915 | 18 | _ | _ |
| Characteristic Impedance (Ω) | | | 50 (Nominal) | |

[·] Ta: +25±5°C

■TEMPERATURE RANGE

| Operating temperature | Storage temperature | | |
|-----------------------|---------------------|--|--|
| (°C) | (°C) | | |
| -40 to +85 | -40 to +85 | | |

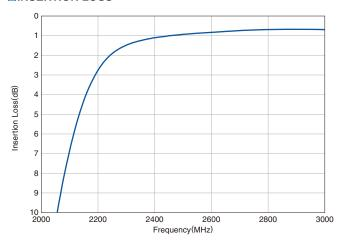
All specifications are subject to change without notice.Before using these products, be sure to request the delivery specifications.



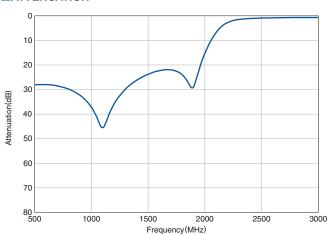
DEA162400HT-8004B1

■ FREQUENCY CHARACTERISTICS

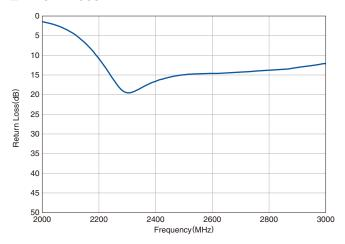
□INSERTION LOSS



ATTENUATION



□RETURN LOSS

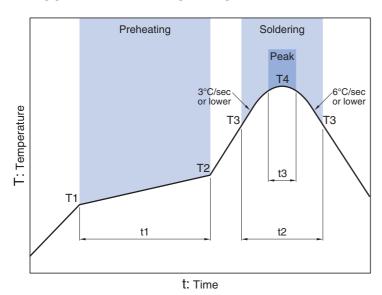


[•] All specifications are subject to change without notice.

[•] Before using these products, be sure to request the delivery specifications.



■ RECOMMENDED REFLOW PROFILE



| Preheating | | | Soldering Critical zone (T3 to T4) Peak | | | |
|------------|-------|--------------|---|--------------|--------------|------------|
| Temp. | | Time | Temp. | Time | Temp. | Time |
| T1 | T2 | t1 | T3 | t2 | T4 | t3* |
| 150°C | 200°C | 60 to 120sec | 217°C | 60 to 120sec | 240 to 260°C | 30sec max. |

^{*}t3: Time within 5°C of actual peak temperature

The maximum number of reflow is 3.

All specifications are subject to change without notice.Before using these products, be sure to request the delivery specifications.



REMINDERS FOR USING THESE PRODUCTS

Before using these products, be sure to request the delivery specifications.

SAFETY REMINDERS

Please pay sufficient attention to the warnings for safe designing when using these products.

⚠ REMINDERS

The products listed on this catalog are intended for use in general electronic equipment (AV equipment, telecommunications equipment, home appliances, amusement equipment, computer equipment, personal equipment, office equipment, measurement equipment, industrial robots) under a normal operation and use condition.

The products are not designed or warranted to meet the requirements of the applications listed below, whose performance and/or quality require a more stringent level of safety or reliability, or whose failure, malfunction or trouble could cause serious damage to society, person or property.

Please understand that we are not responsible for any damage or liability caused by use of the products in any of the applications below or for any other use exceeding the range or conditions set forth in this catalog.

- (1) Aerospace/Aviation equipment
- (2) Transportation equipment (cars, electric trains, ships, etc.)
- (3) Medical equipment
- (4) Power-generation control equipment
- (5) Atomic energy-related equipment
- (6) Seabed equipment
- (7) Transportation control equipment

- (8) Public information-processing equipment
- (9) Military equipment
- (10) Electric heating apparatus, burning equipment
- (11) Disaster prevention/crime prevention equipment
- (12) Safety equipment
- (13) Other applications that are not considered general-purpose applications

When using this product in general-purpose applications, you are kindly requested to take into consideration securing protection circuit/ equipment or providing backup circuits, etc., to ensure higher safety.

All specifications are subject to change without notice.

[•] Before using these products, be sure to request the delivery specifications.