SHANGHAI SINO-IC MICROELECTRONICS CO., LTD.

SESDFBP05CL Single Line ESD Protection Diode June 2006

Revision:B

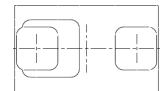
General Description

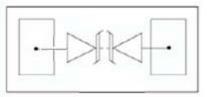
The SESDFBP05CL ESD protection diode is designed to replace multilayer varistors (MLVs) in portable applications such as cell phones, notebook computers, and PDA's. They feature large cross-sectional area junctions for conducting high transient currents, offer desirable electrical characteristics for board level protection, such as fast response time, lower operating voltage, lower clamping voltage and no device degradation when compared to MLVs.

Applications

- Cellular phones handsets and Accessories
- PDA's
- MP3 players
- Digital cameras
- Portable applications
- mobile telephone

Functional diagram





WBFBP-02L

Features

IEC61000-4-2

•

•

•

ullet

•

•

Equivalent to 0402 package

These are Pb-Free Devices

Complies with the following standards

8 kV(contact discharge)

MIL STD 883E - Method 3015-7 Class 3

25 kV HBM (Human Body Model)

Small package for use in portable electionics

120W peak pulse power

Standoff voltage : 5V

Low leakage current

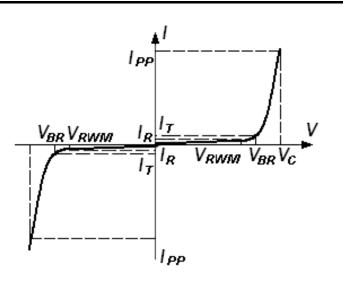
Level 4 15 kV (air discharge)

Maximum Ratings

IEC 61000-4-2 (ESD) Contact		
	8	kV
P _{PK} Peak Pulse Power	120	W
I _{PP} Peak Pulse Power	12	А
T _J ,T _{STG} Junction and Storage Temperature Range	-55 to 150	°C
T _L Lead Solder Temperature – Maximum (10 Second Dura	ation) 260	°C

Electrical Parameter

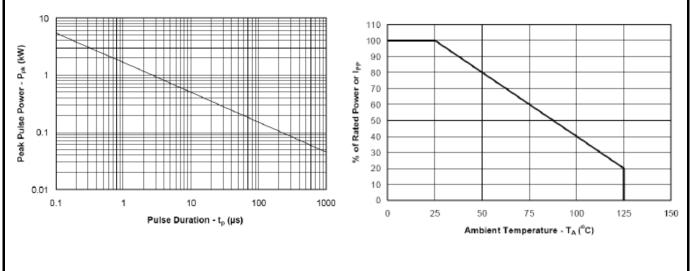
Symbol	Parameter
I _{PP}	Maximum Reverse Peak Pulse Current
Vc	Clamping Voltage @ IPP
V _{RWM}	Working Peak Reverse Voltage
I _R	Maximum Reverse Leakage Current @ V _{RWM}
Ι _Τ	Test Current
V _{BR}	Breakdown Voltage @ I_T



Electrical Characteristics (T_A=25°C unless otherwise noted, V_F=0.9V Max. @ I_F=10mA for all types)

Part Numbers	V _{BR}				V	I	C
	Min.	Тур.	Max.	٩T	V _{RWM}	IR	Typ. 2v bias
	V	V	V	mA	V	μA	pF
SESDFBP05CL	6.1	6.6	7.2	1	5.0	1	3

Typical Characteristics



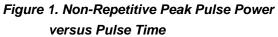
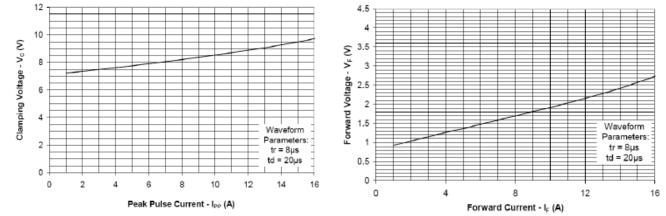
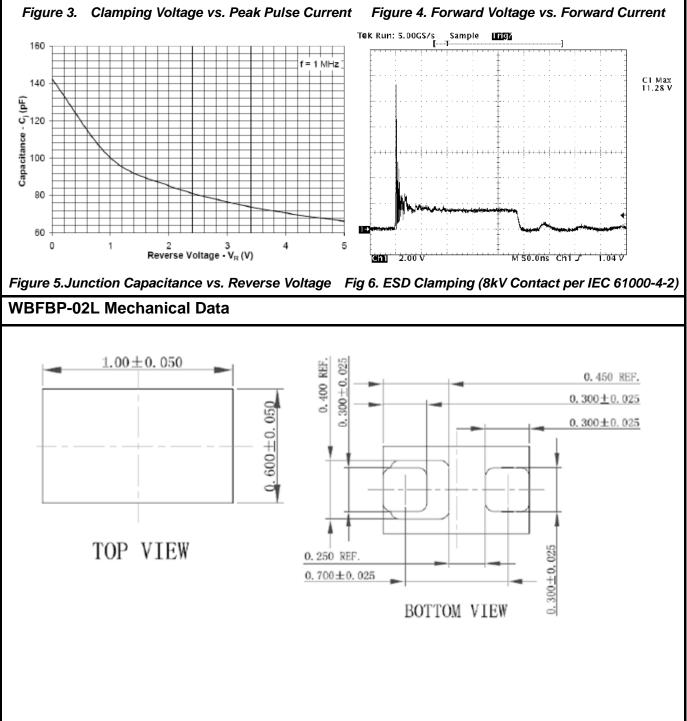


Fig 2. Power Derating Curve

SESDFBP05CL





SESDFBP05CL

