

SW423R

0.1 - 6GHz SPDT Switch

RFIC 2018.01 Update Rev1.7

DESCRIPTION

The SW423R is a broadband single-pole double-throw (SPDT) antenna switch fabricated with GaAs PHEMT process. Due to its excellent performance in insertion loss, isolation and linearity along with the ultra small form factor and low cost, the device is ideally suited for applications like IoT and embedded systems.

The SW423R is provided in a miniature 1mm x 1mm x 0.4mm, 6 pin DFN (Dual Flat No-lead) package.

DC blocking capacitors are necessary for all RF ports (typical is 47 pF for > 1GHz application). All unused ports are terminated in 50 Ω .

VC₂

Absolute Maximum Ratings

<u>Parameter</u>	<u>Rating</u>	<u>Unit</u>	
Control Voltage	+6	V	
RF Input Power >500MHz	+33	dBm	
Operating Ambient Temperature	-40 to +125	°C	
Storage Temperature	-65 to +150	°C	
Moisture Level	MSL1		
ESD Level	Class 1A HBM		

KEY FEATURES

Broadband frequency range: 0.1 to 6.0GHz

- Low insertion loss: 0.5dB typical @ 2.4-2.5GHz
- High isolation: 26dB typical @ 2.4-2.5GHz
 27dB typical @ 4.9-5.9GHz
- Excellent linearity performance: IP1dB = +30dBm (H/L=3/0V)
- Support 1.6V~ 5V control voltage
- Lead-Free and RoHS compliant
- Non-Reflective switch

Pin Detail

Pin Number	Name	Description
1	RF1	RF Port1
2	GND	GND
3	RF2	RF Port2
4	VC2	RF2 On/Off control voltage input of switch
5	RFC	RF Common Port
6	VC1	RF1 On/Off control voltage input of switch

Logic Control Table

VC1	VC2	RFC-RF1	RFC-RF2
High	Low	Off	On
Low	High	On	Off

High = +1.6V to +5V

Low = +0V to +0.2V

Important Note:

The information provided in this datasheet is deemed to be accurate and reliable only at present time. RFIC Technology Corp. reserves the right to make any changes to the specifications in this datasheet without prior notice.



Caution: ESD Sensitive

Appropriate precaution in handling, packaging And testing devices must be observed.

© 2006 RFIC Technology Corporation All rights reserved.

For more information, please contact us at:

Sales Dept.

Tel: +886-2-2698-1022

RFIC 2018.01 Update Rev1.7

Electrical Characteristics for +3V Control Voltages

Logic High = $1.6V\sim5V$; Logic Low = $0\sim0.2V$; TA = $25^{\circ}C$; unless otherwise noted.

	Specification					
Parameter	Min	Тур.	Max	Units	Notes	
Insertion Loss		0.4	0.5	dB	DC – 1.0GHz	
		0.6	0.7		1.0 – 3.0GHz	
		0.8	1.1		3.0 – 5.0GHz	
		0.5	0.6		2.4 – 2.5GHz	
		1.0	1.2		4.9 – 5.9GHz	
Isolation	25	27		dB	DC – 1.0GHz	
	24	27			1.0 – 3.0GHz	
	24	27			3.0 – 5.0GHz	
	24	26			2.4 – 2.5GHz	
	25	27			4.9 – 5.9GHz	
VSWR		1:2:1	1:5:1		DC – 6GHz	
IIP ₃		50		dBm	+15dBm per tone, △f=5MHz	
					V _{High} =3V, V _{Low} =0V	
IP _{1dB}		32		dBm	V _{High} =5V, V _{Low} =0V	
		30			V _{High} =3V, V _{Low} =0V	
Switching Speed						
T _{ON}		100		ns	50% control to 90% RF	
T _{OFF}		100		ns	50% control to 10% RF	
Control Current		5	10	uA		

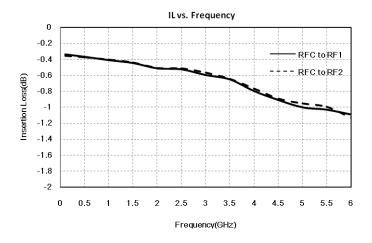
Note: All measurements made in a 50 ohm system. C_{BL}=47pF for > 1GHz application

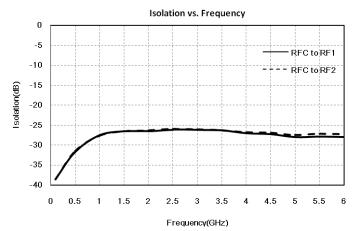
© 2006 RFIC Technology Corporation All rights reserved.

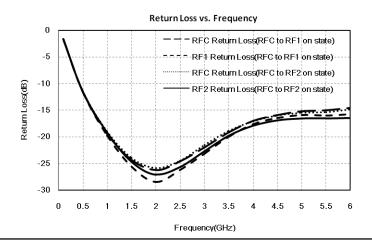
RFIC 2018.01 Update Rev1.7

Typical Characteristic Chart

(RFC to RF1, RF2 (0, 2.7 V), TOP = +25°C)







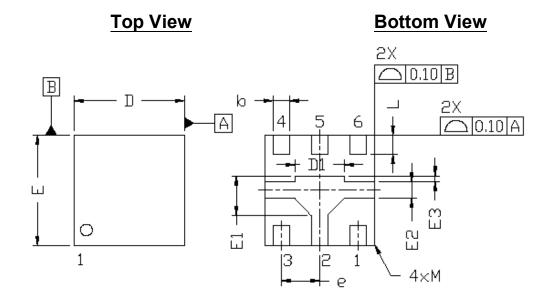
For more information, please contact us at:

Sales Dept.

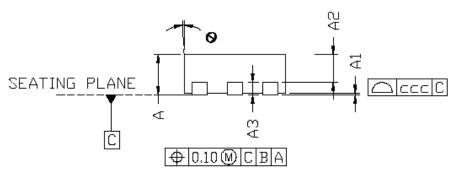
Tel: +886-2-2698-1022 e-mail: sales@rfintc.com

RFIC 2018.01 Update Rev1.7

Package Outline



Side View



Symbal	Dimensions in Millimeters			
Symbol	MIN	NDM	MAX	
Α	0.35		0.40	
A1	0.00		0.05	
A2	0.223		0.273	
EA		0,127REF		
ь	0.10	0.15	0.20	
D	0.95	1.00	1.03	
D1		0.45BSC		
E	0.95	1.00	1.03	
E1		0.36BSC		
E2	0.10	0.15	0.20	
E3		0.055BSC		
e		0.35BSC		
L	0.125	0.175	0.225	
Ð	-12		0	
ccc		0.05		
М			0.05	
Burr	0,00	0.03	0.06	

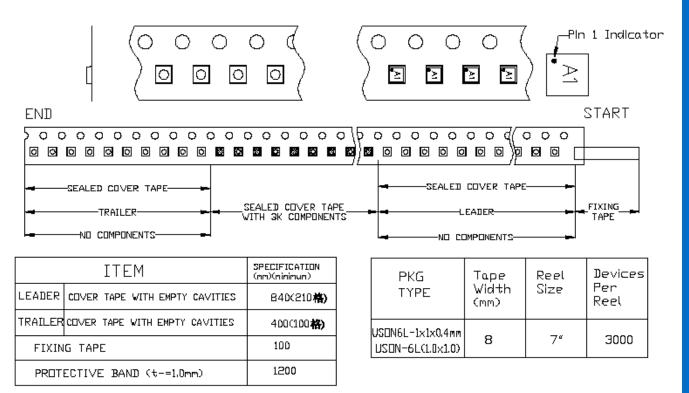
For more information, please contact us at:

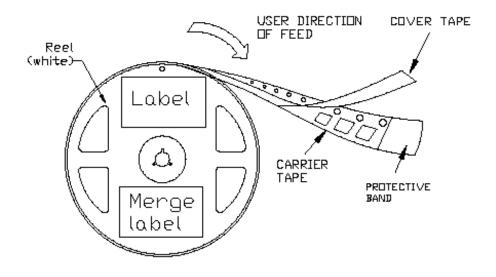
Sales Dept.

4 of 6

RFIC 2018.01 Update Rev1.7

Packing





© 2006 RFIC Technology Corporation All rights reserved.



SW423R

0.1 - 6GHz SPDT Switch

RFIC 2018.01 Update Rev1.7

CAUTION -Limitation of Applications-

The product is designed and manufactured for consumer application only and is not available for any application listed below which requires especially high reliability for the prevention of such defect as may directly cause damage to the third party's life, body or property.

- Aircraft equipment.
- Aerospace equipment.
- Undersea equipment.
- Medical equipment.
- Transportation equipment (vehicles, trains, ships, etc.).
- Traffic signal equipment.
- Disaster prevention / crime prevention equipment.
- Application of similar complexity and/ or reliability requirements to the applications listed in the above.

SW423R

© 2006 RFIC Technology Corporation All rights reserved.