SMT Current Sense Transformers

PA1005.XXXNL and PM2165.XXXNL













Height: 5.5mm Max

Prootprint: 8.4mm x 7.2mm Max

Current Rating: up to 20A

Frequency Range: 20kHz to 1MHz

Low Primary DCR version of P820X

Electrical Specifications @ 25°C — Operating Temperature -40°C to +130°C								
Part Number			Current Rating ²	Secondary Inductance	DCR (mΩ MAX)		Hipot	
Commerical	Automotive ⁷	Turns Ration	(A)	(mH MIN)	Primary (8-7)	Secondary (1-3)	(V _{RMS})	
PA1005.020NL	PM2165.020NL	1:20	20	0.08	0.75	550	1000	
PA1005.030NL	PM2165.030NL	1:30	20	0.18	0.75	870	1000	
PA1005.040NL	PM2165.040NL	1:40	20	0.32	0.75	1140	1000	
PA1005.050NL	PM2165.050NL	1:50	20	0.5	0.75	1500	1000	
PA1005.060NL	PM2165.060NL	1:60	20	0.72	0.75	2250	1000	
PA1005.070NL	PM2165.070NL	1:70	20	0.98	0.75	4750	1000	
PA1005.100NL	PM2165.100NL	1:100	20	2.00	0.75	5500	1000	
PA1005.125NL	PM2165.125NL	1:125	20	3.00	0.75	6500	500	

Notes:

- 1. The temperature of component (ambient temperature plus temper-ature rise) must be within the specified operating temperature range.
- 2. The maximum current rating is based upon temperature rise of the component and represents the DC current which will cause a typical temperature rise of 40°C with no airflow.
- To calculate value of terminating resistor (Rt) use the following formula: Rt (W) = Vref * N /(lpeak_primary)
- 4. The peak flux density of the device must remain below 2000 Gauss. To calculate the peak flux density for uni-polar current use following formula: Bpk = 37.59 * Vref * (Duty_Cycle_Max) * 10⁵ / (N * Freq_kHz)
 - * for bi-polar current applications divide Bpk (as calculated above) by 2.
- Optional Tape & Reel packaging can be ordered by adding a "T" suffix to the part number (i.e. PA1005.020NL becomes PA1005.020NLT). Pulse complies to industry standard tape and reel specification EIA481.
- 6. The "NL" suffix indicates an RoHS-compliant part number. Non-NL suffixed parts are not necessarily RoHS compliant, but are electrically and mechanically equivalent to NL versions. If a part number does not have the "NL" suffix, but an RoHS compliant version is required, please contact Pulse for availability.

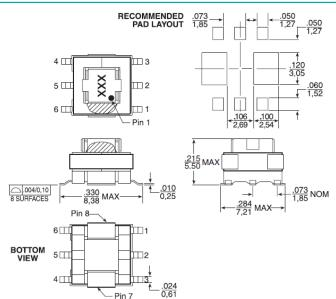
 The PM2165.XXXNL part numbers are AEC-Q200 and IATF16949 certified. The mechanical dimensions are 100% tested in production but do not necessarily meet aproduct capability index (Cpk) >1.33 and therefore may not strictly conform to PPAP.

SMT Current Sense Transformers

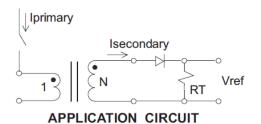
PA1005.XXXNL and PM2165.XXXNL



Mechanical Schematic

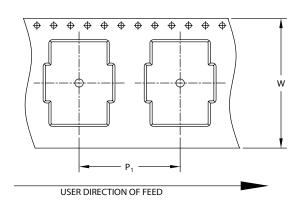


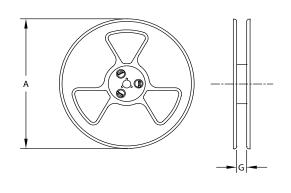




Weight	0.34grams	Dimensions: Inches mm
Tape & Reel	900/reel	Unless otherwise specified, all tolerances are: $\pm \frac{010}{0.25}$
Trav	120/trav	all tolerances are: ± 0,25

TAPE & REEL INFO





SURFACE MOUNTING TYPE, REEL/TAPE LIST							
DADTAIIIMDED	REEL SIZE (mm)		TAPE SIZE (mm)			QTY	
PART NUMBER	Α	G	P ₁	W	$K_{_{0}}$	PCS/REEL	
PA1005.XXXNLT/PM2165.XXXNLT	Ø330	16.4	12	16	5.65	900	

For More Information

	Pulse Worldwide Headquarters 15255 Innovation Drive Ste 100 San Diego, CA 92128 U.S.A.	Pulse Europe Pulse Electronics GmbH Am Rottland 12 58540 Meinerzhagen Germany	Pulse China Headquarters Pulse Electronics (ShenZhen) CO., LTD D708, Shenzhen Academy of Aerospace Technology, The 10th Keji South Road, Nanshan District, Shenzhen, P.R. China 518057	Pulse North China Room 2704/2705 Super Ocean Finance Ctr. 2067 Yan An Road West Shanghai 200336 China	Pulse South Asia 3 Fraser Street 0428 DUO Tower Singapore 189352	Pulse North Asia 1F., No.111 Xiyuan Road Zhongli District Taoyuan City 32057 Taiwan (R.O.C)		
	Tel: 858 674 8100 Fax: 858 674 8262	Tel: 49 2354 777 100 Fax: 49 2354 777 168	Tel: 86 755 33966678 Fax: 86 755 33966700	Tel: 86 21 62787060 Fax: 86 2162786973	Tel: 65 6287 8998 Fax: 65 6280 0080	Tel: 886 3 4356768 Fax: 886 3 4356820		

Performance warranty of products offered on this data sheet is limited to the parameters specified. Data is subject to change without notice. Other brand and product names mentioned herein may be trademarks or registered trademarks of their respective owners. © Copyright, 2019. Pulse Electronics, Inc. All rights reserved.