



SCHOTTKY BARRIER RECTIFIER

VOLTAGE 20-60 Volt CURRENT 5 Ampere

FEATURES

- Plastic package has Underwriters Laboratory Flammability Classification 94V-O
- · For surface mounted applications in order to optimize board space
- · Low power loss, high efficiency
- · High surge capacity
- · Ultra thin profile package for space constrained utilization
- · Package suitable for automated handling
- Lead free in compliance with EU RoHS2.0 (2011/65/EU & 2015/865/EU directive)
- Green molding compound as per IEC61249 Std. . (Halogen Free)

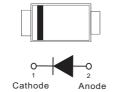
MECHANICAL DATA

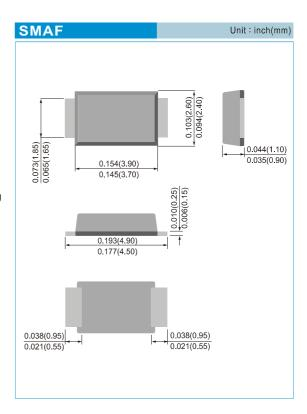
Case: SMAF, Plastic

Terminals: Solderable per MIL-STD-750, Method 2026

Polarity: Color band denotes cathode end Standard packaging: 12mm tape (EIA-481) Weight: 0.0012 ounces, 0.0328 grams

Marking: Part number





MAXIMUM RATINGS AND ELECTRICAL CHARACTERISTICS (Ta=25°C unless otherwise noted)

		I	I	I		1		
PARAMETER	SYMBOL	SX52F	SX53F	SX54F	SX54AF	SX56F	UNITS	
Recurrent Peak Reverse Voltage		V _{RRM}	20	30	40	45	60	V
RMS Voltage	V _{RMS}	14	21	28	31	42	٧	
DC Blocking Voltage			20	30	40	45	60	V
Average Forward Current		I _{F(AV)}	5					А
Peak Forward Surge Current: 8.3ms single half sinewave superimposed on rated load		I _{FSM}	100					А
Forward Voltage at 5A	V _F	0.54				0.66	٧	
DC Reverse Current at Rated DC Blocking Voltage	T _J =25°C	I _R	100		150	100	μΑ	
DC Reverse Current at Rated DC Blocking Voltage	T _J =100°C	I _R	30			20	mA	
Typical Junction Capacitance	VR=10V,1MHz	CJ	159			125	pF	
Typical Thermal Resistance	(Note 1) (Note 2)	R _{⊕JA} R _{⊕JL}	150 15				°C/W	
Operating Junction Temperature and Storage Temperature Range		T_J, T_{STG}	-55 to +150					°C

NOTES:1.Mounted on a FR4 PCB, single-sided copper, mini pad.

2. Mounted on a FR4 PCB, single-sided copper, with 100cm $\,^{\,2}$ copper pad area

March 29,2017-REV.06 PAGE . 1





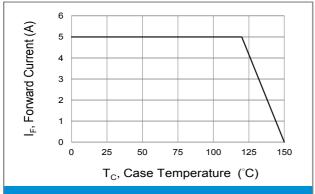


Fig.1 Forward Current Derating Curve

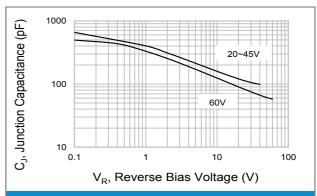


Fig.2 Typical Junction Capacitance

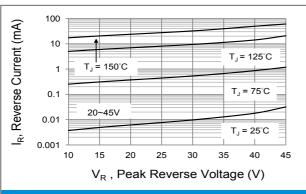


Fig.3 Typical Reverse Characteristics

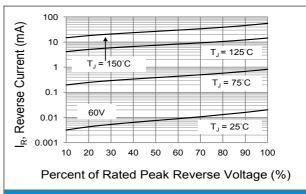


Fig.4 Typical Reverse Characteristics

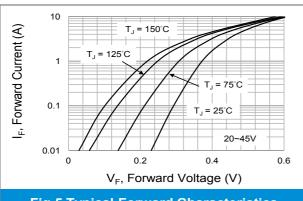


Fig.5 Typical Forward Characteristics

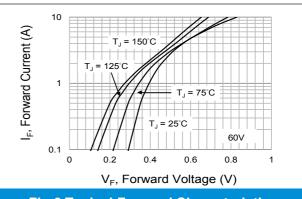
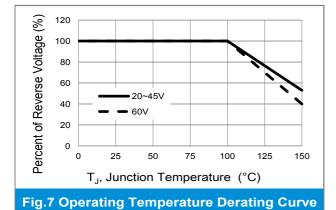


Fig.6 Typical Forward Characteristics

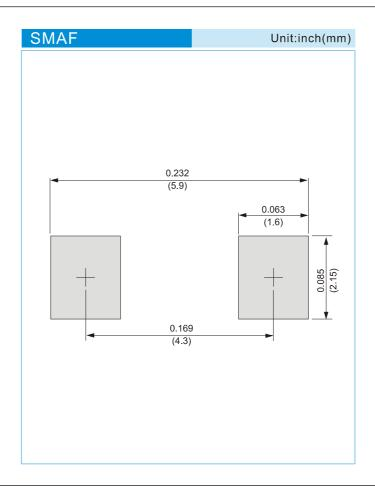


March 29,2017-REV.06 PAGE . 2





MOUNTING PAD LAYOUT



ORDER INFORMATION

· Packing information

T/R - 10K per 13" plastic Reel

T/R - 3K per 7" plastic Reel

March 29,2017-REV.06 PAGE . 3





Part No_packing code_Version

SX52F_R1_00001 SX52F_R2_00001

For example:



Packing Code XX					Version Code XXXXX				
Packing type	1 st Code	Packing size code	2 nd Code	HF or RoHS	1 st Code	e 2 nd ~5 th Code			
Tape and Ammunition Box (T/B)	Α	N/A	0	HF	0	serial number			
Tape and Reel (T/R)	R	7"	1	RoHS	1	serial number			
Bulk Packing (B/P)	В	13"	2						
Tube Packing (T/P)	Т	26mm	X						
Tape and Reel (Right Oriented) (TRR)	S	52mm	Y						
Tape and Reel (Left Oriented) (TRL)	L	PANASERT T/B CATHODE UP (PBCU)	U						
FORMING	F	PANASERT T/B CATHODE DOWN (PBCD)	D						

Tæ&@ÍGJÊÐEFÏ EÜÖXÈÐ





Disclaimer

- Reproducing and modifying information of the document is prohibited without permission from Panjit International Inc..
- Panjit International Inc. reserves the rights to make changes of the content herein the document anytime without notification. Please refer to our website for the latest document.
- Panjit International Inc. disclaims any and all liability arising out of the application or use of any product including damages incidentally and consequentially occurred.
- Panjit International Inc. does not assume any and all implied warranties, including warranties
 of fitness for particular purpose, non-infringement and merchantability.
- Applications shown on the herein document are examples of standard use and operation.
 Customers are responsible in comprehending the suitable use in particular applications.
 Panjit International Inc. makes no representation or warranty that such applications will be suitable for the specified use without further testing or modification.
- The products shown herein are not designed and authorized for equipments requiring high level of reliability or relating to human life and for any applications concerning life-saving or life-sustaining, such as medical instruments, transportation equipment, aerospace machinery et cetera. Customers using or selling these products for use in such applications do so at their own risk and agree to fully indemnify Panjit International Inc. for any damages resulting from such improper use or sale.
- Since Panjit uses lot number as the tracking base, please provide the lot number for tracking when complaining.

T ## & @ KGJ EDEFT EU ÒX ÈET PAGE . 5