

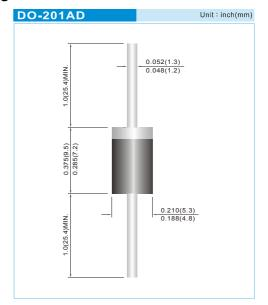


#### **GLASS PASSIVATED SUPERFAST RECOVERY RECTIFIERS**

VOLTAGE 50 to 800 Volt CURRENT 3 Ampere

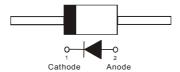
#### **FEATURES**

- · Superfast recovery times-epitaxial construction.
- · Low forward voltage, high current capability.
- · Hermetically sealed.
- Low leakage.
- · High surge capability.
- Plastic package has Underwriters Laboratories Flammability Classification 94V-O utilizing Flame Retardant Epoxy Molding Compound.
- Lead free in compliance with EU RoHS 2.0



#### **MECHANICAL DATA**

- · Case: Molded plastic, DO-201AD
- Terminals: Axial leads, solderable to MIL-STD-750, Method 2026
- Polarity: Color band denotes cathode end
- Weight: 0.04 ounce, 1.122 gram



### **MAXIMUM RATINGS AND ELECTRICAL CHARACTERISTICS**

Ratings at 25°C ambient temperature unless otherwise specified.

Resistive or inductive load, 60Hz.

PARAMETER	SYMBOL	ER300	ER301	ER301A	ER302	ER303	ER304	ER306	ER306A	ER308	UNITS
Maximum Recurrent Peak Reverse Voltage		50	100	150	200	300	400	600	700	800	V
Maximum RMS Voltage	V <sub>RMS</sub>	35	70	105	140	210	280	420	490	560	V
Maximum DC Blocking Voltage	V <sub>DC</sub>	50	100	150	200	300	400	600	700	800	V
Maximum Average Forward Current 0.375"(9.5mm) lead length at T <sub>A</sub> =55°C	I <sub>F(AV)</sub>	3							А		
Peak Forward Surge Current : 8.3ms single half sine- wave superimposed on rated load	I <sub>FSM</sub>	125							А		
Maximum Forward Voltage at 3A DC	V <sub>F</sub>	0.95			1.	25	1.7	2	2.5	V	
Maximum DC Reverse Current at Rated DC $T_J$ =25°C Blocking Voltage $T_J$ =125°C	I <sub>R</sub>	1 300						μА			
Maximum Reverse Recovery Time (Note 1)	t <sub>rr</sub>	35							ns		
Typical Junction Capacitance (Note 2)	CJ	35							pF		
Typical Junction Resistance (Note 3)	$R_{_{\theta JA}}$	20						°C / W			
Operating and Storage Temperature Range	T <sub>J</sub> ,T <sub>STG</sub>	-55 to +150							°C		

NOTES:1. Reverse Recovery Test Conditions:  $I_F$ =0.5A,  $I_R$ =-1A,  $I_{rr}$ =-0.25A

- 2. Measured at 1 MHz and applied reverse voltage of 4 VDC
- 3. Thermal resistance from junction to ambient and from junction to lead length 0.375"(9.5mm) P.C.B. mounted





### RATING AND CHARACTERISTIC CURVES

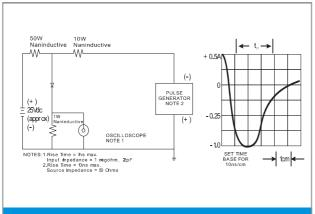


FIG.1 REVERSE RECOVERY TIME CHARACTERISTIC AND TEST CIRCUIT DIAGRAM

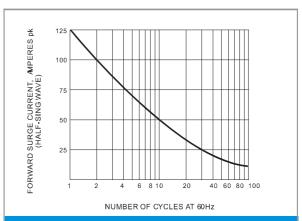


FIG.2 MAXIMUM NON-REPEITIVE SURGE CURRENT

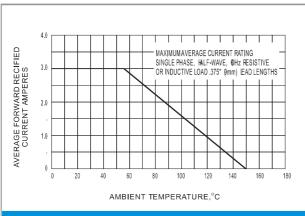
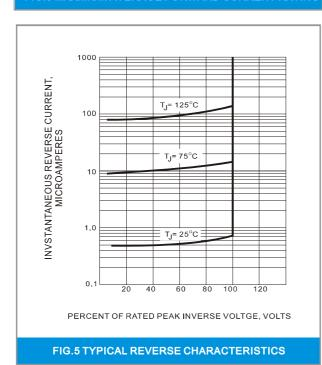
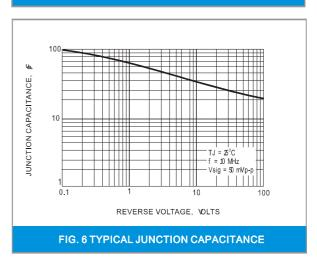


FIG.3 MAXIMUM AVERAGE FORWARD CURRENT RATING



### FIG.4 TYPICAL FORWARD VOLTAGE







## Part No\_packing code\_Version

ER300\_AY\_00001

ER300\_AY\_10001

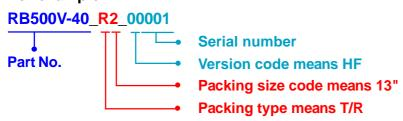
ER300\_B0\_00001

ER300\_B0\_10001

ER300\_R2\_00001

ER300\_R2\_10001

## For example:



Packing Code XX					Version Code XXXXX				
Packing type	1 <sup>st</sup> Code	Packing size code	2 <sup>nd</sup> Code	HF or RoHS	1 <sup>st</sup> Code	2 <sup>nd</sup> ~5 <sup>th</sup> Code			
Tape and Ammunition Box (T/B)	Α	N/A	0	HF	0	serial number			
Tape and Reel (T/R)	R	7"	1	RoHS	1	serial number			
Bulk Packing (B/P)	В	13"	2						
Tube Packing (T/P)	Т	26mm	X						
Tape and Reel (Right Oriented) (TRR)	S	52mm	Y						
Tape and Reel (Left Oriented) (TRL)	L	PANASERT T/B CATHODE UP (PBCU)	U						
FORMING	F	PANASERT T/B CATHODE DOWN (PBCD)	D						





## **Disclaimer**

- Reproducing and modifying information of the document is prohibited without permission from Panjit International Inc..
- Panjit International Inc. reserves the rights to make changes of the content herein the document anytime without notification. Please refer to our website for the latest document.
- Panjit International Inc. disclaims any and all liability arising out of the application or use of any product including damages incidentally and consequentially occurred.
- Panjit International Inc. does not assume any and all implied warranties, including warranties
  of fitness for particular purpose, non-infringement and merchantability.
- Applications shown on the herein document are examples of standard use and operation.
   Customers are responsible in comprehending the suitable use in particular applications.
   Panjit International Inc. makes no representation or warranty that such applications will be suitable for the specified use without further testing or modification.
- The products shown herein are not designed and authorized for equipments requiring high level of reliability or relating to human life and for any applications concerning life-saving or life-sustaining, such as medical instruments, transportation equipment, aerospace machinery et cetera. Customers using or selling these products for use in such applications do so at their own risk and agree to fully indemnify Panjit International Inc. for any damages resulting from such improper use or sale.
- Since Panjit uses lot number as the tracking base, please provide the lot number for tracking when complaining.