

產品承認書

SPECIFICATION FOR APPROVAL

客戶代碼(Customer Code): 9531
客戶名稱(Customer): 東裕電子(香港)有限公司
規格(Specification): SMD B
料號(Part Number): S20B000973
品名(Part Name): PD15-22C/TR8(OP)
規格書文件號(Datasheet No): <u>DPD-0000011</u>
客戶規格書核准版次(Approval Version):Rev 3
送承認數量(Quantity): 50PCS
承認書核准日期(Admit Data): 20161117

Everlight			Customer		
DGND.	CHKD	APPD.	DGND.	CHKP	APPD.
RD	RD 主管	品保	S C C C C C C C C C C C C C C C C C C C	AND SERVICE SERVICES	
Date:	Date:	Date:	Date:	**************************************	Date:

請貴公司於完成此份產品規格書及樣品的承認後,簽回此封面給本公司作為依據,以符合 ISO9001 的規定。 Please sign back this cover page after your approval on the specification and samples for our completion of ISO 9001 procedures.




DATASHEET

Technical Data Sheet Silicon PIN Photodiode PD15-22C/TR8

Features

- Fast response time
- High photo sensitivity
- Small junction capacitance
- Pb free
- The product itself will remain within RoHS compliant version.
- Compliance with EU REACH.
- Compliance Halogen Free .(Br <900 ppm ,Cl <900 ppm , Br+Cl < 1500 ppm)



Description

• PD15-22C/TR8 is a high speed and high sensitive. PIN photodiode in miniature flat top view lens SMD package and it is molded in a black plastic. The device is Spectrally matched to visible and infrared emitting diode.

Applications

- High speed photo detector
- Copier
- Game machine

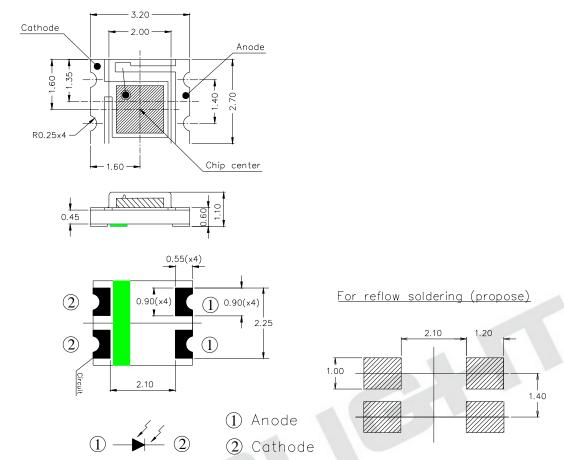
Device Selection Guide

Device No.	Chip Material	Lens Color
PD15-22C/TR8	Silicon	Water clear

R 1

www.everlight.com

Package Dimensions



Absolute Maximum Ratings (Ta=25

Parameter	Symbol	Rating	Unit
Reverse Voltage	V_R	32	V
Operating Temperature	Topr	-40 ~ +85	
Storage Temperature	Tstg	-40 ~ +100	
Soldering Temperature *1	Tsol	260	
Power Dissipation at(or below)	Pc	150	mW

Notes: *1:Soldering time 5 seconds.

Expired Period: Forever

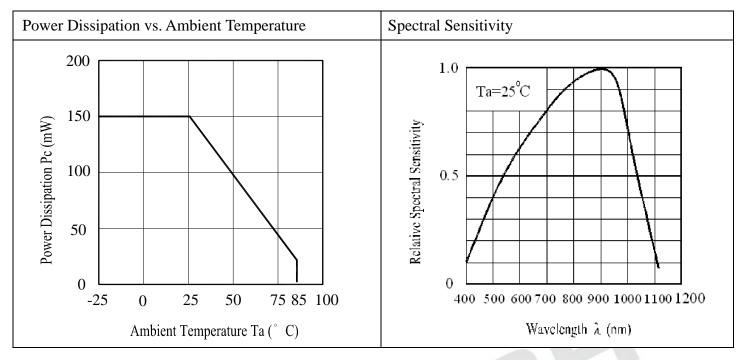


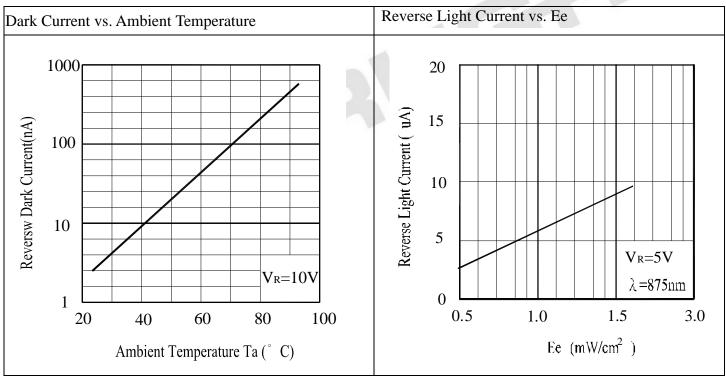
Electro-Optical Characteristics (Ta=25)

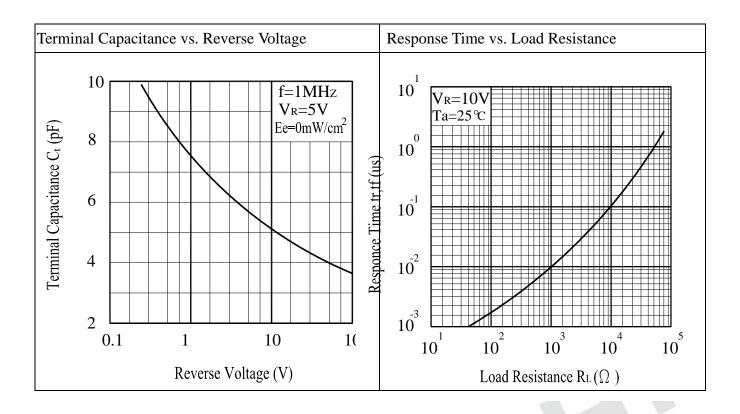
Parameter	Symbol	Min.	Тур.	Max.	Unit	Condition
Rang Of Spectral Bandwidth		400		1100	nm	10% of P
Wavelength Of Peak Sensitivity	P		940		nm	
Open-Circuit Voltage	V _{OC}		0.41		V	Ee=5mW /cm ² _P =940nm
Short-Circuit Current	I_{SC}	4.0	6.5		μA	$Ee=1mW/cm^2$ $P=875nm$
Reverse Light Current	I_{L}	4.2	6.5		μA	$Ee=1 \text{mW/cm}^2$ $P=875 \text{nm}$ $V_R=5 \text{V}$
Dark Reverse Current	I_D			10	nA	Ee=0mW/cm ² V _R =10V
Reverse Breakdown Voltage	B_{VR}	32	170		V	$Ee=0mW/cm^2$ $I_R=100 \mu A$
Rise Time	$t_{\rm r}$		10		nS	V _R =5V
Fall Time	t_{f}		10		113	$R_{L}=1000$



Typical Electrical/Optical/Characteristics Curves







Expired Period: Forever



Precautions For Use

1. Over-current-proof

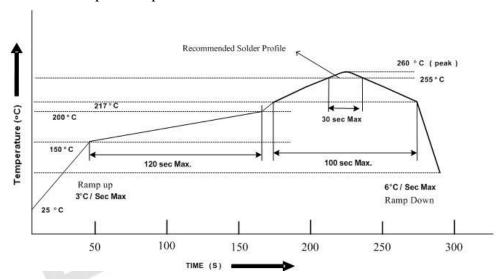
Customer must apply resistors for protection, otherwise slight voltage shift will cause big current change (Burn out will happen).

2. Storage

- 2.1 Do not open moisture proof bag before the products are ready to use.
- 2.2 Shelf life in sealed bag from the bag seal date: 12 months at < 40°C and < 90% RH.
- 2.3 After opening the package, the LEDs must be kept at $\leq 30^{\circ}$ C and $\leq 60\%$ RH, and used within a year.
- 2.4 If the moisture absorbent material (silica gel) has faded away or the LEDs have exceeded the storage time. Baking treatment is required, refer to IPC/JEDEC J-STD-033 for bake procedure or recommend the conditions: 60±5°C for Min 24 hours.

3. Soldering Condition

3.1 Pb-free solder temperature profile



- 3.2 Reflow soldering should not be done more than two times.
- 3.3 When soldering, do not put stress on the LEDs during heating.
- 3.4 After soldering, do not warp the circuit board.

6

Expired Period: Forever

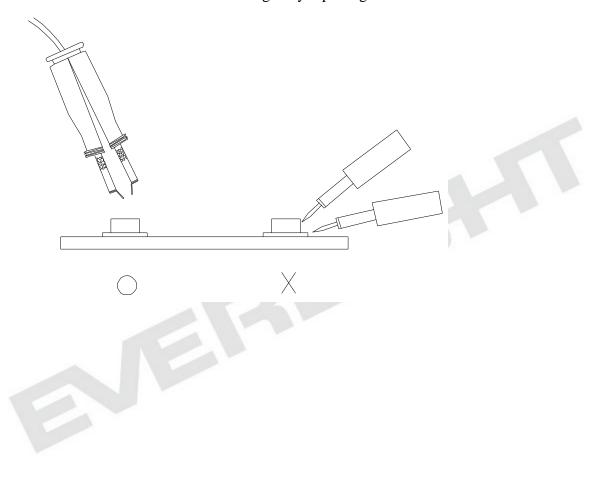


4. Soldering Iron

Each terminal is to go to the tip of soldering iron temperature less than 350 for 3 seconds within once in less than the soldering iron capacity 25W. Leave two seconds and more intervals, and do soldering of each terminal. Be careful because the damage of the product is often started at the time of the hand solder.

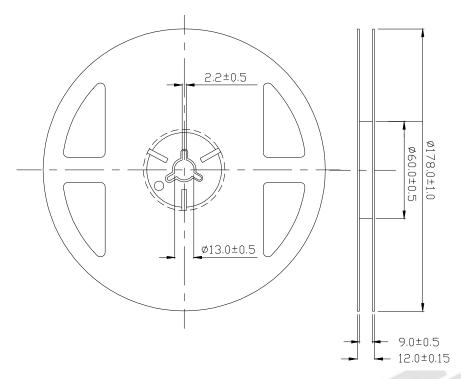
5. Repairing

Repair should not be done after the LEDs have been soldered. When repairing is unavoidable, a double-head soldering iron should be used (as below figure). It should be confirmed beforehand whether the characteristics of the LEDs will or will not be damaged by repairing.



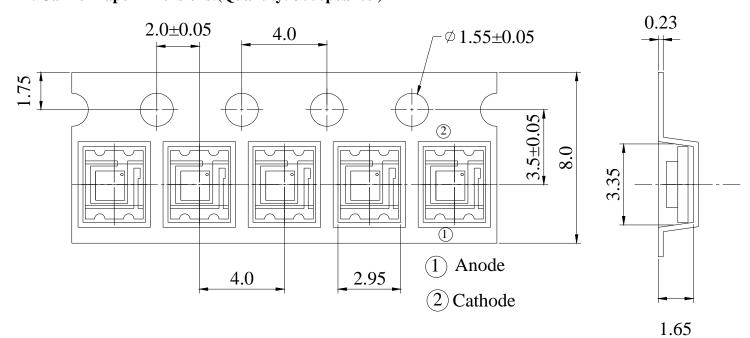


Package Dimensions



Note: The tolerances unless mentioned is ± 0.1 mm, Unit = mm

2. Carrier Tape Dimensions:(Quantity: 3000pcs/reel)



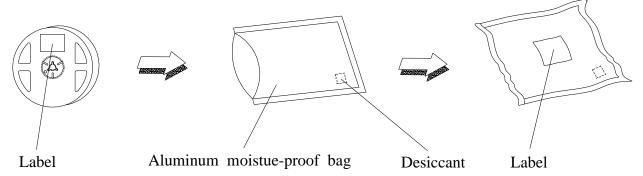
Note: The tolerances unless mentioned is ± 0.1 mm, Unit = mm

LifecyclePhase:


Approved



Packing Procedure



Label Form Specification



CPN: Customer's Production Number

P/N : Production Number QTY: Packing Quantity

CAT: Ranks

HUE: Peak Wavelength

REF: Reference

LOT No: Lot Number

MADE IN TAIWAN: Production Place

Expired Period: Forever

Notes

- 1. Above specification may be changed without notice. EVERLIGHT will reserve authority on material change for above specification.
- 2. When using this product, please observe the absolute maximum ratings and the instructions for using outlined in these specification sheets. EVERLIGHT assumes no responsibility for any damage resulting from use of the product which does not comply with the absolute maximum ratings and the instructions included in these specification sheets.
- 3. These specification sheets include materials protected under copyright of EVERLIGHT corporation. Please don't reproduce or cause anyone to reproduce them without EVERLIGHT's consent.