# EVERLIGHT EVERLIGHT ELECTRONICS CO.,LTD.

# **Technical Data Sheet**

# 0.8mm Height Flat Top LEDs

### 19-21SYGD/S530-E2/TR8

#### **Features**

- Package in 8mm tape on 7" diameter reel.
- Compatible with automatic placement equipment.
- Compatible with infrared and vapor phase reflow solder process.
- Mono-color type.
- Pb free
- The product itself will remain within RoHS compliant version.

### **Descriptions**

- The 19-21 SMD Taping is much smaller than lead frame type components, thus enable smaller board size, higher packing density, reduced storage space and finally smaller equipment to be obtained.
- Besides, lightweight makes them ideal for miniature applications. etc.

### **Applications**

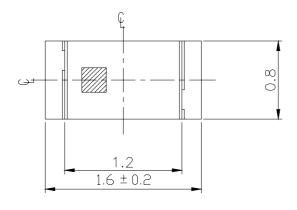
- Automotive: backlighting in dashboard and switch.
- Telecommunication: indicator and backlighting in telephone and fax.
- Flat backlight for LCD, switch and symbol.
- General use.

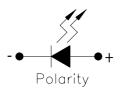
### **Device Selection Guide**

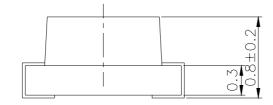
Chip		, C.	
Material	<b>Emitted Color</b>	Lens Color	
AlGaInP	Super Yellow Green	Diffused	



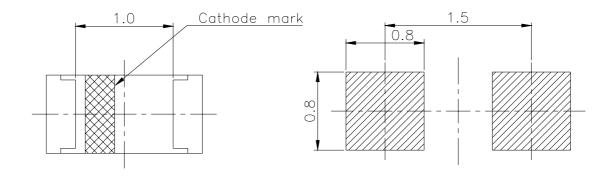
# **Package Outline Dimensions**







For reflow soldering (Propose)



**Note:** Tolerances Unless Dimension  $\pm 0.1$ mm, Unit = mm

Everlight Electronics Co., Ltd. Device No:SZDSE-191-002

http://www.everlight.com

Prepared date: 07-27-2005

Rev. 2

Page: 2 of 9

# Absolute Maximum Ratings (Ta=25 $^{\circ}$ C)

			i
Parameter	Symbol	Rating	Unit
Reverse Voltage	$V_R$	5	V
Forward Current	${ m I}_{ m F}$	25	mA
Operating Temperature	Topr	-40 ~ +85	$^{\circ}$
Storage Temperature	Tstg	-40~ +100	$^{\circ}\! \mathbb{C}$
Soldering Temperature	Tsol	260 (for 5 second)	$^{\circ}$ C
Electrostatic Discharge	ESD	2000	V
Power Dissipation	Pd	60	mW
Peak Forward Current (Duty 1/10 @1KHz)	If (PEAK)	60	mA

# **Electro-Optical Characteristics (Ta=25°C)**

Parameter	Symbol	Min.	Тур.	Max.	Unit	Condition
Luminous Intensity	Iv	13	17		mcd	I <sub>F</sub> =20 mA
Viewing Angle	2 \theta 1/2		110		deg	I <sub>F</sub> =20mA
Peak Wavelength	λр		575		nm	I <sub>F</sub> =20mA
Dominant Wavelength	λd		573		nm	I <sub>F</sub> =20mA
Spectrum Radiation Bandwidth	Δλ		20		nm	I <sub>F</sub> =20mA
Forward Voltage	VF		2.0	2.4	V	I <sub>F</sub> =20mA
Reverse Current	Ir			10	μΑ	V <sub>R</sub> =5V

Everlight Electronics Co., Ltd. Device No:SZDSE-191-002

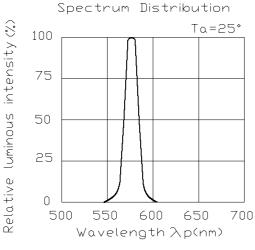
http://www.everlight.com Prepared date: 07-27-2005

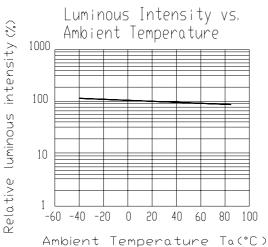
Prepared by: Chen Ai Hua

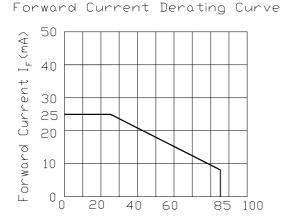
Page: 3 of 9

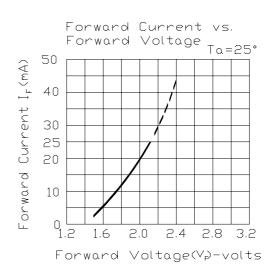
Rev. 2

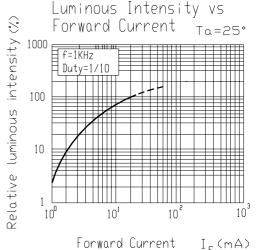
### **Typical Electro-Optical Characteristics Curves**

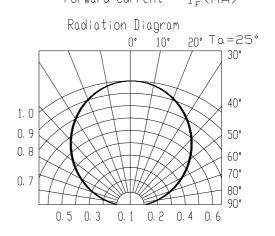












Prepared date: 07-27-2005

### Label explanation

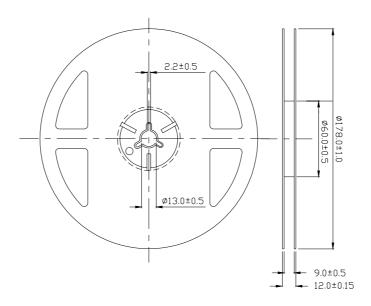
**CAT: Luminous Intensity Rank** 

**HUE: Dom. Wavelength Rank** 

**REF: Forward Voltage Rank** 

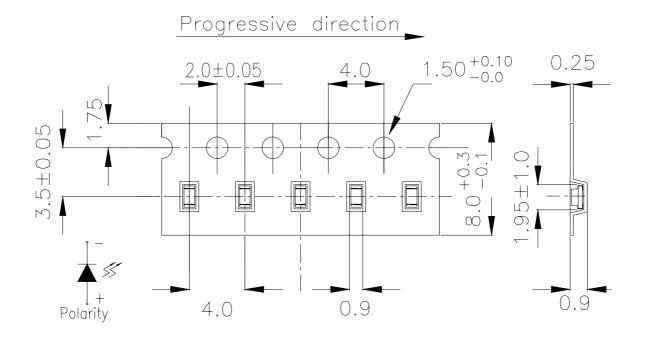


### **Reel Dimensions**



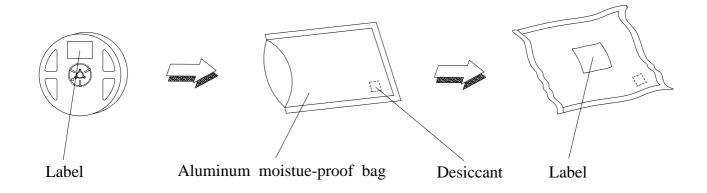
**Note:** Tolerances Unless Dimension  $\pm 0.1$ mm, Unit = mm

### Carrier Tape Dimensions: Loaded quantity 3000 PCS per reel



**Note:** Tolerances Unless Dimension  $\pm 0.1$ mm, Unit = mm

### **Moisture Resistant Packaging**



Everlight Electronics Co., Ltd. Device No:SZDSE-191-002

http://www.everlight.com Prepared date: 07-27-2005 Rev. 2

Page: 6 of 9

### **Reliability Test Items And Conditions**

The reliability of products shall be satisfied with items listed below.

Confidence level: 90 %

LTPD: 10 %

No.	Items	Test Condition	Test Hours/Cycles	Sample Size	Ac/Re
1	Reflow	Temp. : $240^{\circ}$ C $\pm 5^{\circ}$ C Min. 5 sec.	6 min.	22 Pcs.	0/1
2	Temperature Cycle	$H: +100^{\circ}\mathbb{C}$ 15min. $\int$ 5 min. $L: -40^{\circ}\mathbb{C}$ 15min.	300 Cycles	22 Pcs.	0/1
3	Thermal Shock	H:+100°C 5min. ∫ 10 sec. L:-10°C 5min.	300 Cycles	22 Pcs.	0/1
4	High Temperature Storage	Temp. : 100°℃	1000 Hrs.	22 Pcs.	0/1
5	Low Temperature Storage	Temp. : -55°C	1000 Hrs.	22 Pcs.	0/1
6	DC Operating Life	$I_F = 20 \text{ mA}$	1000 Hrs.	22 Pcs.	0/1
7	High Temperature / High Humidity	85°C/R.H85%	1000 Hrs.	22 Pcs.	0/1

Device No:SZDSE-191-002

http://www.everlight.com Prepared date: 07-27-2005

\_ .. .. ..

Rev. 2

Prepared by: Chen Ai Hua

Page: 7 of 9

#### **Precautions For Use**

### 1. Over-current-proof

Customer must apply resistors for protection, otherwise slight voltage shift will cause big current change (Burn out will happen).

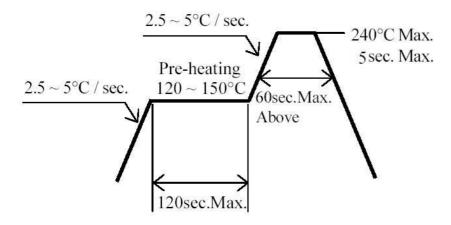
#### 2. Storage

- 2.1 Do not open moisture proof bag before the products are ready to use.
- 2.2 Before opening the package, the LEDs should be kept at 30°C or less and 90%RH or less.
- 2.3 The LEDs should be used within a year.
- 2.4 After opening the package, the LEDs should be kept at 30°C or less and 70%RH or less.
- 2.5 The LEDs should be used within 168 hours (7 days) after opening the package.
- 2.6 If the moisture absorbent material (silica gel) has faded away or the LEDs have exceeded the storage time, baking treatment should be performed using the following conditions.

Baking treatment :  $60\pm5^{\circ}$ C for 24 hours.

#### 3. Soldering Condition

#### 3.1 Lead solder temperature profile



- 3.2 Reflow soldering should not be done more than two times.
- 3.4 When soldering, do not put stress on the LEDs during heating.
- 3.5 After soldering, do not warp the circuit board.

Everlight Electronics Co., Ltd. Device No:SZDSE-191-002

http://www.everlight.com

Prepared date: 07-27-2005

Rev. 2

Page: 8 of 9

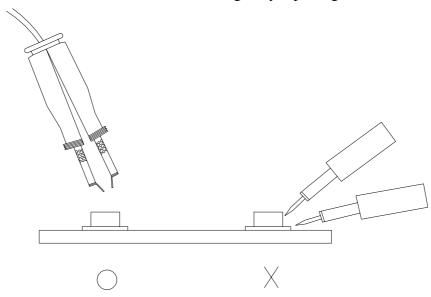


#### 4. Soldering Iron

Each terminal is to go to the tip of soldering iron temperature less than 280°C for 3 seconds within once in less than the soldering iron capacity 25W. Leave two seconds and more intervals, and do soldering of each terminal. Be careful because the damage of the product is often started at the time of the hand solder.

### 5.Repairing

Repair should not be done after the LEDs have been soldered. When repairing is unavoidable, a double-head soldering iron should be used (as below figure). It should be confirmed beforehand whether the characteristics of the LEDs will or will not be damaged by repairing.



#### EVERLIGHT ELECTRONICS CO., LTD.

Office: No 355, Zhong Shan North Rd , WuJiang, Economy Development Zone(YunXi Area), SongLing Town, WuJiang City, Jiang Su PRC, China. Tel: 0512-63409123-1603 Fax: 0512-63409123-1510 http://www.everlight.com

Everlight Electronics Co., Ltd. Device No:SZDSE-191-002

http://www.everlight.com

Rev. 2

Page: 9 of 9

Prepared date: 07-27-2005