LIGHTING FOREVER

Technical Data Sheet

1206 Package Chip LED with Inner Lens

Features

- Package in 8mm tape on 7" diameter reel.
- Compatible with automatic placement equipment.
- Compatible with infrared and vapor phase reflow solder process.
- Mono-color type.
- Pb-free.
- The product itself will remain within RoHS complaint version

Descriptions

- The 11-21 SMD LED is much smaller than lead frame type components, thus enable smaller board size, higher packing density, reduced storage space and finally smaller equipment to be obtained.
- Besides, lightweight makes them ideal for miniature applications. etc.

Applications

- Backlighting in dashboard and switch.
- Telecommunication: indicator and backlighting in telephone and fax.
- Flat backlight for LCD, switch and symbol.
- General use.

Device Selection Guide

	Chip		Resin Color	
Part No.	Material	Emitted Color		
11-21/Y2C-CNQBY/2T	AlGaInP	Brilliant Yellow	Water Clear	



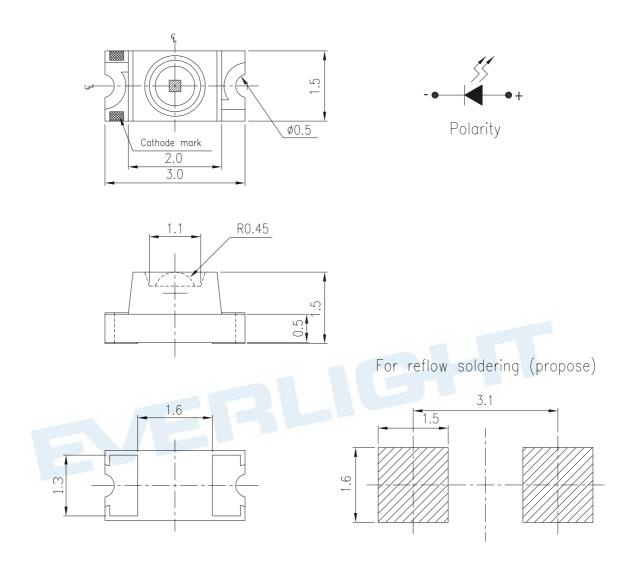
11-21/Y2C-CNQBY/2T

ÆRLIGHT E



11-21/Y2C-CNQBY/2T

Package Outline Dimensions



Notes: The tolerances unless mentioned are ± 0.1 , unit=mm.



11-21/Y2C-CNQBY/2T

Absolute Maximum Ratings (Ta=25°C)

(1u=20 C)						
Parameter	Symbol	Rating	Unit			
Reverse Voltage	VR	5	V			
Forward Current	IF	25	mA			
Peak Forward Current (Duty 1/10 @1KHz)	IFP	60	mA			
Power Dissipation	Pd	60	mW			
Electrostatic Discharge(HBM)	ESD	2000	V			
Operating Temperature	Topr	-40 ~ +85	°C			
Storage Temperature	Tstg	-40 ~ +90	°C			
Soldering Temperature	Tsol	Reflow Soldering : 260 $^{\circ}$ C for 10 sec. Hand Soldering : 350 $^{\circ}$ C for 3 sec.				

Electro-Optical Characteristics (Ta=25°C)

I			- /			
Parameter	Symbol	Min.	Тур.	Max.	Unit	Condition
Luminous Intensity	Iv	28.5		112	mcd	
Viewing Angle	$2 \theta 1/2$	P	60		deg	
Peak Wavelength	λp		591		nm	
Dominant Wavelength	λd	585.5		591.5	nm	$I_F = 5mA$
Spectrum Radiation Bandwidth	$ riangle \lambda$		20		nm	
Forward Voltage	$V_{\rm F}$	1.75		2.35	V	
Reverse Current	I _R			10	μA	V _R =5V

Notes:

- 1.Tolerance of Luminous Intensity: ±11%
- 2.Tolerance of Dominant Wavelength: ±1nm
- 3.Tolerance of Forward Voltage ±0.1V



11-21/Y2C-CNQBY/2T

Bin Range Of Dom. Wavelength

Group	Bin	Min	Max	Unit	Condition
С	D3	585.5	588.5		T. F.a. A
	D4	588.5	591.5	nm	$I_F = 5mA$

Bin Range Of Luminous Intensity

Bin	Min	Max	Unit	Condition
Ν	28.5	45.0		
Р	45.0	72.0	mcd	$I_F = 5mA$
Q	72.0	112		

Bin Range Of Forward Voltage

Groups	Bin	Min	Max	Unit	Condition	
В	0	1.75	1.95			
	1	1.95	2.15	nm	I _F =5mA	
	2	2.15	2.35			

Notes:

1.Tolerance of Luminous Intensity: ±11%

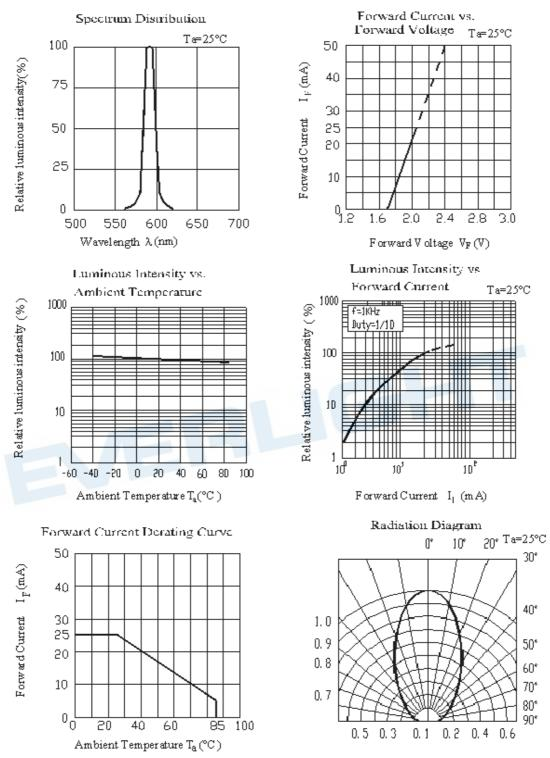
2.Tolerance of Dominant Wavelength: ±1nm

3.Tolerance of Forward Voltage ±0.1V



11-21/Y2C-CNQBY/2T

Typical Electro-Optical Characteristics Curves



Everlight Electronics Co., Ltd. Device No:DSE-0000759 http://www.everlight.com Prepared date: 21-Jan -2009 Ver.: Release Date: 狀態: Rev. 1 Page: 5 of 10 Prepared by:Wuhongmei

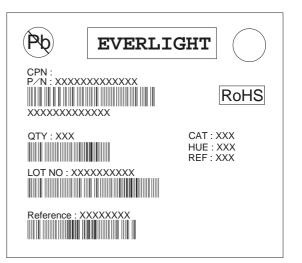


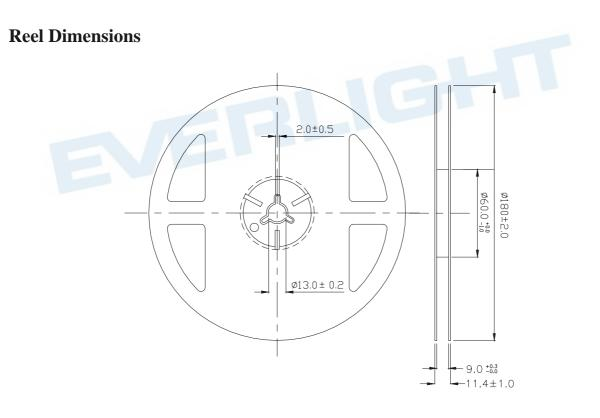
11-21/Y2C-CNQBY/2T

Label explanation

CAT: Luminous Intensity Rank HUE: Dom. Wavelength Rank

REF: Forward Voltage Rank





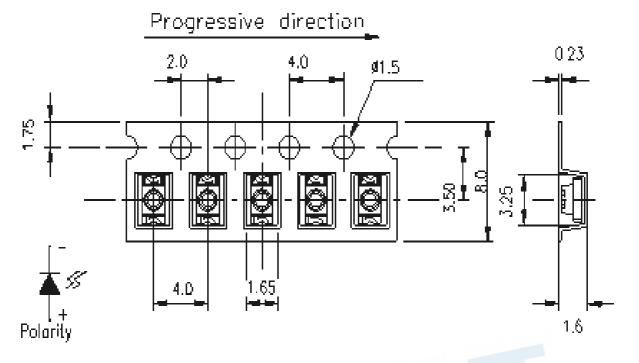
Note: The tolerances unless mentioned are ± 0.1 , Unit = mm.

Everlight Electronics Co., Ltd. Device No:DSE-0000759 http://www.everlight.com Prepared date: 21-Jan -2009 Ver.: Release Date: 狀態: Rev. 1 Page: 6 of 10 Prepared by:Wuhongmei



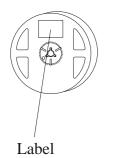
11-21/Y2C-CNQBY/2T

Carrier Tape Dimensions: Loaded quantity 2000 PCS per reel



Note: The tolerances unless mentioned are ± 0.1 , Unit = mm.

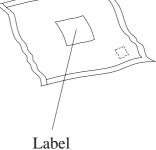
Moisture Resistant Packaging





Aluminum moisture-proof bag

Desiccant



Everlight Electronics Co., Ltd. Device No:DSE-0000759

http://www.everlight.com Prepared date: 21-Jan -2009 Ver.:

Rev. 1 Page: 7 of 10 Prepared by:Wuhongmei

Release Date: 狀態:



11-21/Y2C-CNQBY/2T

Reliability Test Items And Conditions

The reliability of products shall be satisfied with items listed below.

Confidence level : 90 %

LTPD : 10 %

No.	Items	Test Condition	Test Hours/Cycles	Sample Size	Ac/Re
1	Reflow Soldering	Temp. : 260°C±5°C Min. 5sec.	6 Min.	22 PCS.	0/1
2	Temperature Cycle	H : +100°C 15min $\int 5 \min$ L : -40°C 15min	300 Cycles	22 PCS.	0/1
3	Thermal Shock	H: +100°C 5min $\int 10 \sec$ L: -10°C 5min	300 Cycles	22 PCS.	0/1
4	High Temperature Storage	Temp. : 100℃	1000 Hrs.	22 PCS.	0/1
5	Low Temperature Storage	Temp . : -40°C	1000 Hrs.	22 PCS.	0/1
6	DC Operating Life	IF = 20 mA	1000 Hrs.	22 PCS.	0/1
7	High Temperature / High Humidity	85°C/85%RH	1000 Hrs.	22 PCS.	0/1



LIGHTING FOREVEL

EVERLIGHT ELECTRONICS CO., LTD.

11-21/Y2C-CNQBY/2T

Precautions For Use

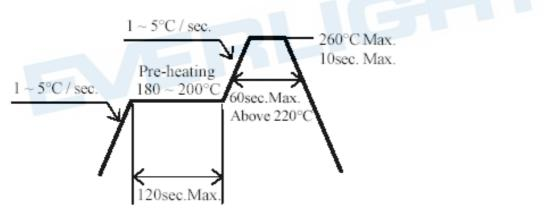
1. Over-current-proof

Customer must apply resistors for protection, otherwise slight voltage shift will cause big current change (Burn out will happen).

- 2. Storage
 - 2.1 Do not open moisture proof bag before the products are ready to use.
- 2.2 Before opening the package: The LEDs should be kept at 30° C or less and 90% RH or less.
- 2.3 After opening the package: The LED's floor life is 1 year under 30° C or less and 60% RH or less.

If unused LEDs remain, it should be stored in moisture proof packages.

- 2.4 If the moisture absorbent material (silica gel) has faded away or the LEDs have exceeded the storage time, baking treatment should be performed using the following conditions.Baking treatment : 60±5°C for 24 hours.
- 3. Soldering Condition
- 3.1 Pb-free solder temperature profile



- 3.2 Reflow soldering should not be done more than two times.
- 3.3 When soldering, do not put stress on the LEDs during heating.
- 3.4 After soldering, do not warp the circuit board.



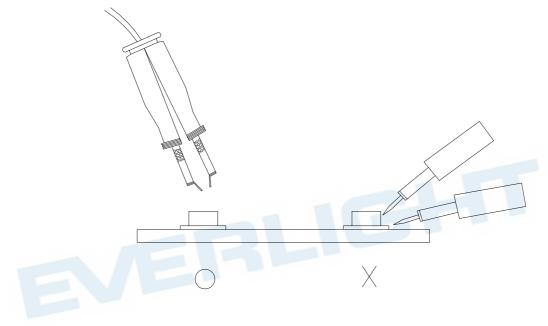
4. Soldering Iron

11-21/Y2C-CNQBY/2T

Each terminal is to go to the tip of soldering iron temperature less than 350° C for 3 seconds within once in less than the soldering iron capacity 25W. Leave two seconds and more intervals, and do soldering of each terminal. Be careful because the damage of the product is often started at the time of the hand solder.

5.Repairing

Repair should not be done after the LEDs have been soldered. When repairing is unavoidable, a double-head soldering iron should be used (as below figure). It should be confirmed beforehand whether the characteristics of the LEDs will or will not be damaged by repairing.



EVERLIGHT ELECTRONICS CO., LTD. Office: No 25, Lane 76, Sec 3, Chung Yang Rd, Tucheng, Taipei 236, Taiwan, R.O.C Tel: 886-2-2267-2000, 2267-9936 Fax: 886-2267-6244, 2267-6189, 2267-6306 http://www.everlight.com

Everlight Electronics Co., Ltd. Device No:DSE-0000759 http://www.everlight.com Prepared date: 21-Jan -2009 Ver.: Release Date: 狀態: Rev. 1 Page: 10 of 10 Prepared by:Wuhongmei