

RoHS & Halogen Free & REACH Compliance.

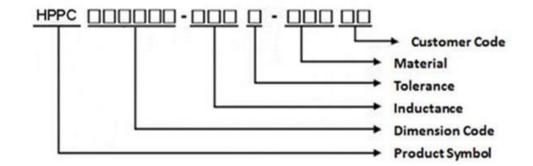
SPECIFICATION FOR APPROVAL

Customer:	超利維					
Customer P/N:						
Drawing No:	IE1-8B0365					
Quantity:	X	X Pcs. Date: 2018/11/21				
Chilisin P/N:	HPPC08035B-R22M-Q8BDF					
	SPF	CIFIC	ATION			
	_	CEPTE				
COMPONENT						
ENGINEER						
ELECTRICAL						
ENGINEER						
MECHANICAL						
ENGINEER						
APPROVED						
REJECTED						
奇力新電子股份有限公司 Chilisin Electronics Corp No. 29, Alley 301, Tehhsin Rd. 303, Taiwan TEL: +886-3- 599-2646 FAX: +886-3- 599-9176 E-mail: sales@chilisin.com http://www.chilisin.com		Chili nchu No. Area Gua TEL FAX	sin Electronics (D	0251~3 0232		
奇力新電子(越南廠)有限 Chilisin Electronics (Vietnam) L No 143 - 145, Road No 10, VS Lap Le Commune, Thuy Nguye Haiphong City, Vietnam Tel: 84-316 255 688 Fax: 84 E-mail: sales@chilisin.com	Limited IP Hai Phono en Dist,	g, HuN Cou Chir 9 Tel	8, Shaziao Liangs nty, Huaihua City,	onics Technology Co., Ltd huijing Town, Yuanling Hunan Province 419601,		
Drawn by		Checked 津邑 Way i		Approved by 劉建志 Richard.L i		



HPPC08035B Series Specification

- 1 Scope: This specification applies to Large current and Low Loss SMD Power INDUCTOR
- 2 Part Numbering:

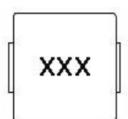


3 Rating:

Operating Temperature: - 50°C ~ 150°C(Including self-temperature rise)

Storage Temperature: (on tape & reel): -20 °C to +40 °C; 75% RH max.

4 Marking:



Ex: HPPC08035B-R22M-Q8BDF

Marking: R22

Marking color: Black

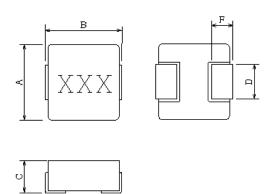
5 Standard Testing Condition

	In case of doubt		
Temperature	Ordinary Temperature(15 to 35℃)	20 to 30°C	
Humidity	Ordinary Humidity(25 to 85% RH)	50 to 80 %RH	



HPPC08035B Series Specification

6 Configuration and Dimensions:



TYPE	HPPC08035B
Α	8.1 ± 0.2
В	8.7 ± 0.3
С	3.5Max
D	3.0 ± 0.5
F	1.6 ± 0.5

7 Electrical Characteristics:

Part No.	Inductance (uH)	Tolerance (±%)	Test Freq.	Irms(A) Max(Typ)	Isat(A) Max(Typ)	RDC(mΩ) Max(Typ)	Marking
HPPC08035B-R22M-Q8BDF	0.22	20	100kHz,0.5V	28(30)	50(60)	0.78(0.66)	R22

Note:

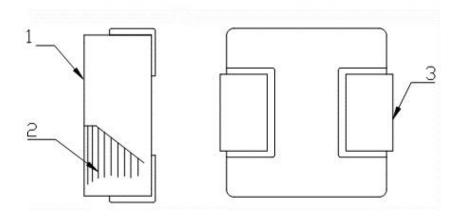
- 1. Operating temperature range -50°C ~150°C (Including self temperature rise)
- 2.Isat for Inductance drop 30% from its value without current.
- 3.1rms for a 40 $^{\circ}\mathrm{C}$ temperature rise from 25 $^{\circ}\mathrm{C}$ ambient.
- 4.The part temperature (ambient + temp rise) should not exceed 150°C under worst case operating conditions. Circuit design 150°C under worst case operating conditions. Component placement, PWB trace size and thickness, airflow and other cooling provisions all affect the part temperature. Part temperature should be verified in the end application.
- 5. Absolute maximum voltage 30VDC



HPPC08035B Series Specification

8 HPPC08035B Series

8.1 Construction:



8.2 Material List:

No	Part	Material
1	COATING+ CORE	CARBONYL IRON POWDERS
2	WRE	COPPER WIRE
3	TERMINAL	TERMINAL COPPER




HPPC08035B Series Specification

9 PACKAGING

9.1 Packaging -Cover tape

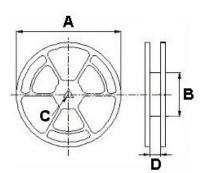
The force for tearing off cover tape is 10 to 130 grams in the arrow direction.



9.2 Packaging Quantity

TYPE	PCS/REEL
HPPC08035B	500

9.3 Reel Dimensions



Dimensions in mm

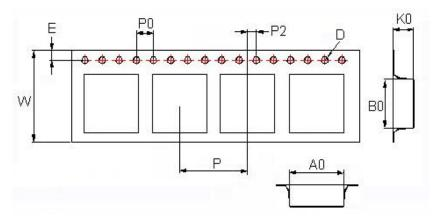
TYPE	Α	В	C	D	
HPPC08035B	HPPC08035B 330		13	24.4	



HPPC08035B Series Specification

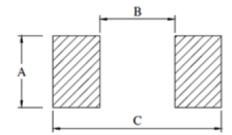
9 PACKAGING

9.4 Tape Dimensions in mm



TYPE	A0	В0	K0	D	Е	W	Р	P0	P2
HPPC08035B	8.45	9.4	3.75	1.55	1.75	24	16	4	2

10 Recommended Pattern



Dimensions in mm

TYPE	A(mm)	B(mm)	C(mm)	
HPPC08035B	4.0	4.9	9.2	

11 Note:

- 1. Please make sure that your product has been evaluated and confirmed against your specifications when our product is mounted to your product.
- 2. Do not knock nor drop.
- 3. All the items and parameters in this product specification have been prescribed on the premise that our product is used for the purpose,under the condition and in the environment agreed upon between you and us. You are requested not to use our product deviating from such agreement.
- 4. Please keep the distance between transformer/coil and other components (refer to the standard IEC 950)
- 5. The moisture sensitivity level (MSL) of products is classified as level 1.



HPPC08035B Series Specification



