BUSSMANN SERIES

SR-5 Subminiature time-delay fuses









Product features

- Radial leaded time-delay thru-hole fuse
- Designed to IEC 60127-3, Sheet 4
- Internationally accepted for primary and secondary overcurrent protection
- Place directly into PCB or plug into BK/PCS holder
- · High inrush withstand capability
- Compatible with leaded and lead-free reflow and wave solder

Agency information

- KC: SU05011-9001 3.15A~6.3A, SU05011-9002 1~2.5A, SU05011-9003 40mA~100mA, SU05011-9004 125mA~800mA
- PSE+JET: JET1641-31007-1001 1~5A, JET1641-31007-1002 6.3A
- CCC: 2009010207370507 40mA~4A
- CQC: CQC09012037502 5A, 6.3A
- SEMKO: 1023113 40mA~6.3A
- cURus: Guide JDYX2, File E306920&E19180 and Guide JDYX8, File E306920&E19180
- VDE: File122052, 40020046

Environmental data

- Solderability: EIA-186-9E Method 9
- High frequency vibration: MIL-STD-202F, Method 201A
- Operating temperature: -40°C to +125°C
- Soldering heat resistance: 260°C, 10 Sec. max (IEC 60068-2-20)

Ordering information

Specify product and packaging code (i.e., SR-5-1A-AP)

Electrical Characteristics								
Rated	1.5 xl _n	2.1 xl _n	2.75 xl _n		4 xl _n		10 xl _n	
Current	min	max	min	max	min	max	min	max
100mA-6.3A	1 hr	2 min	400 mS	10 Sec	150 mS	3 Sec	20 mS	150 mS

				Specification	ons						
	Voltage	Interrupting		Typical	Voltage Drop		^			4:	
Part	Rating	Rating (amps)	Typical DC Cold	Melting**	mV @ 20°C	Agency Information					
Number	AC	@ Rated Voltage	Resistance (Ω)	I ² t (@1mS)	Rated Current	VDE	SEMKO	cURus	CCC	KC-Mark	PSE
SR-5-100mA	250	35	2.37	0.015155	288.5	Х	Х	Х	Х	Х	
SR-5-125mA	250	35	1.6	0.026783	238	Х	Х	Х	Х	Х	
SR-5-160mA	250	35	1.02	0.039097	196.5	Х	Х	Х	Х	Х	
SR-5-200mA	250	35	0.94	0.168832	215.5	Х	Х	Х	Х	Х	
SR-5-250mA	250	35	0.66	0.24778	185	Х	Х	Х	Х	Х	
SR-5-315mA	250	35	0.43	0.2772	152	Х	Х	Х	Х	Х	
SR-5-400mA	250	35	0.285	0.771618	127	Х	Х	Х	Х	Х	
SR-5-500mA	250	35	0.242	2	143.5	Х	Х	Х	Х	х	
SR-5-630mA	250	35	0.154	3.5	113	Х	Х	Х	Х	х	
SR-5-800mA	250	35	0.112	6.5	104.5	Х	Х	х	Х	х	
SR-5-1A	250	35	0.085	7.5	100	Х	Х	х	Х	х	Х
SR-5-1.25A	250	35	0.061	13	91	Х	Х	х	Х	х	Х
SR-5-1.6A	250	35	0.043	24	102	Х	Х	Х	Х	х	Х
SR-5-2A	250	35	0.031	30	74.5	Х	Х	Х	Х	х	Х
SR-5-2.5A	250	35	0.024	45	72.5	Х	Х	Х	Х	Х	Х
SR-5-3.15A	250	35	0.018	57	70.25	Х	Х	Х	Х	х	Х
SR-5-4A	250	40	0.012	80	62	х	Х	Х	Х	х	Х
*SR-5-5A	250	50	0.010	95.4	57.5	х	Х	Х	CQC	х	Х
*SR-5-6.3A	250	63	0.008	200	60.85	х	Х	х	CQC	х	Х

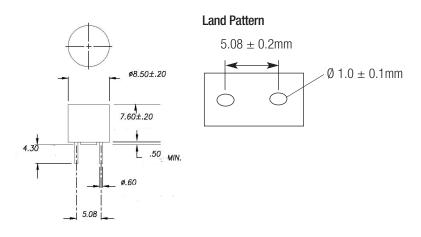
^{*} Conducting Path min. 0.2mm²

^{**} I²t value for 100mA to 400mA is measured at 100ln. I2t value for 500mA to 6.3A is measured at 10ln.

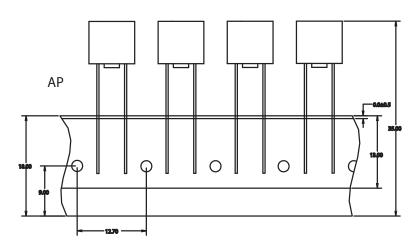


Time-CurrentCurves

Dimensions - mm

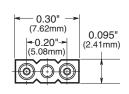


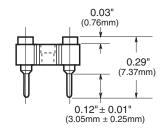
Packaging Information - mm



PCS Mounting Socket (RoHS compliant)- mm [in]

 Available as option. Specify catalog number BK/PCS (in bulk 100 per bag)





Packaging Code				
Packaging Code Suffix	Description			
-AP	Ammo-pack taped 1000 per box (see Packaging Information for lead configurations)			
-BK	In bulk 200 per bag (see Packaging Information for lead configurations)			

Life Support Policy: Eaton does not authorize the use of any of its products for use in life support devices or systems without the express written approval of an officer of the Company. Life support systems are devices which support or sustain life, and whose failure to perform, when properly used in accordance with instructions for use provided in the labeling, can be reasonably expected to result in significant injury to the user.

Eaton reserves the right, without notice, to change design or construction of any products and to discontinue or limit distribution of any products. Eaton also reserves the right to change or update, without notice, any technical information contained in this bulletin.

Eaton

Electronics Division

1000 Eaton Boulevard Cleveland, OH 44122 United States eaton.com/electronics

© 2019 Eaton All Rights Reserved Printed in USA Publication No. 4347 BU-SB11806 September 2019

Eaton is a registered trademark.

All other trademarks are property of their respective owners.

