

TAI-SAW TECHNOLOGY CO., LTD.

No. 3, Industrial 2nd Rd., Ping-Chen Industrial District, Taoyuan, 324, Taiwan, R.O.C. TEL: 886-3-4690038 FAX: 886-3-4697532 E-mail: tstsales@mail.taisaw.com Web: www.taisaw.com

# **Product Specifications Approval Sheet**

Product Name: VCTCXO SMD 2.5x2.0 26MHz

TST Part No.: TX0371B

Customer Part No.:\_\_\_\_\_

Company:	_
Division:	
Approved by:	-
Date:	

Checked by: Ginger Huang

Approved by: Kelly Huang

Date:\_\_\_\_\_09/25/2012

- 1. Customer signed back is required before TST can proceed with sample build and receive orders.
- 2. Orders received without customer signed back will be regarded as agreement on the specifications.
- 3. Any specifications changes must be approved upon by both parties and a new revision of specifications shall be released to reflect the changes.

### TAI-SAW TECHNOLOGY CO., LTD. VCTCXO SMD 2.5x2.0 26MHz

#### MODEL NO.: TX0371B

#### REV. NO.: 2.0

### **Revise:**

Rev.	Rev. Page	Rev. Account	Date	Ref. No.	Revised by
1	N/A	Initial release	03/22/11'	N/A	C.C. Hsu
2	P6	Packing Qty change to 3K/reel	09/25/12'	2.0	Ginger Huang



TAI-SAW TECHNOLOGY CO., LTD. No. 3, Industrial 2nd Rd., Ping-Chen Industrial District,

No. 3, Industrial 2nd Rd., Ping-Chen Industrial District, Taoyuan, 324, Taiwan, R.O.C. TEL: 886-3-4690038 FAX: 886-3-4697532 E-mail: <u>tstsales@mail.taisaw.com</u> Web: <u>www.taisaw.com</u>

### VCTCXO SMD 2.5x2.0 26MHz

MODEL NO.: TX0371B

### Features:

- Ultra Miniature SMD Package
- Good Frequency Stability
- Good Phase Noise Response

## **Description and Applications:**

Surface mount 2.5mmx2.0mm VCTCXO for use in wireless communications devices

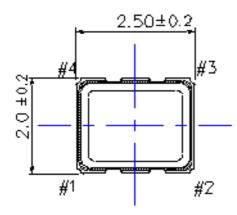
### **Electrical Specifications:**

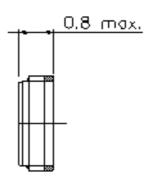
ТХ0371В	Specifications				
Nominal Frequency, Fo	26.000000 MHz				
Storage Temperature Range	-40°C to +85°C				
Operating Temperature Range	-30°C to +85°C				
Power Supply Voltage, Vcc	2.8 V +/-5%				
Output Voltage with Load $10pF//10K\Omega$ , Vout	0.8~1.4 Vp-p				
Power Supply Current, Icc	1.5 mA max				
Control Voltage, Vcon	1.5 +/- 1.0 V				
Frequency Tolerance (Vcon=1.5V)	+/-2.0 ppm max @ 25°C +/- 3°C				
Vcon Frequency Control Range (1.5+/-1.0 V)	+/-9 ~ +/-15 ppm/V				
Frequency Stability a. Vs. Temperature (-30~85°C) b. Vs. Load varied 10pF//10KΩ+/-10% c. Vs. Supply Voltage varied 2.8V+/-5%	+/-2.0 ppm +/- 0.2 ppm +/- 0.2 ppm				
Start Up Time (90% of final RF level in Vp-p)	3.0 msec max.				
Harmonics	-8.0 dBc max				
Aging	+/-1.0 ppm/year @25°C				
SSB Phase Noise (@ 100Hz Carrier Offset ) SSB Phase Noise (@ 1kHz Carrier Offset ) SSB Phase Noise (@ 10kHz Carrier Offset) SSB Phase Noise (@ 100kHz Carrier Offset)	-106 dBc/Hz max -134 dBc/Hz max -144 dBc/Hz max -148 dBc/Hz max				
Marking	Laser marking				

RoHS Compliant Lead free Lead-free soldering

**REV. NO.: 2.0** 

## Mechanical Dimensions (mm):



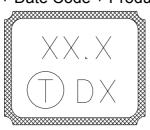


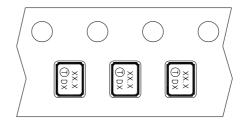
Unit	: mm	

	Pin Out for VeTexe
Pío#	Pin Connections
1	Vc
2	Ground
3	Output
4	Vee

### Marking:

Line 1: Frequency (26.0) Line 2: TST Logo + Date Code + Product Code





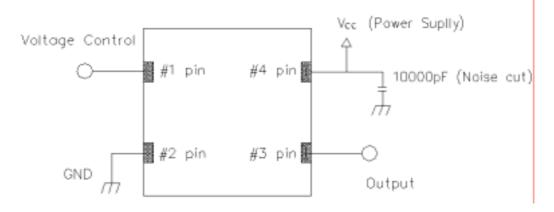
#### **Date Code Table**

WK01	WK02	WK03	WK04	WK05	WK06	WK07	WK08	WK09	WK10	WK11	WK12	WK13
Α	В	С	D	Е	F	G	Н	I	J	К	L	М
WK14	WK15	WK16	WK17	WK18	WK19	WK20	WK21	WK22	WK23	WK24	WK25	WK26
N	0	Р	Q	R	S	Т	U	V	W	Х	Y	Z
WK27	WK28	WK29	WK30	WK31	WK32	WK33	WK34	WK35	WK36	WK37	WK38	WK39
а	b	с	d	е	f	g	h	i	j	k	I	m
WK40	WK41	WK42	WK43	WK44	WK45	WK46	WK47	WK48	WK49	WK50	WK51	WK52
n	0	р	q	r	s	t	u	v	w	х	у	z

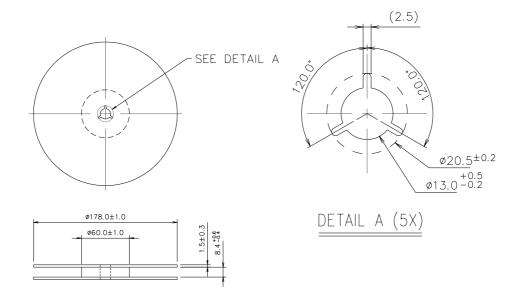
#### **Product Code Table**

	product code					
2009	2011	2013	2015	2017	2019	Х
2010	2012	2014	2016	2018	2020	X

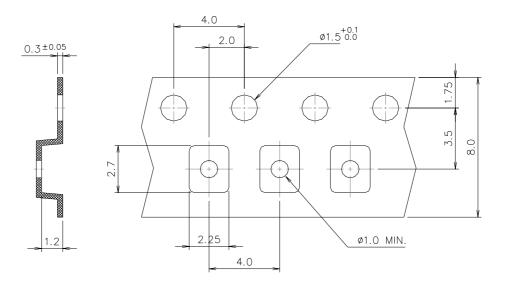
## **Recommended Circuit**



## **Reel Dimension**

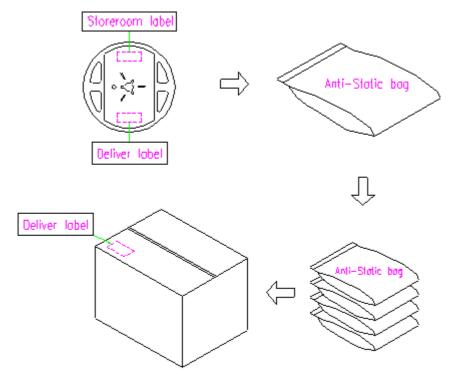


## **Tape Dimension**

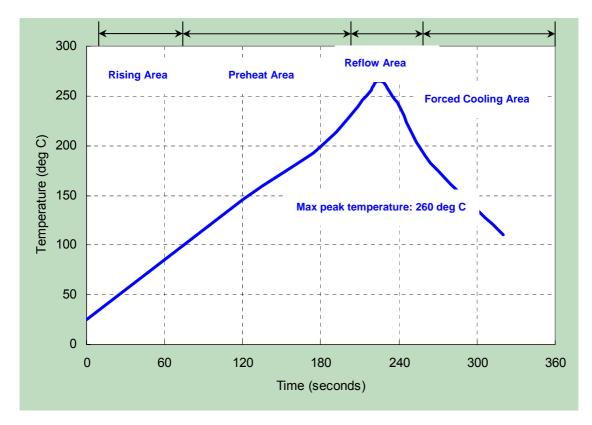


## Packing Quantity/Packing:

**3K** pcs maximum per reel



## **Reflow Profile:**



#### TAI-SAW TECHNOLOGY CO., LTD.

**TST DCC** Release document

### Notes of the Usage:

- 1. Touch the solder iron at 260+/-5 deg C onto the leads for 10+/-2 sec max or touch the solder at 350+/-5 deg C onto the leads for 3+/-0.5 sec.
- 2. In the customer's reflow process, if it will remain some mechanical stress at the soldering terminals, also make some cracks on the soldering termination. Some cracks will cause open or short circuit and cause of thermal increasing or smoking. Don't make any excess mechanical stress to soldering points.
- 3. In case of giving a heavy shock to the products, it may make an open or short circuit and cause of thermal increasing and smoking. To avoid heavy shock impact applying to products is strictly required.

### Notes of the Storage:

- To keep products under the condition at the room temperature (-5~35 deg C) with normal humidity (45~75%). Absorption of moisture and dewdrop may make inferiority of characteristics and a short circuit.
- Oxidization of terminals shall make the solderability more inferior. Dusts and corrosive gas will make a cause of the open or short circuit. Keep it in the clean place where is not in dusty and no corrosive gas.
- 3. Use the unti-static material to the storage package.
- 4. Don't put any excess weight to the VCTCXO in the storage process.
- 5. Don't move the product from the cold place to the hot place in the short time, otherwise it may make some dew-drop, then a short circuit may happen in case.
- 6. Storage periods should be maximum 6 months under condition of above item 1 after delivery from TST factory.
- 7. Once open the bag, there is possibility of electrical characteristics deterioration due to absorption of moisture. So, please use parts within 7 days after opening the bag.
- 8. If you have to keep parts without using after opening the bag, please put the drying agent in the bag, fold the bag and keep it in the place where temperature and humidity are controlled (nitrogen atmosphere box etc.)