








#### 1. Features

- Ultra-Low capacitance:0.05pF(typ.)
- Low leakage current(<10nA)
- Fast response time(<1ns)
- Protects four I/O lines
- IEC 61000-4-2 (ESD Air): 15kV IEC 61000-4-2 (ESD Contact): 8kV

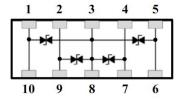
# 3. Applications

- USB 3.0/3.1
- HDMI 1.3/1.4/2.0
- DisplayPort Interface
- SATA and eSATA Interface

## 2. Pin Description



## 4. Schematic Diagram



#### 5. Order Information

Туре	Package	Size (mm)	Delivery Form	Delivery Quantity
MKESD2510AQ05	DFN2510-10L	2.50x1.00x0.50	7" T&R	3,000

# 6. Limiting Values(T<sub>A</sub> = 25 °C, unless otherwise specified)

Symbol	Parameter	Conditions		Max	Unit
.,		IEC 61000-4-2; Contact Discharge		8	kV
V <sub>ESD</sub>	Electrostatic Discharge Voltage	IEC 61000-4-2; Air Discharge	-	15	kV
T <sub>A</sub>	Operating Temperature Range	-	-55	125	°C
T <sub>stg</sub>	Storage Temperature Range	-	-40	85	°C

# 7. Electrical Characteristics(T<sub>A</sub> = 25 °C unless otherwise specified)

Symbol	Parameter	Conditions	Min	Тур.	Max	Unit
$V_{DC}$	Continuous Operating Voltage	-	-	-	5.0	V
$V_{T}$	Trigger Voltage	IEC61000-4-2 8kV contact discharge	-	450	-	V
Vc	Clamping Voltage	IEC61000-4-2 8kV contact discharge	-	40	-	V
Iι	Leakage Current	DC 5V shall be applied on component	-	_	10	nA
Сл	Capacitance	Measured at 10MHz	-	0.05	-	pF



# 8. Typical Characteristics

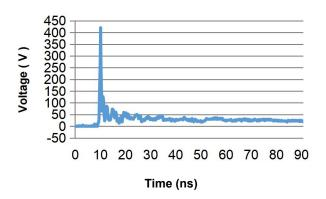


Fig.1 Typical ESD Response (IEC 61000-4-2, 8kV contact discharge)

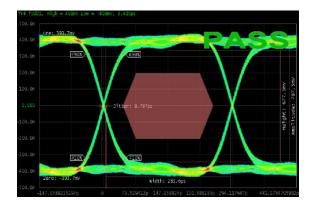


Fig.3 HDMI 1.4 Mask at 3.4 Gbps

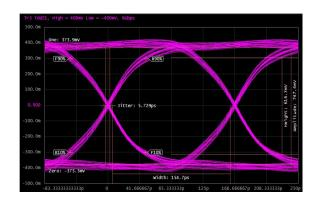


Fig.5 HDMI 2.0 Mask at 6.0 Gbps

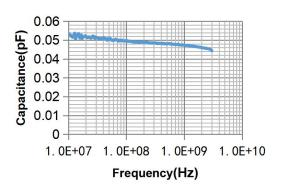


Fig.2 Typical Device Capacitance VS. Frequency

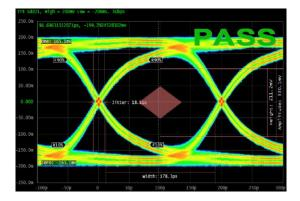


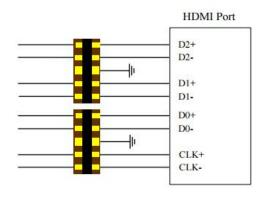
Fig.4 USB 3.0 Mask at 5.0 Gbps







# 9. Applications Information



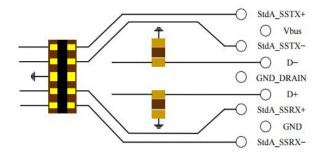


Fig.6 ESD Protection for HDMI

Fig.7 ESD Protection for USB 3.0 Type A

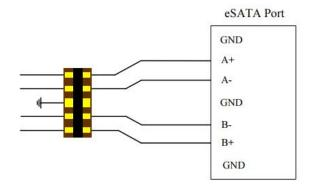
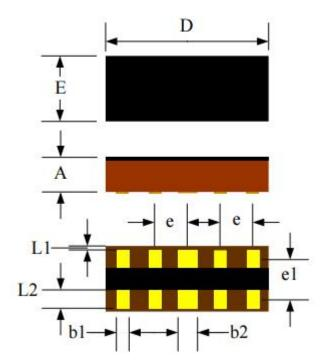


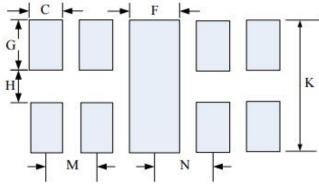
Fig.8 ESD Protection for eSATA



# 10. Package Dimension



# **Recommended Solder Pad Footprint**



\*Sizes in mm

#### Notes:

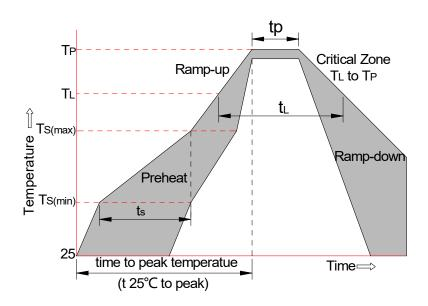
This solder pad layout is for reference purposes only.

Dimension	Unit: Millimeters		
Z III I I I I I I I I I I I I I I I I I	Min.	Max.	
А	0.40	0.60	
b1	0.10	0.30	
b2	0.20	0.40	
D	2.40	2.60	
E	0.90	1.10	
е	0.40	0.60	
e1	0.50	0.70	
L1	0.04	0.06	
L2	0.20	0.40	

Dimension	Unit: Millimeters		
	Min.	Max.	
С	0.20	0.30	
F	0.35	0.45	
G	0.55	0.65	
Н	0.25	0.35	
К	1.40	1.60	
М	0.45	0.55	
N	0.45	0.55	



# 11. Soldering Parameters



Reflow Condition		Pb-Free Assembly	
Pre-heat	-Temperature Min (T <sub>s(min)</sub> )	+150°C	
	-Temperature Max(T <sub>s(max)</sub> )	+200°C	
	-Time (Min to Max) (ts)	60-180 secs.	
Average ra	mp up rate (Liquid us Temp (T <sub>L</sub> ) to peak)	3°C/sec. Max	
T <sub>s(max)</sub> to T <sub>L</sub> - Ramp-up Rate		3°C/sec. Max	
Reflow	-Temperature(T <sub>L</sub> )(Liquid us)	+217°C	
Reliow	-Temperature(t <sub>L</sub> )	60-150 secs.	
Peak Temp (T <sub>p</sub> )		+260(+0/-5)°C	
Time within 5°C of actual Peak Temp (t <sub>p</sub> )		30 secs. Max	
Ramp-down Rate		6°C/sec. Max	
xTime 25°C to Peak Temp (T <sub>P</sub> )		8 min. Max	
Do not exceed		+260°C	



# MKESD2510AQ05

**DFN2510-10L** 



#### 4 Channel Ultra-low Capacitance ESD Protection

## 12. Contact Information

Online product information is available at www.mkfounder.com

Buy our products or get free samples, for further information and requests,

e-mail us at: sales@mkfounder.com

## 13. Copyrights & Disclaimer

Copyright MK Founder, trademarks Registered. All rights reserved. The material herein may not be reproduced, adapted, merged, translated, stored, or used without the prior written consent of the copyright owner.

Devices sold by MK Founder are covered by the warranty and patent indemnification provisions appearing in its General Terms of Trade. MK Founder makes no warranty, express, statutory, implied, or by description regarding the information set forth herein.

MK Founder reserves the right to change specifications and prices at any time and without notice. Therefore, prior to designing this product into a system, it is necessary to check with MK Founder for current information.

This product is intended for use in commercial applications.

Applications requiring extended temperature range, unusual environmental requirements, or high reliability applications, such as military, medical life-support or life-sustaining equipment are specifically not recommended without additional processing by MK Founder for each application.

This product is provided by MK Founder "AS IS" and any express or implied warranties, including, but not limited to th implied warranties of merchantability and fitness for a particular purpose are disclaimed.

MK Founder shall not be liable to recipient or any third party for any damages, including but not limited to personal injury, property damage, loss of profits, loss of use, interruption of business or indirect, special, incidental or consequential damages, of any kind, in connection with or arising out of the furnishing, performance or use of the technical data herein. No obligation or liability to recipient or any third party shall arise or flow out of MK Founder rendering of technical or other services.

#### 14. Reversion History

Document ID	Release Data	Sheet Status	Change Notice	Supersedes
0.1	08-Mar-2018	Product data sheet	-	-