

Is Now Part of



ON Semiconductor®

To learn more about ON Semiconductor, please visit our website at <u>www.onsemi.com</u>

Please note: As part of the Fairchild Semiconductor integration, some of the Fairchild orderable part numbers will need to change in order to meet ON Semiconductor's system requirements. Since the ON Semiconductor product management systems do not have the ability to manage part nomenclature that utilizes an underscore (_), the underscore (_) in the Fairchild part numbers will be changed to a dash (-). This document may contain device numbers with an underscore (_). Please check the ON Semiconductor website to verify the updated device numbers. The most current and up-to-date ordering information can be found at www.onsemi.com. Please email any questions regarding the system integration to Fairchild_questions@onsemi.com.

ON Semiconductor and the ON Semiconductor logo are trademarks of Semiconductor Components Industries, LLC dba ON Semiconductor or its subsidiaries in the United States and/or other countries. ON Semiconductor owns the rights to a number of patents, trademarks, copyrights, trade secrets, and other intellectual property. A listing of ON Semiconductor's product/patent coverage may be accessed at www.onsemi.com/site/pdf/Patent-Marking.pdf. ON Semiconductor reserves the right to make changes without further notice to any products herein. ON Semiconductor makes no warranty, representation or guarantee regarding the suitability of its products for any particular purpose, nor does ON Semiconductor assume any liability arising out of the application or use of any product or circuit, and specifically disclaims any and all liability, including without limitation special, consequential or incidental damages. Buyer is responsible for its products and applications using ON Semiconductor data sheets and/or specifications can and do vary in different applications and actual performance may vary over time. All operating parameters, including "Typicals" must be validated for each customer application by customer's technical experts. ON Semiconductor does not convey any license under its patent rights of others. ON Semiconductor products are not designed, intended, or authorized for use as a critical component in life support systems or any FDA Class 3 medical devices or medical devices with a same or similar classification in a foreign jurisdiction or any devices intended for implantation in the human body. Should Buyer purchase or use ON Semiconductor products for any such unintended or unauthorized applications, and expenses, and reasonable attorney fees arising out of, directly or indirectly, any claim of personal injury or death associated with such unintended or unauthorized use, even if such claim alleges that ON Semiconductor was negligent regarding the design or manufacture of the part. ON Semiconductor is an equif prese

September 2009

NC7SZ08 TinyLogic[®] UHS Two-Input AND Gate

Features

FAIRCHILD

- Ultra-High Speed: t_{PD} 2.7ns (Typical) into 50pF at 5V V_{CC}
- High Output Drive: ±24mA at 3V V_{CC}
- Broad V_{CC} Operating Range: 1.65V to 5.5V
- Matches Performance of LCX Operated at 3.3V V_{CC}
- Power Down High Impedance Inputs/Outputs
- Over-Voltage Tolerance inputs facilitate 5V to 3V Translation
- Proprietary Noise/EMI Reduction Circuitry
- Ultra-Small MicroPak[™] Packages
- Space-Saving SOT23 and SC70 Packages

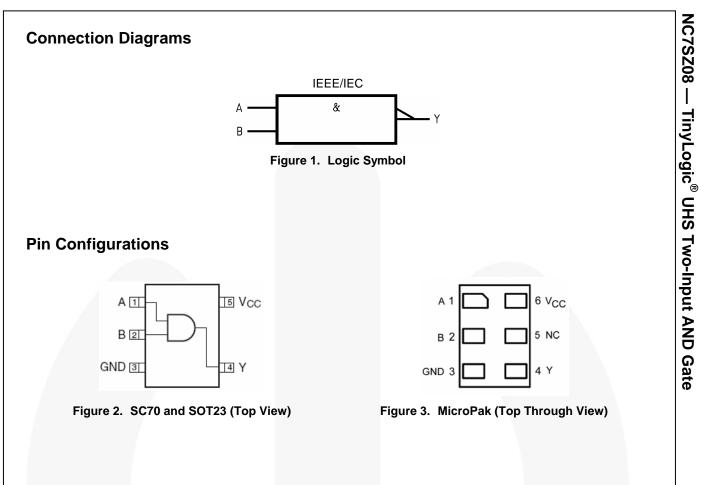
Description

The NC7SZ08 is a single two-input AND gate from Fairchild's Ultra-High Speed (UHS) series of TinyLogic[®]. The device is fabricated with advanced CMOS technology to achieve ultra-high speed with high output drive while maintaining low static power dissipation over a broad V_{CC} operating range. The devise is specified to operate over the 1.65V to 5.5V V_{CC} operating range. The inputs and output are high impedance when V_{CC} is 0V. Inputs tolerate voltages up to 6V, independent of V_{CC} operating voltage.

Part Number	Top Mark	Eco Status	Package	Packing Method
NC7SZ08M5X	7Z08	RoHS	5-Lead SOT23, JEDEC MO-178 1.6mm	3000 Units on Tape & Reel
NC7SZ08P5X	Z08	RoHS	5-Lead SC70, EIAJ SC-88a, 1.25mm Wide	3000 Units on Tape & Reel
NC7SZ08L6X	GG	RoHS	6-Lead MicroPak™, 1.00mm Wide	5000 Units on Tape & Reel
NC7SZ08FHX	GG	Green	6-Lead, MicroPak2, 1x1mm Body, .35mm Pitch	5000 Units on Tape & Reel

Ø For Fairchild's definition of Eco Status, please visit: <u>http://www.fairchildsemi.com/company/green/rohs_green.html</u>.

Ordering Information



Pin Definitions

Pin # SC70 / SOT23	Pin # MicroPak	Name	Description
1	1	A	Input
2	2	В	Input
3	3	GND	Ground
4	4	Y	Output
5	6	Vcc	Supply Voltage
	5	NC	No Connect

Function Table

Y=AB

In	puts	Output
Α	В	Y
L	L	L
L	Н	L
Н	L	L
Н	Н	Н
H = HIGH Logic Level		

L = LOW Logic Level

NC7SZ08 — TinyLogic[®] UHS Two-Input AND Gate

Absolute Maximum Ratings

Stresses exceeding the absolute maximum ratings may damage the device. The device may not function or be operable above the recommended operating conditions and stressing the parts to these levels is not recommended. In addition, extended exposure to stresses above the recommended operating conditions may affect device reliability. The absolute maximum ratings are stress ratings only.

Symbol	Para	ameter	Min.	Max.	Unit
V _{CC}	Supply Voltage		-0.5	6.0	V
V _{IN}	DC Input Voltage		-0.5	6.0	V
V _{OUT}	DC Output Voltage		-0.5	6.0	V
1	DC Input Diada Current	V _{IN} < -0.5V		-50	mA
I _{IK}	DC Input Diode Current	V _{IN} > 6.0V		+20	
1	DC Output Diada Current	V _{OUT} < -0.5V		-50	~^^
I _{OK}	DC Output Diode Current	$V_{OUT} > 6V, V_{CC}=GND$		+20	mA
louт	DC Output Current			±50	mA
I _{CC} or I _{GND}	DC V _{CC} or Ground Current			±50	mA
T _{STG}	Storage Temperature Range		-65	+150	°C
TJ	Junction Temperature Under B	ias		+150	°C
TL	Junction Lead Temperature (S	oldering, 10 Seconds)		+260	°C
		SOT-23		200	
P	Dewer Dissignation at + 95%	SC70-5		150	
PD	Power Dissipation at +85°C	MicroPak-6		130	mW
		MicroPak2-6		120	
FOD	Human Body Model, JESD22-A	\114		4000	Ň
ESD	Charged Device Model, JESD2	2-C101		2000	V

Recommended Operating Conditions

The Recommended Operating Conditions table defines the conditions for actual device operation. Recommended operating conditions are specified to ensure optimal performance to the datasheet specifications. Fairchild does not recommend exceeding them or designing to Absolute Maximum Ratings.

Symbol	Parameter	Conditions	Min.	Max.	Unit	
V	Supply Voltage Operating		1.65	5.50	V	
V _{cc}	Supply Voltage Data Retention		1.50	5.50	v	
V _{IN}	Input Voltage		0	5.5	V	
Vout	Output Voltage		0	Vcc	V	
T _A	Operating Temperature		-40	+85	°C	
		V _{CC} at 1.8V, 2.5V ± 0.2V	0	20	< $>$	
t _r , t _f	Input Rise and Fall Times	V _{CC} at 3.3V ± 0.3V	0	10	ns/V	
		V _{CC} at 5.0V ± 0.5V	0	5		
	SOT-23	SOT-23		300		
0	The med Desistence	SC70-5		425		
θ_{JA}	Thermal Resistance	MicroPak-6		500	°C/W	
		MicroPak2-6		560	1	

Note:

1. Unused inputs must be held HIGH or LOW. They may not float.

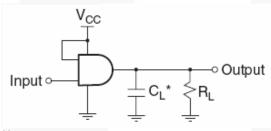
Currench e l		V	Conditions	T _A =25°C			T _A =-40 to +85°C		l lucito
Symbol Para	Parameter	V _{cc}	Conditions	Min.	Тур.	Max.	Min.	Max.	Units
	HIGH Level Input	1.65 to 1.95		0.75V _{CC}			$0.75V_{CC}$		
V _{IH}	Voltage	2.30 to 5.50		$0.70V_{CC}$			$0.70V_{CC}$		V
N/	LOW Level Input	1.65 to 1.95				$0.25V_{CC}$		$0.25V_{CC}$	V
VIL	Voltage	2.30 to 5.50				$0.30V_{CC}$		0.30V _{CC}	v
		1.65		1.55	1.65		1.55		
		1.80		1.70	1.80		1.70		
		2.30	V _{IN} =V _{IH} , I _{OH} =-100µA	2.20	2.30		2.20		
		3.00		2.90	3.00		2.90		
	HIGH Level	4.50		4.40	4.50		4.40		V
V _{OH}	Output Voltage	1.65	I _{OH} =-4mA	1.29	1.52		1.29		
		2.30	I _{OH} =-8mA	1.90	2.15		1.90		
		3.00	I _{OH} =-16mA	2.50	2.80		2.40		
		3.00	I _{OH} =-24mA	2.40	2.68		2.30		
		4.50	I _{OH} =-32mA	3.90	4.20		3.80		
		1.65			0.00	0.10		0.10	
		1.80			0.00	0.10		0.10	
		2.30	V _{IN} =V _{IL} , I _{OL} =100µA		0.00	0.10		0.10	
		3.00			0.00	0.10		0.10	
	LOW Level	4.50			0.00	0.10		0.10	V
V_{OL}	Output Voltage	1.65	I _{OL} =4mA		0.80	0.24		0.24	
		2.30	I _{OL} =8mA		0.10	0.30		0.30	
		3.00	I _{OL} =16mA		0.15	0.40		0.40	
		3.00	I _{OL} =24mA		0.22	0.55		0.55	
		4.50	I _{OL} =32mA		0.22	0.55		0.55	
l _{IN}	Input Leakage Current	0 to 5.5	V _{IN} =5.5V, GND			±1		±10	μA
I _{OFF}	Power Off Leakage Current	0	V_{IN} or V_{OUT} =5.5V			1		10	μA
Icc	Quiescent Supply Current	1.65 to 5.50	V _{IN} =5.5V, GND			2		20	μA

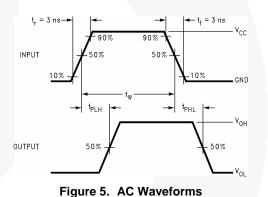
AC Electrical Characteristics

Symbol Parameter		V _{cc}	Conditions	Т	₄=25°C		T _A =-40	to +85°C	Units	Figure									
Symbol	Falameter	V CC	Conditions	Min.	Тур.	Max.	Min.	Max.	Units	rigure									
		1.65		2.0	6.3	12.0	2.0	12.7											
		1.80		2.0	5.2	10.0	2.0	10.5											
		2.50 ± 0.20	C _L =15pF, R _L =1MΩ C _L =50pF, R _L =500Ω										0.8	3.4	7.0	0.8	7.5		
t_{PLH},t_{PHL}	H, tPHL Propagation Delay	3.30 ± 0.30											0.5	2.6	4.7	0.5	5.0	ns	Figure 4 Figure 5
		5.00 ± 0.50			0.5	2.2	4.1	0.5	4.4		g								
		3.30 ± 0.30		1.5	3.3	5.2	1.5	5.5											
		5.00 ± 0.50		0.8	2.7	4.5	0.8	4.8											
C _{IN}	Input Capacitance	0.00			4				pF										
6	Power Dissipation	3.30			20			ъĘ	F inan 0										
CPD	C _{PD} Capacitance ⁽²⁾	5.00			25				pF	Figure 6									

Note:

 C_{PD} is defined as the value of the internal equivalent capacitance which is derived from dynamic operating current consumption (I_{CCD}) at no output lading and operating at 50% duty cycle. C_{PD} is related to I_{CCD} dynamic operating current by the expression: I_{CCD}=(C_{PD})(V_{CC})(f_{IN})+(I_{CC}static).

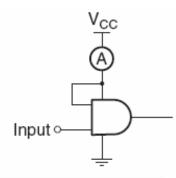




Notes:

- 3. C_L includes load and stray capacitance.
- 4. Input PRR=1.0MHz; tw500ns.

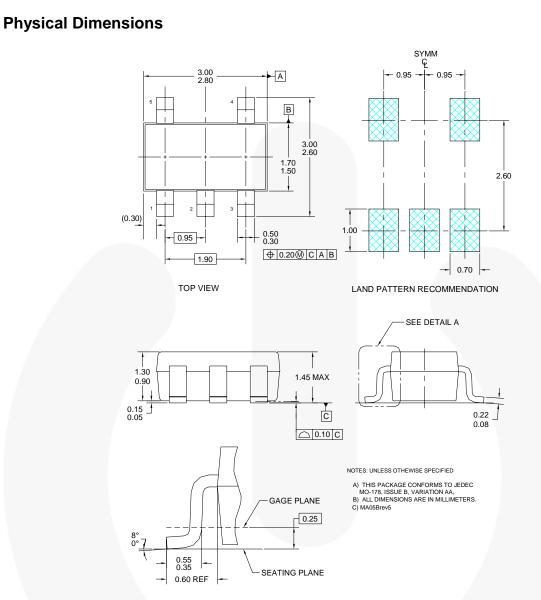
Figure 4. AC Test Circuit

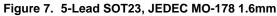


Note:

5. Input=AC Waveform; t_r=t_f=1.8ns; PRR=10MHz; Duty Cycle=50%.

Figure 6. I_{CCD} Test Circuit



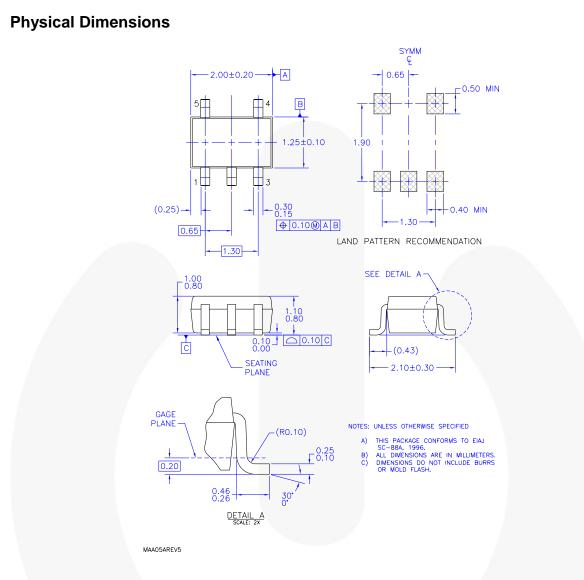


Always visit Fairchild Semiconductor's online packaging area for the most recent package drawings: <u>http://www.fairchildsemi.com/packaging/</u>.

Tape and Reel Specifications

Please visit Fairchild Semiconductor's online packaging area for the most recent tape and reel specifications: <u>http://www.fairchildsemi.com/packaging/SOT23-5L_tr.pdf</u>.

Package Designator	Tape Section	Cavity Number	Cavity Status	Cover Type Status
	Leader (Start End)	125 (Typical)	Empty	Sealed
M5X	Carrier	3000	Filled	Sealed
	Trailer (Hub End)	75 (Typical)	Empty	Sealed



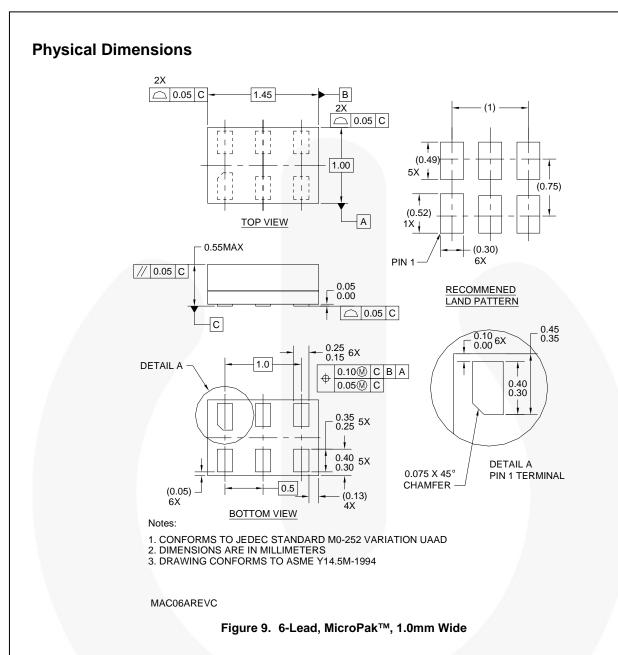


Always visit Fairchild Semiconductor's online packaging area for the most recent package drawings: <u>http://www.fairchildsemi.com/packaging/</u>.

Tape and Reel Specifications

Please visit Fairchild Semiconductor's online packaging area for the most recent tape and reel specifications: <u>http://www.fairchildsemi.com/products/analog/pdf/sc70-5_tr.pdf</u>.

Package Designator	Tape Section	Cavity Number	Cavity Status	Cover Type Status
	Leader (Start End)	125 (Typical)	Empty	Sealed
P5X	Carrier	3000	Filled	Sealed
	Trailer (Hub End)	75 (Typical)	Empty	Sealed

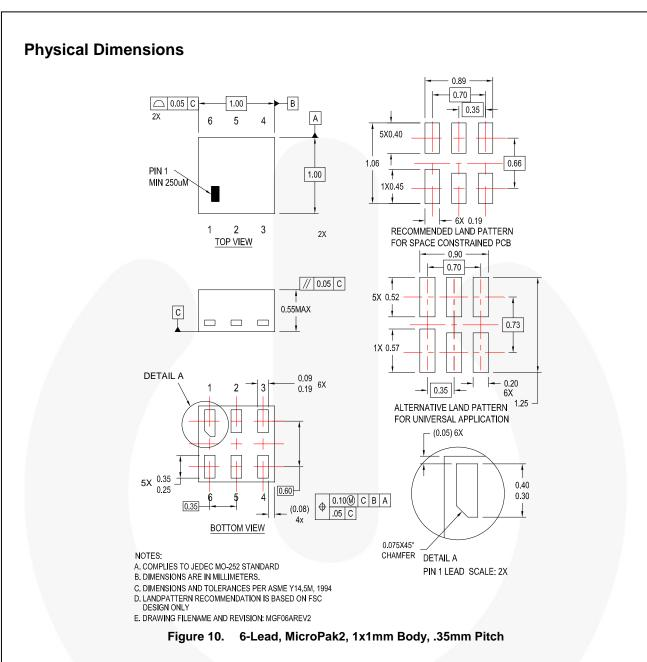


Always visit Fairchild Semiconductor's online packaging area for the most recent package drawings: <u>http://www.fairchildsemi.com/packaging/</u>.

Tape and Reel Specifications

Please visit Fairchild Semiconductor's online packaging area for the most recent tape and reel specifications: <u>http://www.fairchildsemi.com/products/logic/pdf/micropak_tr.pdf</u>.

Package Designator	Tape Section	Cavity Number	Cavity Status	Cover Type Status
	Leader (Start End)	125 (Typical)	Empty	Sealed
L6X	Carrier	5000	Filled	Sealed
	Trailer (Hub End)	75 (Typical)	Empty	Sealed



Always visit Fairchild Semiconductor's online packaging area for the most recent package drawings: http://www.fairchildsemi.com/packaging/.

Tape and Reel Specification

Please visit Fairchild Semiconductor's online packaging area for the most recent tape and reel specifications: <u>http://www.fairchildsemi.com/packaging/MicroPAK2_6L_tr.pdf</u>.

Package Designator	Tape Section	Cavity Number	Cavity Status	Cover Type Status
	Leader (Start End)	125 (Typical)	Empty	Sealed
FHX	Carrier	5000	Filled	Sealed
	Trailer (Hub End)	75 (Typical)	Empty	Sealed



TRADEMARKS

The following includes registered and unregistered trademarks and service marks, owned by Fairchild Semiconductor and/or its global subsidiaries, and is not intended to be an exhaustive list of all such trademarks

CorePLUS™ Global Power Resource SM CFET [®] CorePOWER™ Green FPS™ OS™ CROSSVOLT™ Green FPS™ e-Series™ Quiet Seri CTL™ Grax™ RapidCor Current Transfer Logic™ GTO™ OT EcoSPARK [®] IntelliMAX™ Saving ou EfficientMax™ ISOPLANAR™ SignaWis EfficientMax™ MegaBuck™ SignaWis EXWTCH™ MegaBuck™ SignaWis Fireform SignaWis Som State Fireform State	nch®
CorePLUS™ Global Power Resource SM CFET [®] CorePOWER™ Green FPS™ OS™ CROSSVOLT™ Green FPS™ e-Series™ Quiet Seri CTL™ Grax™ RapidCor Current Transfer Logic™ GTO™ OT EcoSPARK [®] IntelliMAX™ Saving ou EfficientMax™ ISOPLANAR™ SignaWis EfficientMax™ MegaBuck™ SignaWis EXWTCH™ MegaBuck™ SignaWis Fireform SignaWis Som State Fireform State	M
CorePLDS [™] Global Power Resource GFE1 CorePOWER™ Green FPS™ QS™ CROSSVOLT™ Green FPS™ e-Series™ Quiet Seri CTL™ Grax™ RapidCor Current Transfer Logic™ GTO™ Orm EcoSPARK [®] IntelliMAX™ Saving ou EfficientMax™ ISOPLANAR™ SignalWis EZSWTCH™ MegaBuck™ SignalWis F™ MICROCOUPLER™ SmartMax F™ MicroFET™ SPM® F™ MicroFET™ SUperSOT Fairchild® MotionMax™ SuperSOT FACT Quiet Series™ OPTOLOGIC® SuperSOT FACT OPTOPLANAR® SuperSOT FAST® © SuperSOT FAST® © SuperSOT	able Active Droop™
CorePOWER™ Green FPS™ QS™ CROSSVOLT™ Green FPS™ e-Series™ Quiet Series™ CTL™ Gmax™ RapidCor Current Transfer Logic™ GTO™ OTM EcoSPARK® IntelliMAX™ Saving ou EfficientMax™ ISOPLANAR™ SignalWis EZSWITCH™* MegaBuck™ SignalWis MicroPak™ MicroPak™ STEALTH F® MicroPak™ STEALTH Fairchild® MotionMax™ SuperSOT FACT Quiet Series™ OPTOPLANAR® SuperSOT FACT OPTOPLANAR® SuperSOT FAST® © SuperSOT	
CTLTM Gmax™ RapidCor Current Transfer Logic™ GTO™ OT EcoSPARK® IntelliMAX™ Saving ou EfficientMax™ ISOPLANAR™ SignalWis EZSWTCH™# MegaBuck™ SignalWis EZSWTCH™# MICROCOUPLER™ SmartMas MicroFET™ SMARTS F® MicroPak™ STEALTH MillerDrive™ SuperSOT FACT Quiet Series™ OPTOLOGIC® SuperSOT FACT® OPTOPLANAR® SuperSOT FAST® SyncFET	
Current Transfer Logic™ GTO™ OT EcoSPARK® IntelliMAX™ Saving ou EfficientMax™ ISOPLANAR™ SignalWis EZSWITCH™ MegaBuck™ SignalWis EZSWITCH™ MICROCOUPLER™ SmartMax MicroFET™ SMART 3 F® MicroPak™ STEALTH MillerDrive™ SuperFET Fairchild® MotionAs™ SuperFET Fairchild Semiconductor® Motion-SPM™ SuperSOT FACT Quiet Series™ OPTOLOGIC® SuperSOT FACT® OPTOPLANAR® SuperSOT FAST® SupreMO	BS™
EcoSPARK [®] IntelliMAX [™] Saving ou EfficientMax ^{™M} ISOPLANAR ^{™M} SignaWis EZSWITCH ^{™M} MicroPat ^{™M} SignaWis Image: SignaWis MicroPetr ^{™M} SmartMax Image: SignaWis MicroPetr ^{™M} SmartMax Image: SignaWis MicroPetr ^{™M} SMart 3 Image: SignaWis MicroPetr ^{™M} SMart 3 Image: SignaWis MicroPat [™] StealTh Image: SignaWis MicroPat [™] StealTh Image: SignaWis MicroPat [™] StealTh Image: SignaWis MicroPat [™] SuperFet Fairchild [®] MotionAst [™] SuperSOT FACT Quiet Series [™] OPTOLOGIC [®] SuperSOT FACT [®] OPTOPLANAR [®] SuperSOT FAST [®] [®] SuperSOT	ígure™
EfficientMax™ ISOPLANAR™ Saving 0. EZSWITCH™* MegaBuck™ SignalWis MICROCOUPLER™ SmartMax MicroFET™ SMARTS MicroPak™ STEALTH Fairchild® MotionAax™ Motion-SPM™ SuperSOT FACT® OPTOLOGIC® SuperSOT SuperSOT FAST® © SuperSOT SuperSOT FastyCore™ SyncFET	
FETBench™ PDP SPM™ Sync-Lod FlashWriter®* Power-SPM™ SSYST	τμ ΤΑRTTM TM TM TM_8 TM_8 STM M TM_8 STM M M TM

DISCLAIMER

FAIRCHILD SEMICONDUCTOR RESERVES THE RIGHT TO MAKE CHANGES WITHOUT FURTHER NOTICE TO ANY PRODUCTS HEREIN TO IMPROVE RELIABILITY, FUNCTION, OR DESIGN. FAIRCHILD DOES NOT ASSUME ANY LIABILITY ARISING OUT OF THE APPLICATION OR USE OF ANY PRODUCT OR CIRCUIT DESCRIBED HEREIN; NEITHER DOES IT CONVEY ANY LICENSE UNDER ITS PATENT RIGHTS, NOR THE RIGHTS OF OTHERS. THESE SPECIFICATIONS DO NOT EXPAND THE TERMS OF FAIRCHILD'S WORLDWIDE TERMS AND CONDITIONS, SPECIFICALLY THE WARRANTY THEREIN, WHICH COVERS THESE PRODUCTS.

LIFE SUPPORT POLICY

FAIRCHILD'S PRODUCTS ARE NOT AUTHORIZED FOR USE AS CRITICAL COMPONENTS IN LIFE SUPPORT DEVICES OR SYSTEMS WITHOUT THE EXPRESS WRITTEN APPROVAL OF FAIRCHILD SEMICONDUCTOR CORPORATION.

As used herein:

- 1. Life support devices or systems are devices or systems which, (a) are intended for surgical implant into the body or (b) support or sustain life, and (c) whose failure to perform when properly used in accordance with instructions for use provided in the labeling, can be reasonably expected to result in a significant injury of the user
- 2. A critical component in any component of a life support, device, or system whose failure to perform can be reasonably expected to cause the failure of the life support device or system, or to affect its safety or effectiveness.

ANTI-COUNTERFEITING POLICY

Fairchild Semiconductor Corporation's Anti-Counterfeiting Policy. Fairchild's Anti-Counterfeiting Policy is also stated on our external website, www.fairchildsemi.com, under Sales Support.

Counterfeiting of semiconductor parts is a growing problem in the industry. All manufacturers of semiconductor products are experiencing counterfeiting of their parts. Customers who inadvertently purchase counterfeit parts experience many problems such as loss of brand reputation, substandard performance, failed applications, and increased cost of production and manufacturing delays. Fairchild is taking strong measures to protect ourselves and our customers from the proliferation of counterfeit parts. Fairchild strongly encourages customers to purchase Fairchild parts either directly from Fairchild or from Authorized Fairchild Distributors who are listed by country on our web page cited above. Products customers buy either from Fairchild directly or from Authorized Fairchild Distributors are genuine parts, have full traceability, meet Fairchild's quality standards for handling and storage and provide access to Fairchild's full range of up-to-date technical and product information. Fairchild and our Authorized Distributors will stand behind all warranties and will appropriately address any warranty issues that may arise. Fairchild will not provide any warranty coverage or other assistance for parts bought from Unauthorized Sources. Fairchild is committed to combat this global problem and encourage our customers to do their part in stopping this practice by buying direct or from authorized distributors.

Datasheet Identification	Product Status	Definition
Advance Information	Formative / In Design	Datasheet contains the design specifications for product development. Specifications may change in any manner without notice.
Preliminary	First Production	Datasheet contains preliminary data; supplementary data will be published at a later date. Fairchild Semiconductor reserves the right to make changes at any time without notice to improve design.
No Identification Needed	Full Production	Datasheet contains final specifications. Fairchild Semiconductor reserves the right to make changes at any time without notice to improve the design.
Obsolete	Not In Production	Datasheet contains specifications on a product that is discontinued by Fairchild Semiconductor. The datasheet is for reference information only.

Rev. 142

The Power Franchise®

p wer TinyBoost™ TinyBuck™ TinyCalc™ TinyLogic® TINYOPTO™ TinyPower™ TinyPWM™ TinyWire™ TriFault Detect™ TRUECURRENT*** µSerDes™

LIHC Ultra FRFET™ UniFET™ VCXTM VisualMax™ XS™

ON Semiconductor and are trademarks of Semiconductor Components Industries, LLC dba ON Semiconductor or its subsidiaries in the United States and/or other countries. ON Semiconductor owns the rights to a number of patents, trademarks, copyrights, trade secrets, and other intellectual property. A listing of ON Semiconductor's product/patent coverage may be accessed at <u>www.onsemi.com/site/pdf/Patent-Marking.pdf</u>. ON Semiconductor reserves the right to make changes without further notice to any products herein. ON Semiconductor makes no warranty, representation or guarantee regarding the suitability of its products for any particular purpose, nor does ON Semiconductor assume any liability arising out of the application or use of any product or circuit, and specifically disclaims any and all liability, including without limitation special, consequential or incidental damages. Buyer is responsible for its products and applications using ON Semiconductor products, including compliance with all laws, regulations and safety requirements or standards, regardless of any support or applications information provided by ON Semiconductor. "Typical" parameters which may be provided in ON Semiconductor data sheets and/or specifications can and do vary in different applications and actual performance may vary over time. All operating parameters, including "Typicals" must be validated for each customer application by customer's technical experts. ON Semiconductor does not convey any license under its patent rights of others. ON Semiconductor products are not designed, intended, or authorized for use as a critical component in life support systems or any FDA Class 3 medical devices or medical devices with a same or similar classification in a foreign jurisdiction or any devices intended for implantation in the human body. Should Buyer purchase or use ON Semiconductor haves against all claims, costs, damages, and expenses, and reasonable attorney fees arising out of, directly ori indirectly, any claim of personal injury or death

PUBLICATION ORDERING INFORMATION

LITERATURE FULFILLMENT:

Literature Distribution Center for ON Semiconductor 19521 E. 32nd Pkwy, Aurora, Colorado 80011 USA Phone: 303-675-2175 or 800-344-3860 Toll Free USA/Canada Fax: 303-675-2176 or 800-344-3867 Toll Free USA/Canada Email: orderlit@onsemi.com N. American Technical Support: 800–282–9855 Toll Free USA/Canada Europe, Middle East and Africa Technical Support: Phone: 421 33 790 2910

Japan Customer Focus Center Phone: 81-3-5817-1050 ON Semiconductor Website: www.onsemi.com

Order Literature: http://www.onsemi.com/orderlit

For additional information, please contact your local Sales Representative

© Semiconductor Components Industries, LLC