


## 170 Vdc • Current-Limiting • 1-125 A



pertise Applied Answers Delivered





## **Description**

Littelfuse TLS Series fuses are designed specifically for the protection of telecommunications equipment. TLS fuses have been engineered to operate up to 170 Vdc to provide current-limiting short-circuit protection for cables and components found in the DC power distribution circuits of telecommunications systems. The compact design and multiple mounting configurations of the TLS series allow it to be used in a variety of applications.

### **Features**

- 170 Vdc rating
- Current-limiting
- 1 to 125 amperes rating
- Multiple mounting configurations Cartridge, Vertical, Leaded, Bolt-In, or Solder type. See dimensions on page 2 for mounting style details.
- RoHS Compliant

#### Web Resources

For additional information, visit: littelfuse.com/tls

## **Recommended Fuse Holders**

LFTD series disconnect switches

LFT30060 for TLS series cartridge style fuse

Contact factory for more information.

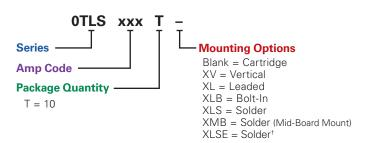
## **Specifications**

Voltage Rating	170 Vdc
Ampere Range	1 – 125 A
Interrupting Rating	100 kA
Approvals	UL Recognized (File: E71611)
Construction	Body: Glass melamine
	Caps: Silver-plated brass
Environmental	RoHS Compliant, Lead (Pb) Free

## **Ordering Information**

AMPERE RATINGS								
1	6	25	50	90				
2	10	30	60	100				
3	15	35	70	110*				
5	20	40	80	125*				

\*Available in standard cartridge and LSE solder only.



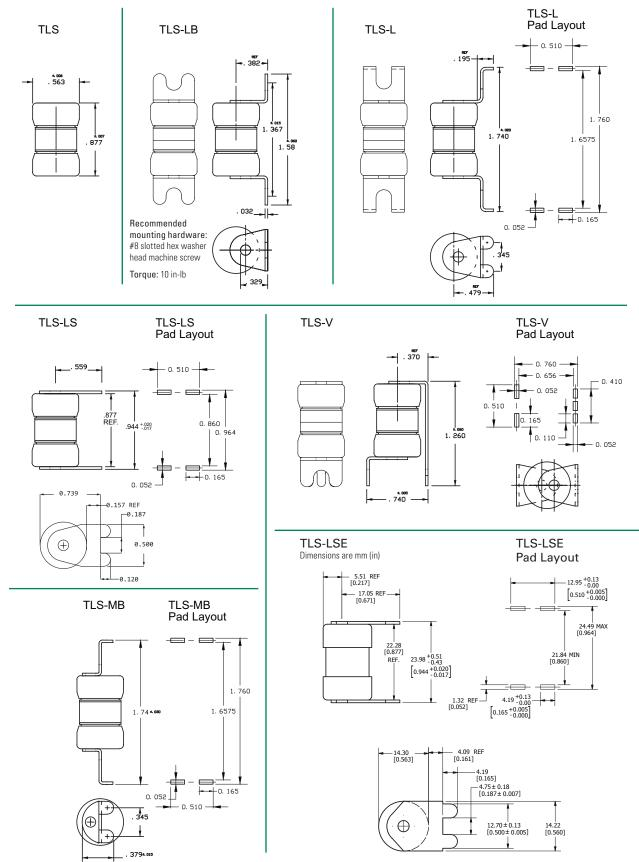
SERIES	AMP	MOUNTING METHOD	MOUNTING SUFFIX	CATALOG NUMBER	ORDERING NUMBER	FUSE LABEL ID
TLS	6	Cartridge	-	TLS006	OTLSOO6.T	TLS 6A
TLS	15	Vertical	V	TLS015V	OTLS015.TXV	TLS 15A-V
TLS	35	Leaded	L	TLS035L	OTLS035.TXL	TLS 35A-L
TLS	50	Bolt-In	LB	TLS050LB	OTLS050.TXLB	TLS 50A-LB
TLS	80	Solder	LS	TLS080LS	OTLS080.TXLS	TLS 80A-LS
TLS	125	Solder	LSE	TLS125LSE	OTLS125.TXLSE	TLS 125A-LSE
TLS	100	Solder	MB	TLS100MB	0TLS100.TXMB	TLS 100A-MB

<sup>†</sup>Option is available for 35-125A only



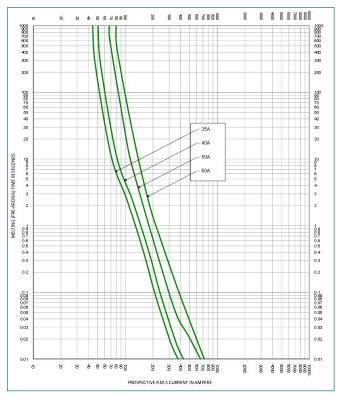
# TLS SERIES TELECOM POWER FUSE

## **Dimensions Inches**

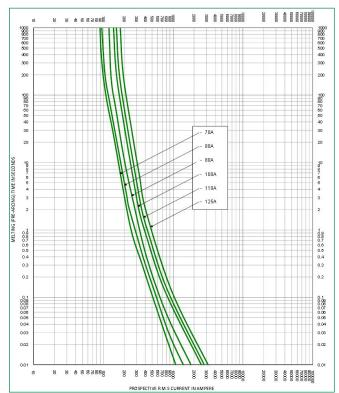




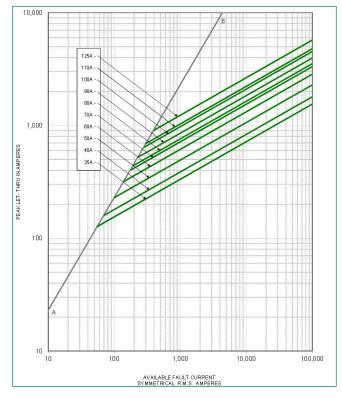
### **TLS Time-Current Curve 35-60A**



#### **TLS Time-Current Curve 70-125A**



## **TLS Peak Let-Thru Curve**



**Disclaimer Notice** - Information furnished is believed to be accurate and reliable. However, users should independently evaluate the suitability of and test each product selected for their own applications. Littelfuse products are not designed for, and may not be used in, all applications. Read complete Disclaimer Notice at www.littelfuse.com/product-disclaimer.