

## **Technical Data Sheet**

# 0603 Package Chip LED (0.8mm Height)

### 19-21/BHC-AN1P2/3T

#### **Features**

- Package in 8mm tape on 7" diameter reel.
- Compatible with automatic placement equipment.
- Compatible with infrared and vapor phase reflow solder process.
- Mono-color type.
- Pb-free.
- The product itself will remain within ROHS complaint version.

### **Descriptions**

- The 19-21 SMD Taping is much smaller than lead frame type components, thus enable smaller board size, higher packing density, reduced storage space and finally smaller equipment to be obtained.
- Besides, lightweight makes them ideal for miniature applications. etc.

#### **Applications**

- Automotive: backlighting in dashboard and switch.
- Telecommunication: indicator and backlighting in telephone and fax.
- Flat backlight for LCD, switch and symbol.
- General use.
- Indoor signboard use.

#### **Device Selection Guide**

| D (N               |          |                      |             |
|--------------------|----------|----------------------|-------------|
| Part No.           | Material | <b>Emitted Color</b> | Lens Color  |
| 19-21/BHC-AN1P2/3T | InGaN    | Blue                 | Water Clear |

Everlight Electronics Co., Ltd. Device No.: SZDSE-191-B11 Prepared date: 20-Aug-2005

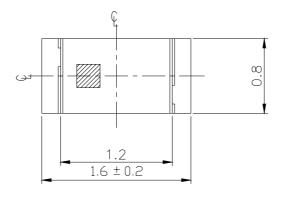
http://www.everlight.com

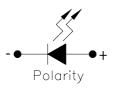
Prepared by: Meng Yali

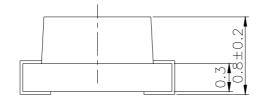
Page: 1 of 10

Rev.1

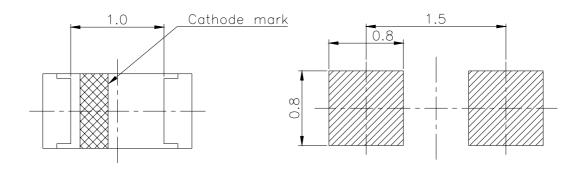
## **Package Outline Dimensions**







For reflow soldering (Propose)



**Note:** The tolerances unless mentioned is  $\pm 0.1$ mm, Unit = mm

Everlight Electronics Co., Ltd. Device No. :SZDSE-191-B11

http://www.everlight.com Prepared date:20-Aug-2005 Rev.1

Page: 2 of 10

Prepared by: Meng Yali



# **Absolute Maximum Ratings (Ta=25℃)**

| Parameter                              | Symbol            | Rating              | Unit                    |
|--|-------------------|---------------------|-------------------------|
| Reverse Voltage                        | $V_R$             | 5                   | V                       |
| Forward Current                        | $I_{\mathrm{F}}$  | 25                  | mA                      |
| Operating Temperature                  | Topr              | -40 ~ +85           | $^{\circ}\! \mathbb{C}$ |
| Storage Temperature                    | Tstg              | -40 ~ +90           | $^{\circ}$ C            |
| Soldering Temperature                  | Tsol              | 260 (for 5 seconds) | $^{\circ}$              |
| Electrostatic Discharge                | ESD               | 150                 | V                       |
| Power Dissipation                      | Pd                | 110                 | mW                      |
| Peak Forward Current (Duty 1/10 @1KHz) | $I_{\mathrm{FP}}$ | 100                 | mA                      |

## **Electro-Optical Characteristics (Ta=25°C)**

| Parameter                    | Symbol              | Min.  | Тур. | Max.  | Unit    | Condition            |  |
|------------------------------|---------------------|-------|------|-------|---------|----------------------|--|
| Luminous Intensity           | $I_V$               | 25.0  |      | 80.0  | mcd     |                      |  |
| Peak Wavelength              | λp                  |       | 468  |       | nm      |                      |  |
| Dominant<br>Wavelength       | λd                  | 464.5 |      | 476.5 | nm      | I 20 A               |  |
| Spectrum Radiation Bandwidth | $\triangle \lambda$ |       | 35   |       | nm      | I <sub>F</sub> =20mA |  |
| Viewing Angle                | 2 \theta 1/2        |       | 100  |       | deg     |                      |  |
| Forward Voltage              | $V_{\rm F}$         | 2.7   | 3.3  | 3.7   | V       |                      |  |
| Reverse Current              | $I_R$               |       |      | 50    | $\mu$ A | V <sub>R</sub> =5V   |  |

#### **Notes:**

- 1.Tolerance of Luminous Intensity ±10%
- 2.Tolerance of Dominant Wavelength ±1nm
- 3.Tolerance of Forward Voltage ±0.1V

Everlight Electronics Co., Ltd. http://www.everlight.com Rev.1 Page: 3 of 10

Device No. :SZDSE-191-B11 Prepared date:20-Aug-2005 Prepared by: Meng Yali

## Bin Range Of Dom. Wavelength

|  | Group | Bin   | Min   | Max   | Unit | Condition            |
|--|-------|-------|-------|-------|------|----------------------|
|  | A9    | 464.5 | 467.5 |       |      |                      |
|  | A     | A10   | 467.5 | 470.5 | nm   | I <sub>F</sub> =20mA |
|  |       | A11   | 470.5 | 473.5 |      |                      |
|  |       | A12   | 473.5 | 476.5 |      |                      |

### **Bin Range Of Luminous Intensity**

| Bin | Min  | Max  | Unit | Condition         |  |
|-----|------|------|------|-------------------|--|
| N1  | 28.5 | 36.0 |      |                   |  |
| N2  | 35.0 | 45.0 | ,    | 1 20 1            |  |
| P1  | 45.0 | 57.0 | mcd  | $I_F=20\text{mA}$ |  |
| P2  | 57.0 | 72.0 |      |                   |  |

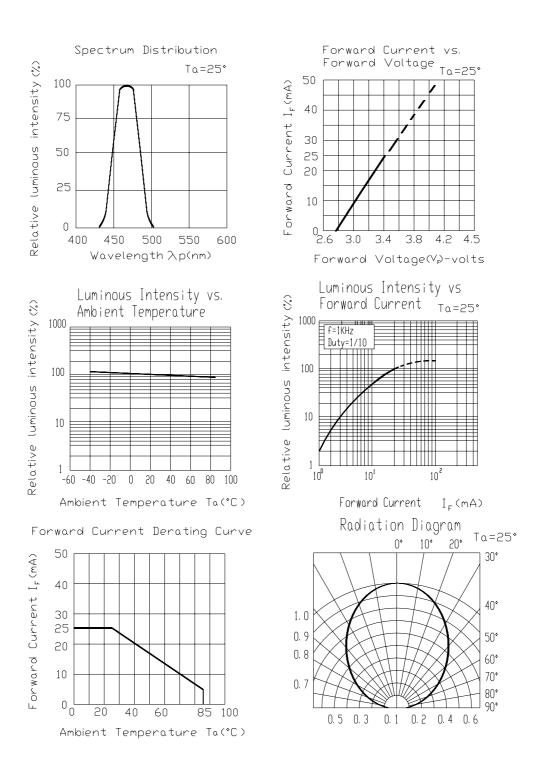
#### **Notes:**

- 1.Tolerance of Luminous Intensity ±10%
- 2.Tolerance of Dominant Wavelength ±1nm
- 3.Tolerance of Forward Voltage ±0.1V

Everlight Electronics Co., Ltd. http://www.everlight.com Rev.1 Page: 4 of 10

Device No. :SZDSE-191-B11 Prepared date:20-Aug-2005 Prepared by: Meng Yali

## **Typical Electro-Optical Characteristics Curves**



Device No.: SZDSE-191-B11

Prepared date: 20-Aug-2005

Prepared by: Meng Yali

Rev.1

#### Label explanation

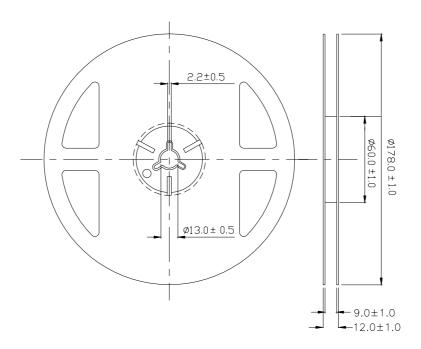
**CAT: Luminous Intensity Rank** 

**HUE: Dom. Wavelength Rank** 

**REF: Forward Voltage Rank** 



#### **Reel Dimensions**



**Note:** The tolerances unless mentioned is  $\pm 0.1$ mm, Unit = mm

Everlight Electronics Co., Ltd. Device No.: SZDSE-191-B11

http://www.everlight.com

Prepared date:20-Aug-2005

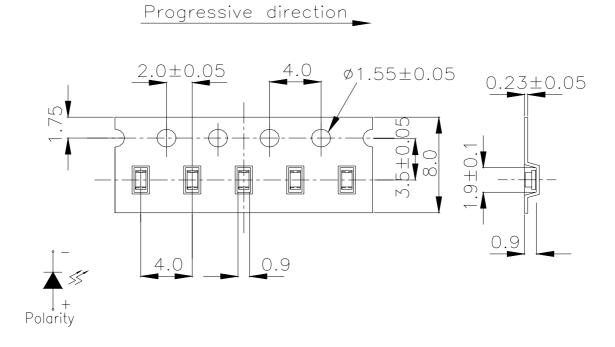
Rev.1

Page: 6 of 10

Prepared by: Meng Yali

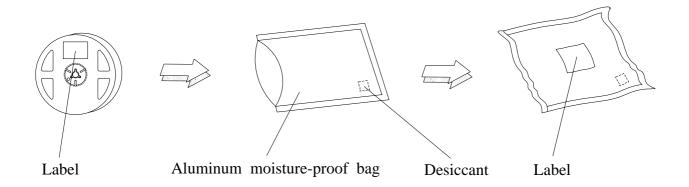


## Carrier Tape Dimensions: Loaded quantity 3000 PCS per reel



**Note:** The tolerances unless mentioned is  $\pm 0.1$ mm, Unit = mm

#### **Moisture Resistant Packaging**



Everlight Electronics Co., Ltd. Device No. :SZDSE-191-B11

http://www.everlight.com

Prepared date:20-Aug-2005

Rev.1

Page: 7 of 10

Prepared by: Meng Yali



## **Reliability Test Items And Conditions**

The reliability of products shall be satisfied with items listed below.

Confidence level: 90%

LTPD: 10%

| No. | Items                               | Test Condition  | ondition Test<br>Hours/Cycles |         | Ac/Re |
|-----|-------------------------------------|---|-------------------------------|---------|-------|
| 1   | Reflow Soldering                    | Temp. : 260°C±5°C<br>5 sec.   | 6 Min.                        | 22 Pcs. | 0/1   |
| 2   | Temperature Cycle                   | $H: +100^{\circ}\mathbb{C}$ 15min<br>$\int$ 5 min<br>$L: -40^{\circ}\mathbb{C}$ 15min | 300 Cycles                    | 22 PCS. | 0/1   |
| 3   | Thermal Shock                       | H:+100°C 5min ∫ 10 sec L:-10°C 5min   | 300 Cycles                    | 22 PCS. | 0/1   |
| 4   | High Temperature<br>Storage         | Temp. : 100°C   | 1000 Hrs.                     | 22 PCS. | 0/1   |
| 5   | Low Temperature<br>Storage          | Temp. : -40°℃   | 1000 Hrs.                     | 22 PCS. | 0/1   |
| 6   | DC Operating Life                   | $I_F = 20 \text{ mA}$   | 1000 Hrs.                     | 22 PCS. | 0/1   |
| 7   | High Temperature /<br>High Humidity | 85°C/RH85%  | 1000 Hrs.                     | 22 PCS. | 0/1   |

Everlight Electronics Co., Ltd. http://www.everlight.com

Device No. :SZDSE-191-B11 Prepared date:20-Aug-2005 Prepared by: Meng Yali

Rev.1

Page: 8 of 10

#### **Precautions For Use**

1. Over-current-proof

Customer must apply resistors for protection , otherwise slight voltage shift will cause big current change ( Burn out will happen ).

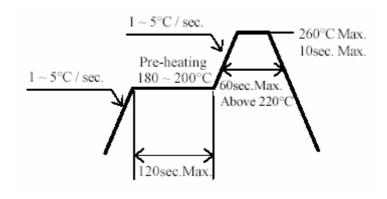
#### 2. Storage

- 2.1 Do not open moisture proof bag before the products are ready to use.
- 2.2 Before opening the package, the LEDs should be kept at 30°C or less and 90%RH or less.
- 2.3 The LEDs should be used within a year.
- 2.4 After opening the package, the LEDs should be kept at  $30^{\circ}$ C or less and 60%RH or less.
- 2.5 The LEDs should be used within 168 hours (7 days) after opening the package.
- 2.6 If the moisture absorbent material (silica gel) has faded away or the LEDs have exceeded the storage time, baking treatment should be performed using the following conditions.

  Baking treatment: 60±5°C for 24 hours.

#### 3. Soldering Condition

3.1 Pb-free solder temperature profile



- 3.2 Reflow soldering should not be done more than two times.
- 3.3 When soldering, do not put stress on the LEDs during heating.
- 3.4 After soldering, do not warp the circuit board.

#### 4. Soldering Iron

Each terminal is to go to the tip of soldering iron temperature less than  $350^{\circ}$ C for 3 seconds within once in less than the soldering iron capacity 25W. Leave two seconds and more intervals, and do soldering of each terminal. Be careful because the damage of the product is often started at the time of the hand solder.

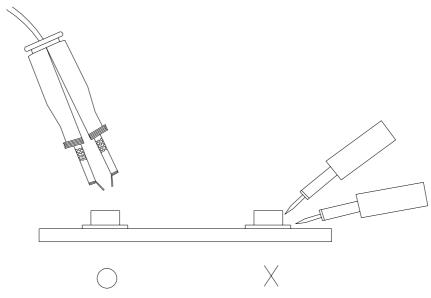
Everlight Electronics Co., Ltd. http://www.everlight.com Rev.1 Page: 9 of 10

Device No.: SZDSE-191-B11 Prepared date: 20-Aug-2005 Prepared by: Meng Yali



#### 5.Repairing

Repair should not be done after the LEDs have been soldered. When repairing is unavoidable, a double-head soldering iron should be used (as below figure). It should be confirmed beforehand whether the characteristics of the LEDs will or will not be damaged by repairing.



EVERLIGHT ELECTRONICS CO., LTD.

Office: No 25, Lane 76, Sec 3, Chung Yang Rd, Tucheng, Taipei 236, Taiwan, R.O.C Tel: 886-2-2267-2000, 2267-9936

Fax: 886-2267-6244, 2267-6189, 2267-6306

http://www.everlight.com

Everlight Electronics Co., Ltd. http://www.everlight.com Rev.1 Page: 10 of 10

Device No.: SZDSE-191-B11 Prepared date: 20-Aug-2005 Prepared by: Meng Yali