

GHTING

EVERLIGHT ELECTRONICS CO., LTD.

Technical Data Sheet

FOREVER

0603 Package Chip LED (0.4mm Height)

<u>19-117Z/BHC-YL2M2QY/3T</u>

Features

- Package in 8mm tape on 7" diameter reel.
- Compatible with automatic placement equipment.
- Compatible with infrared and vapor phase reflow solder process.
- Mono-color type.
- Pb-free.
- ESD Protection.
- The product itself will remain with in RoHS compliant version.

Descriptions

- The 19-117 SMD LED is much smaller than lead frame type components, thus enable smaller board size, higher packing density, reduced storage space and finally smaller equipment to be obtained.
- Besides, lightweight makes them ideal for miniature applications. etc.

Applications

- Backlighting in dashboard and switch.
- Telecommunication: indicator and backlighting in telephone and fax.
- Flat backlight for LCD, switch and symbol.
- General use.

Device Selection Guide

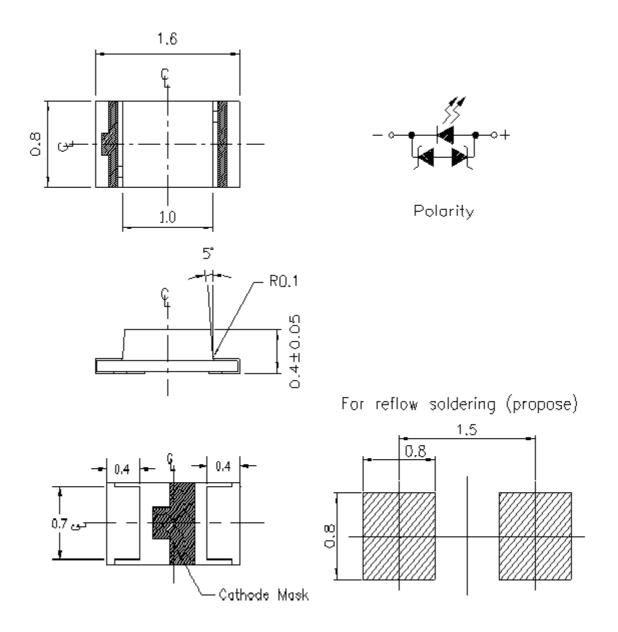
De #4 Ne	Chip	E	Resin Color	
Part No.	Material	Emitted Color		
19-117Z/BHC-YL2M2QY/3T	InGaN	Blue	Water Clear	





19-117Z/BHC-YL2M2QY/3T

Package Outline Dimensions



Note: The tolerances unless mentioned is ± 0.1 mm, Unit = mm

Everlight Electronics Co., Ltd. Device No: DSE-0003092 http://www.everlight.com Prepared date: 15-Jan-2010 Rev .1 Page: 2 of 10 Prepared by: Wang Jian

19-117Z/BHC-YL2M2QY/3T

Absolute Maximum Ratings (Ta=25°C)

	(====0)		
Parameter	Symbol	Rating	Unit
Reverse Voltage	V _R	5	V
Forward Current	$I_{\rm F}$	25	mA
Peak Forward Current (Duty 1/10 @1KHz)	I _{FP}	100	mA
Power Dissipation	P _d	95	mW
Electrostatic Discharge(HBM)	ESD	2000	V
Operating Temperature	Topr	-40 ~ +85	°C
Storage Temperature	Tstg	-40 ~ +90	°C
Soldering Temperature	Tsol	Reflow Soldering : 260 ^o Hand Soldering : 350 ^o	

Electro-Optical Characteristics (Ta=25°C)

Parameter	Symbol	Min.	Тур.	Max.	Unit	Condition
Luminous Intensity	I_v	14.5		28.5	mcd	
Viewing Angle	2 0 1/2		120		deg	
Peak Wavelength	λp		468		nm	
Dominant Wavelength	λd	470		475	nm	I _F =5mA
Spectrum Radiation Bandwidth	$ riangle \lambda$		25		nm	
Forward Voltage	V_{F}	2.70		3.20	V	
Reverse Current	I _R			50	μΑ	V _R =5V

Notes:

1.Tolerance of Luminous Intensity ±11%

- 2.Tolerance of Dominant Wavelength $\pm 1nm$
- 3.Tolerance of Forward Voltage ±0.05V



19-117Z/BHC-YL2M2QY/3T

Bin Range Of Dom. Wavelength

Groups	Bin	Min	Max	Unit	Condition
Y	Y	470.0	475.0	nm	$I_F = 5mA$

Bin Range Of Luminous Intensity

0				
Bin	Min	Max	Unit	Condition
L2	14.5	18.0		
M1	18.0	22.5	mcd	$I_F = 5mA$
M2	22.5	28.5		

Bin Range Of Luminous Voltage

Group	Bin	Min	Max	Unit	Condition
	29	2.70	2.80		
	30	2.80	2.90		
Q	31	2.90	3.00	V	$I_F = 5mA$
	32	3.00	3.10		
	33	3.10	3.20		

Notes:

1.Tolerance of Luminous Intensity ±11%

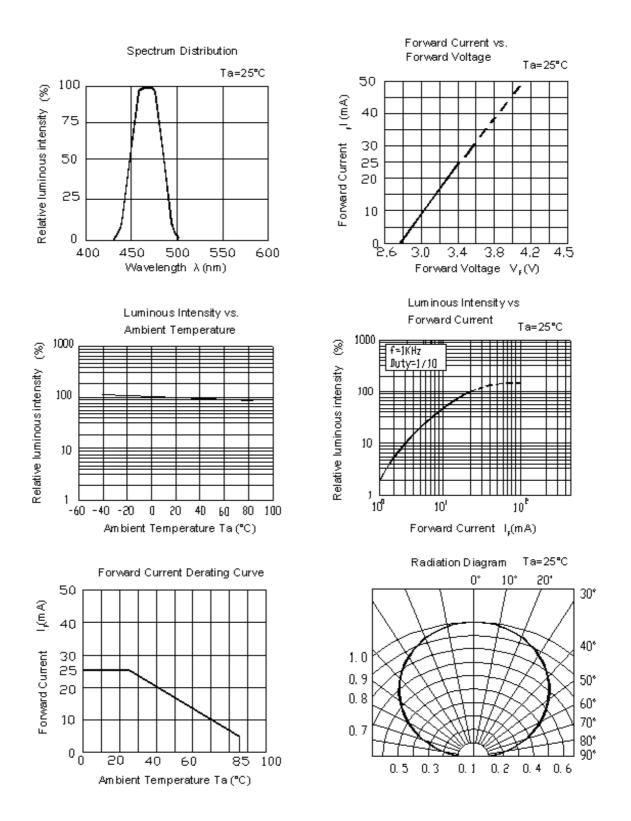
2.Tolerance of Dominant Wavelength ±1nm

3.Tolerance of Forward Voltage ±0.05V



19-117Z/BHC-YL2M2QY/3T

Typical Electro-Optical Characteristics Curves



Everlight Electronics Co., Ltd. Device No: DSE-0003092



19-117Z/BHC-YL2M2QY/3T

Label explanation

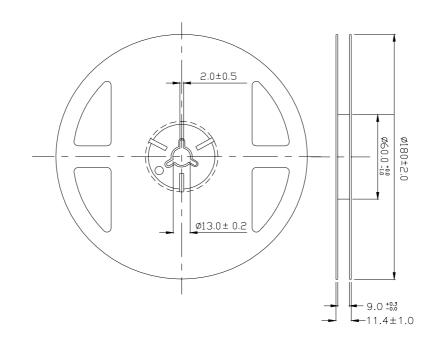
CAT: Luminous Intensity Rank

HUE: Dom. Wavelength Rank

REF: Forward Voltage Rank



Reel Dimensions

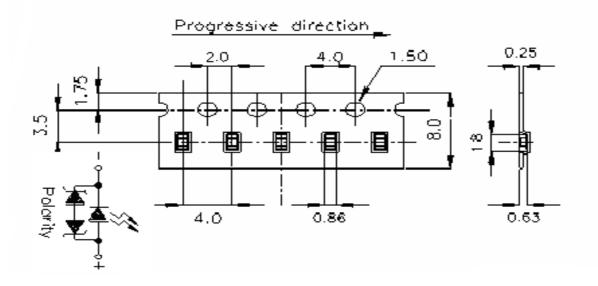


Note: The tolerances unless mentioned is ± 0.1 mm, Unit = mm



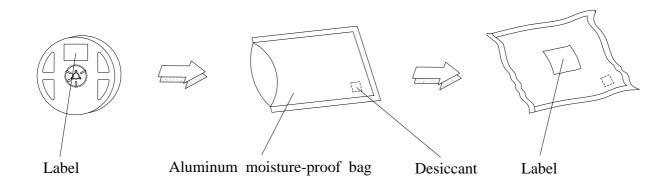
19-117Z/BHC-YL2M2QY/3T

Carrier Tape Dimensions: Loaded quantity 3000 PCS per reel



Note: The tolerances unless mentioned is ± 0.1 mm, Unit = mm

Moisture Resistant Packaging





<u>19-117Z/BHC-YL2M2QY/3T</u>

Reliability Test Items And Conditions

The reliability of products shall be satisfied with items listed below.

Confidence level : 90%

LTPD: 10%

No.	Items	Test Condition	Test Hours/Cycles	Sample Size	Ac/Re
1	Reflow Soldering	Temp. : 260°C±5°C Min. 5sec.	6 Min.	22 PCS.	0/1
2	Temperature Cycle	H : +100°C 15min $\int 5 \text{ min}$ L : -40°C 15min	300 Cycles	22 PCS.	0/1
3	Thermal Shock	H: +100°C 5min $\int 10 \sec$ L: -10°C 5min	300 Cycles	22 PCS.	0/1
4	High Temperature Storage	Temp. : 100°C	1000 Hrs.	22 PCS.	0/1
5	Low Temperature Storage	Temp. : -40°℃	1000 Hrs.	22 PCS.	0/1
6	DC Operating Life	$I_F = 20 \text{ mA}$	1000 Hrs.	22 PCS.	0/1
7	High Temperature / High Humidity	85℃/ 85%RH	1000 Hrs.	22 PCS.	0/1

19-117Z/BHC-YL2M2QY/3T

Precautions For Use

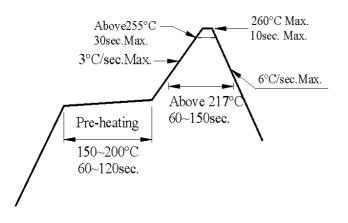
1. Over-current-proof

Customer must apply resistors for protection, otherwise slight voltage shift will cause big current change (Burn out will happen).

- 2. Storage
 - 2.1 Do not open moisture proof bag before the products are ready to use.
- 2.2 Before opening the package: The LEDs should be kept at 30° C or less and 90% RH or less.
- 2.3 After opening the package: The LED's floor life is 1 year under 30° C or less and 60% RH or less.

If unused LEDs remain, it should be stored in moisture proof packages.

- 2.4 If the moisture absorbent material (silica gel) has faded away or the LEDs have exceeded the storage time, baking treatment should be performed using the following conditions.
 Baking treatment : 60±5°C for 24 hours.
- 3. Soldering Condition
- 3.1 Pb-free solder temperature profile



- 3.2 Reflow soldering should not be done more than two times.
- 3.3 When soldering, do not put stress on the LEDs during heating.
- 3.4 After soldering, do not warp the circuit board.



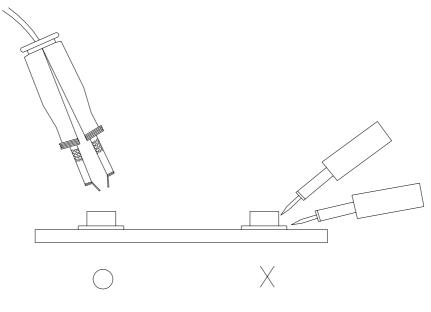
19-117Z/BHC-YL2M2QY/3T

4.Soldering Iron

Each terminal is to go to the tip of soldering iron temperature less than 350° C for 3 seconds within once in less than the soldering iron capacity 25W. Leave two seconds and more intervals, and do soldering of each terminal. Be careful because the damage of the product is often started at the time of the hand solder.

5.Repairing

Repair should not be done after the LEDs have been soldered. When repairing is unavoidable, a double-head soldering iron should be used (as below figure). It should be confirmed beforehand whether the characteristics of the LEDs will or will not be damaged by repairing.



EVERLIGHT ELECTRONICS CO., LTD. Office: No 25, Lane 76, Sec 3, Chung Yang Rd, Tucheng, Taipei 236, Taiwan, R.O.C *Tel:* 886-2-2267-2000, 2267-9936 *Fax:* 886-2267-6244, 2267-6189, 2267-6306 *http://www.everlight.com*

Everlight Electronics Co., Ltd. Device No: DSE-0003092 http://www.everlight.com Prepared date: 15-Jan-2010 Rev .1 Page: 10 of 10 Prepared by: Wang Jian