


### **BI-DIRECTIONAL ESD PROTECTION DIODE**

This bi-directional TVS has been designed to protect sensitive equipment against ESD and to prevent Latch-Up events in CMOS circuitry operating at 5Vdc and below. This offers an integrated solution to protect a single data line where the board space is a premium.



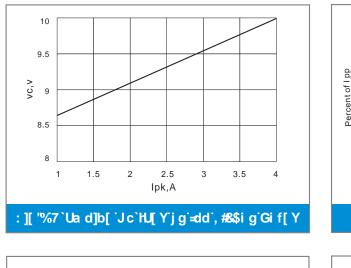
#### MAXIMUM RATINGS

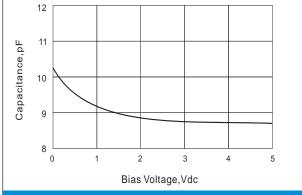
Rating	Symbol	Value	Units
Peak Pulse Power (8/20 μs Waveform)	Ррр	40	W
Peak Pulse Current (8/20 μs Waveform)	Іррм	4	A
ESD Voltage (HBM)	Vesd	>25	kV
Operating Junction and Storage Temperature Range	ТЈ,ТЅТС	-55 to +150	°C

#### ELECTRICAL CHARACTERISTICS (TA=25°C)

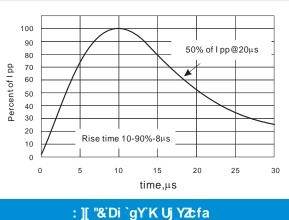
Parameter	Symbol	Conditions	Min.	Тур.	Max.	Units
Reverse Stand-Off Voltage	Vwrm		-	-	5.0	V
Reverse Breakdown Voltage	Vbr	IBR=1mA	5.78	-	7.82	V
Reverse Leakage Current	IR	VR=5V	-	-	1.0	μΑ
Clamping Voltage (8/20µs)	Vc	Ipp=4A	-	-	10	V
Off State Junction Capacitance	CJ	0 Vdc Bias f=1MHz	-	-	15	pF

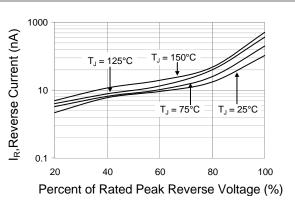
## TYPICAL CHARACTERISTIC CURVES





### :]["`7UdUV][HUbW17jg"6]Ug]b[`Jc`HU[Y4 %A<n

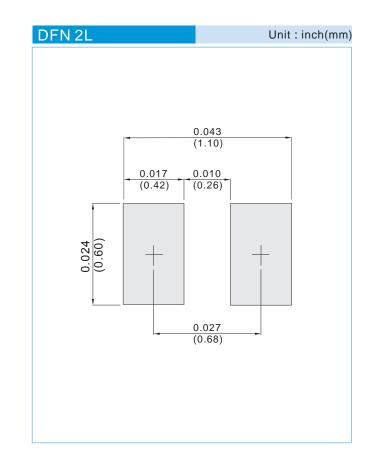




## : ][ '( 'Hnd]WU'FYj YfgY'7\ UfUWWf]gh]Wg



### MOUNTING PAD LAYOUT



#### **ORDER INFORMATION**

Packing information

T/R - 8K per 7" plastic Reel

101





### Part No\_packing code\_Version

PJSD05LCFN2\_R1\_00001

## For example :



Packing Code XX			Version Code XXXXX			
Packing type	1 <sup>st</sup> Code	Packing size code	2 <sup>nd</sup> Code	HF or RoHS	1 <sup>st</sup> Code	2 <sup>nd</sup> ~5 <sup>th</sup> Code
Tape and Ammunition Box (T/B)	Α	N/A	0	HF	0	serial number
Tape and Reel (T/R)	R	7"	1	RoHS	1	serial number
Bulk Packing (B/P)	В	13"	2			
Tube Packing (T/P)	т	26mm	X			
Tape and Reel (Right Oriented) (TRR)	S	52mm	Y			
Tape and Reel (Left Oriented) (TRL)	L	PANASERT T/B CATHODE UP (PBCU)	U			
FORMING	F	PANASERT T/B CATHODE DOWN (PBCD)	D			





## Disclaimer

- Reproducing and modifying information of the document is prohibited without permission from Panjit International Inc..
- Panjit International Inc. reserves the rights to make changes of the content herein the document anytime without notification. Please refer to our website for the latest document.
- Panjit International Inc. disclaims any and all liability arising out of the application or use of any product including damages incidentally and consequentially occurred.
- Panjit International Inc. does not assume any and all implied warranties, including warranties of fitness for particular purpose, non-infringement and merchantability.
- Applications shown on the herein document are examples of standard use and operation. Customers are responsible in comprehending the suitable use in particular applications. Panjit International Inc. makes no representation or warranty that such applications will be suitable for the specified use without further testing or modification.
- The products shown herein are not designed and authorized for equipments requiring high level of reliability or relating to human life and for any applications concerning life-saving or life-sustaining, such as medical instruments, transportation equipment, aerospace machinery et cetera. Customers using or selling these products for use in such applications do so at their own risk and agree to fully indemnify Panjit International Inc. for any damages resulting from such improper use or sale.
- Since Panjit uses lot number as the tracking base, please provide the lot number for tracking when complaining.