

DATASHEET

ITR9707

Features

- Fast response time
- High analytic
- Cut-off visible wavelength λp=940nm
- · High sensitivity
- Pb free
- This product itself will remain within RoHS compliant version

Description

- The ITR9707 consist of an infrared emitting diode and an NPN silicon phototransistor, encased side-by-side on converging optical axis in a black thermoplastic housing,
- The phototransistor receives radiation from the IR LED only.

 This is the normal situation.
- But when an object is in between , phototransistor could not receives the radiation.
- For additional component information, please refer to IR908-7C and PT908-7C

Applications

- Mouse Copier
- Switch Scanner
- Floppy disk driver
- Non-contact Switching
- For Direct Board



Device Selection Guide

Device No.	Chip Material			
IR908-7C	GaAlAs			
PT908-7C	Silicon			

Absolute Maximum Ratings (Ta=25)

Parameter		Symbol	Ratings	Unit
Input	Power Dissipation at(or below) 25 Free Air Temperature	Pd	75	mW
	Reverse Voltage	V_R	5	V
	Forward Current	IF	50	mA
	Peak Forward Current (*1) Pulse width 100 µ s, Duty cycle=1%	IFP	1	A
Output	Collector Power Dissipation	Pc	75	mW
	Collector Current	Ic	20	mA
	Collector-Emitter Voltage	VCEO	30	V
	Emitter-Collector Voltage	Veco	5	V
Operating	Temperature	Topr	-25~+85	
Storage To	emperature	Tstg	-40~+100	
Lead Soldering Temperature (*2) (1/16 inch form body for 5 seconds)		Tsol	260	

Notes: (\star 1) tw=100 µsec., T=10 msec. (\star 2) t=5 Sec

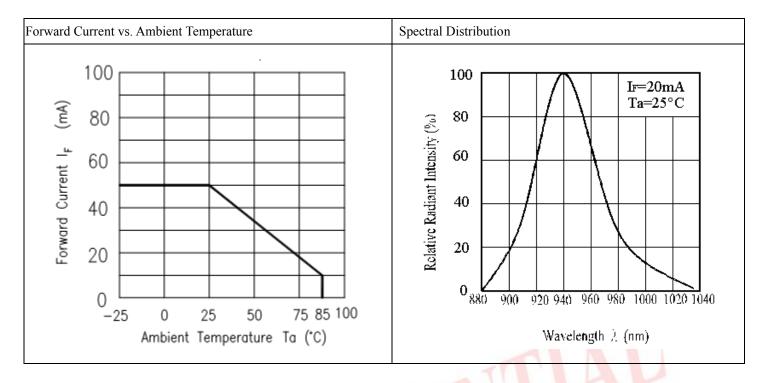


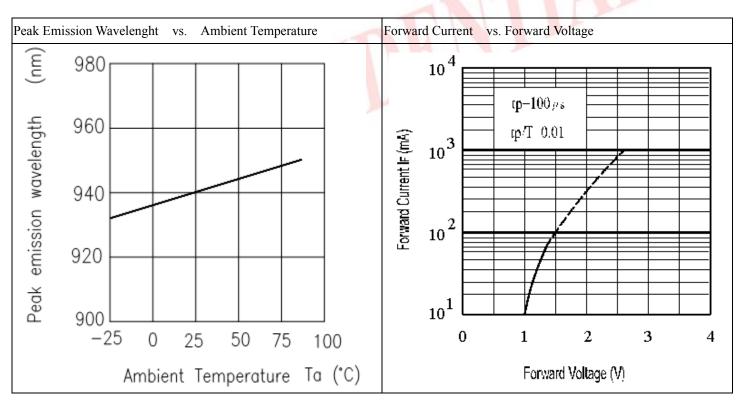
Electro-Optical Characteristics (Ta=25)

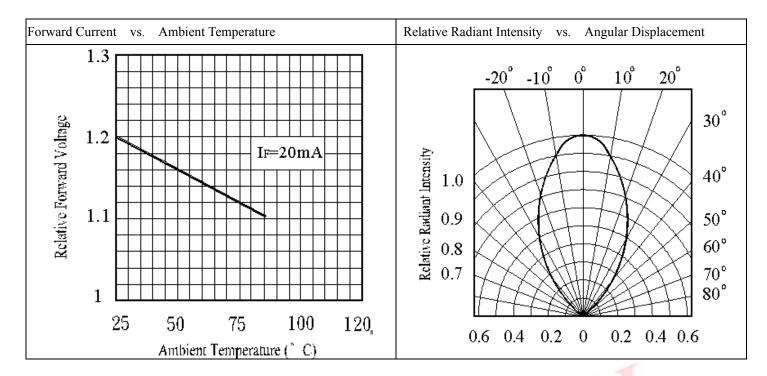
Parameter		Symbol	Min.	Тур.	Max.	Unit	Conditions
Input	Forward Voltage	V_{F}		1.2	1.5	V	$I_F=20\text{mA}$
	Reverse Current	I_R			10	μA	$V_R=5V$
	Peak Wavelength	P		940		nm	I _F =20mA
	View Angle	201/2		60		Deg	I _F =20mA
Output	Dark C urrent	I_{CEO}			100	nA	$V_{CE}=20V,Ee=0mW/cm^2$
	C-E Saturation Voltage	V _{CE} (sat)			0.4	V	$I_C=2mA$ $Ee=1mW/cm^2$
Transfer Characteristics	Collect Current	I _C (ON)	0.50			mA	V_{CE} =5V I_F =20mA
	Rise time	$t_{\rm r}$		15		µ sec	V_{CE} =5 V I_{C} =1 mA
	Fall time	t_{f}		15		µ sec	$R_L=1K\Omega$



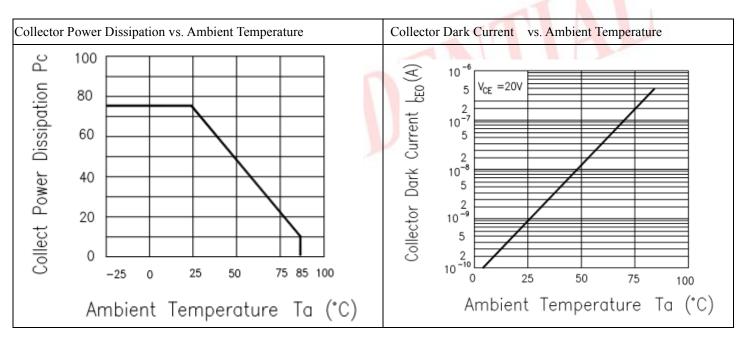
Typical Electrical/Optical/Characteristics Curves for IR

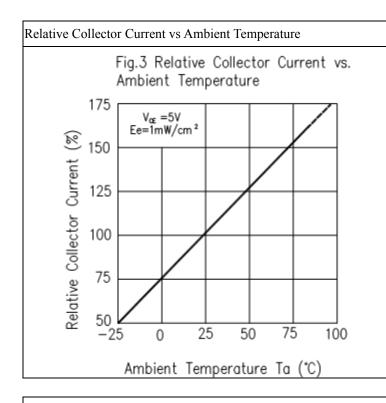


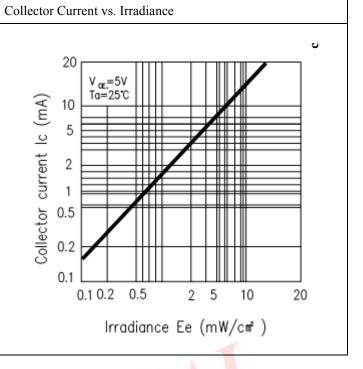


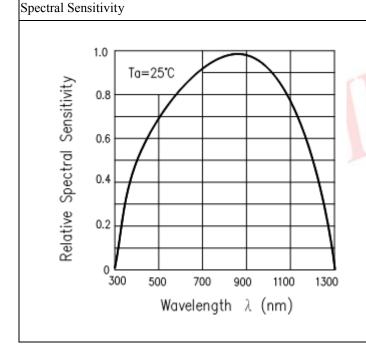


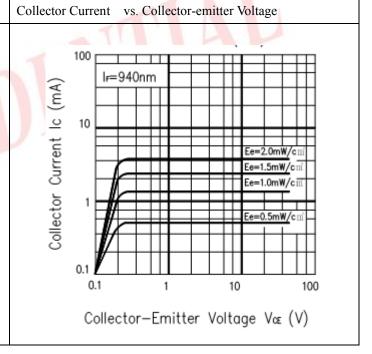
Typical Electro/Optical/Characteristics Curves for PT





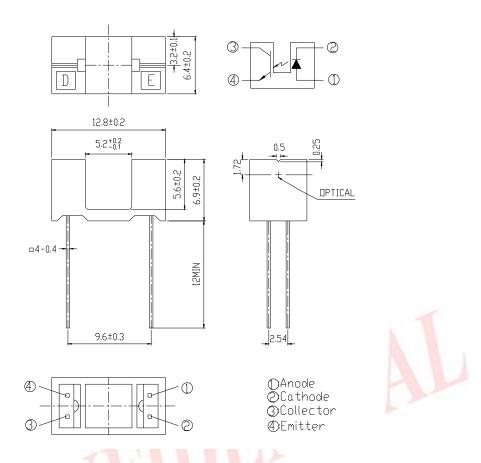








Package Dimension



Notes:

- 1.All dimensions are in millimeters
- 2. Tolerances unless dimensions ±0.2mm
- 3.Lead spacing is measured where the lead emerge from the package
- 4. Above specification may be changed without notice. EVERLIGHT will reserve authority on material change for above specification
- 5. These specification sheets include materials protected under copyright of EVERLIGHT corporation . Please don't reproduce or cause anyone to reproduce them without EVERLIGHT's consent
- 6. When using this product, please observe the absolute maximum ratings and the instructions for use outlined in these specification sheets. EVERIGHT assumes no responsibility for any damage resulting from use of the product which does not comply with the absolute maximum ratings and the instructions included in these specification sheets.



Reliability Test Item And Condition

The reliability of products shall be satisfied with items listed below.

Confidence level: 90%

LTPD: 10%

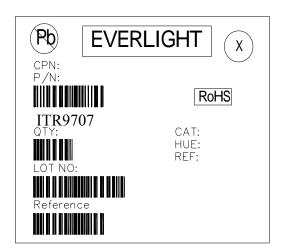
NO.	Item	Test Conditions	Test Hours/ Cycle	Sample Size	Failure Judgement Criteria	Ac/Re
1	Solder Heat	TEMP: 260 ± 5	10 sec	22 PCs		0/1
2	Temperature Cycle	H: +100 15 min 5 min	300 cycle	22 PCs	$\begin{array}{cc} I_{c(on)} & L{\times}0.8 \\ \\ L : Lower \\ specification \\ limit \end{array}$	0/1
		L: -40				
3	Thermal Shock	H: +100	300 cycle	22 PCs	- 1 1	0/1
4	High Temperature Storage	TEMP.: +100	1000 hrs	22 PCs		0/1
5	Low Temperature Storage	TEMP.: -40	1000 hrs	22 PCs	TY N	0/1
6	DC Operating Life	V _{CE} =5V IF=20mA	1000 hrs	22 PCs		0/1
7	High Temperature / High Humidity	85 / 85% R .H.	1000 hrs	22 PCs		0/1



Packing Quantity Specification

- 1. 78Pcs/1Tube,42 Tubes/1Box
- 2. 4Boxes/1Carton

Label Form Specification



- CPN: Customer's Product Number
- P/N: Product Number
- · QTY: Packing Quantity
- CAT: Luminous Intensity Rank
- HUE: Dom. Wavelength Rank
- REF: Forward Voltage Rank
- · LOT No: Lot Number
- X: Month
- Reference: Identify Label Number

Notes

- 1. Above specification may be changed without notice. EVERLIGHT will reserve authority on material change for above specification.
- 2. When using this product, please observe the absolute maximum ratings and the instructions for using outlined in these specification sheets. EVERLIGHT assumes no responsibility for any damage resulting from use of the product which does not comply with the absolute maximum ratings and the instructions included in these specification sheets.
- 3. These specification sheets include materials protected under copyright of EVERLIGHT corporation. Please don't reproduce or cause anyone to reproduce them without EVERLIGHT's consent.