

DEQING HUAYING ELECTRONICS CO., LTD.

APPROVAL SHEET

SAW BANDPASS FILTER PART NO.: NDFH012-1842SA

Product Type:

Customer:

Part NO.:

Customer Part NO.:

NDFH012-1842SA

SAW Filter

Ver. Ctrl.:

SFH012-1842SA -170817-v1.0

Issued Date:

SFH012-1842SA -170817-V1.0

PREPARED BY	CHECKED BY	APPROVED BY

Part No.	:	NDFH012-1842SA
Pages	:	8
Data	:	2017-08-17
Revision	:	SFH012-1842SA -170817-v1.0

Add (Deqing): 188 Zhiyuan North Rd.Wukang Town Deqing County Zhejiang Province 313200,P.R.China Phone : +86-572-8281127 Fax : +86-572-8281298 E-mail : sales@dqhuaying.com Website : http://www.dqhuaying.com

		.10/	42SA
IN LL	12	- 104	+208

Unba l anced

1842.5 MHz

Revision	Date	Description	Remark
SFH012-1842SA -170817-v1.0	2017-08-17	First draft	

Unbalanced

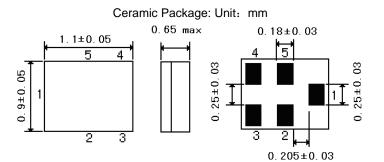
1842. 5 MHz

Features

SAW filter for LTE BAND 3 (Rx).

- 1 High stability and reliability with good performance .
- 2 Single ended to Single ended.
- 3 Narrow and sharp pass band characteristics. RoHS compatible.
- 4 Low insertion loss and deep stop band attenuation for interference.
- 5 Useable Pass band 75MHz.
- 6 Package size 1.1mm*0.9mm.

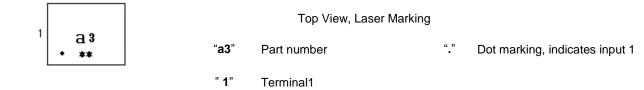
Package Dimensions



Pin Configuration

1	Unbalance port
4	Unbalance port
2,3,5	Ground

Marking



The first "*": Month Code (The code shown below varies in a 4-year-cycle)

Month	1	2	3	4	5	6	7	8	9	10	11	12
2016/2020	n	р	q	r	S	t	u	V	W	Х	у	Z
2017/2021	А	В	С	D	Е	F	G	Н	J	K	L	М
2018/2022	Ν	Р	Q	R	S	Т	U	V	W	Х	Y	Ζ
2019/2023	а	b	С	d	е	f	g	h	i	j	k	m

The second " * ": Date Code

data	1st	2nd	3rd	4th	5th	6th	7th	8th	9th	10th	
code	А	В	С	D	E	F	G	Н	J	K	
data	11th	12th	13th	14th	15th	16th	17th	18th	19th	20th	
code	L	М	N	Р	Q	R	S	Т	U	V	
data	21st	22nd	23rd	24th	25th	26th	27th	28th	29th	30th	31st
code	W	Х	Y	Z	а	b	d	е	f	g	h

Unbal anced

1842.5 MHz

Maximum Ratings

Rating	Value	Unit	
DC Voltage (between any Terminals)	V _{DC}	10	V
RF Power (in <i>BW</i>)	Р	15 dBm /2000hr@55°C	
Operating Temperature Range	T _A	-30 ~ +85	°C
Storage Temperature Range	T _{stg}	-40 ~ +85	°C
ESD Voltage (HB)	Vesd	150	V
Moisture Sensitivity Levels	MSL		2A

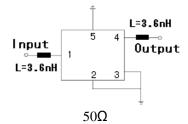
Electrical Characteristics:

Item		Minimum	Typical	Maximum	Unit
Insertion Loss	IL				
1805 … 1880 MHz			2.0	3.0	dB
Passband Ripple	Pr				
1805 … 1880 MHz			1.1	2.1	dB
VSWR	Vswr				
1805 … 1880 MHz			1.6	2.0	
Absolute Attenuation	α				
DC 824 MHz		32	36		dB
824 849 MHz		32	36		dB
832 862 MHz		32	36		dB
880915 MHz		32	36		dB
9151710MHz		32	35		dB
17101785 MHz		32	42		dB
1940 2400 MHz		30	35		dB
2400 2500 MHz		30	35		dB
2500 2570 MHz		30	35		dB
25704900 MHz		25	32		dB
4900 5415 MHz		25	29		dB
5415 5640 MHz		25	29		dB
5640 6000 MHz		25	30		dB
Input / Output Impedance (Nominal)		50Ω	+3.6nH/ 50Ω+3	3.6nH	

B RoHS Compliant

Electrostatic Sensitive Device

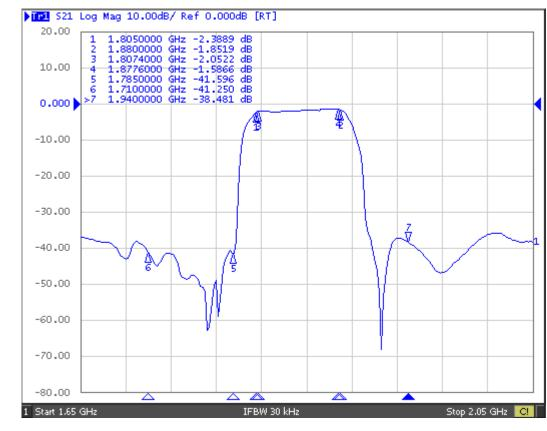
Test Circuit



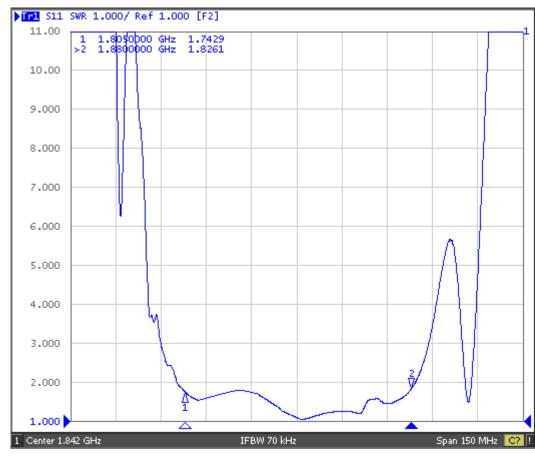
Unbalanced

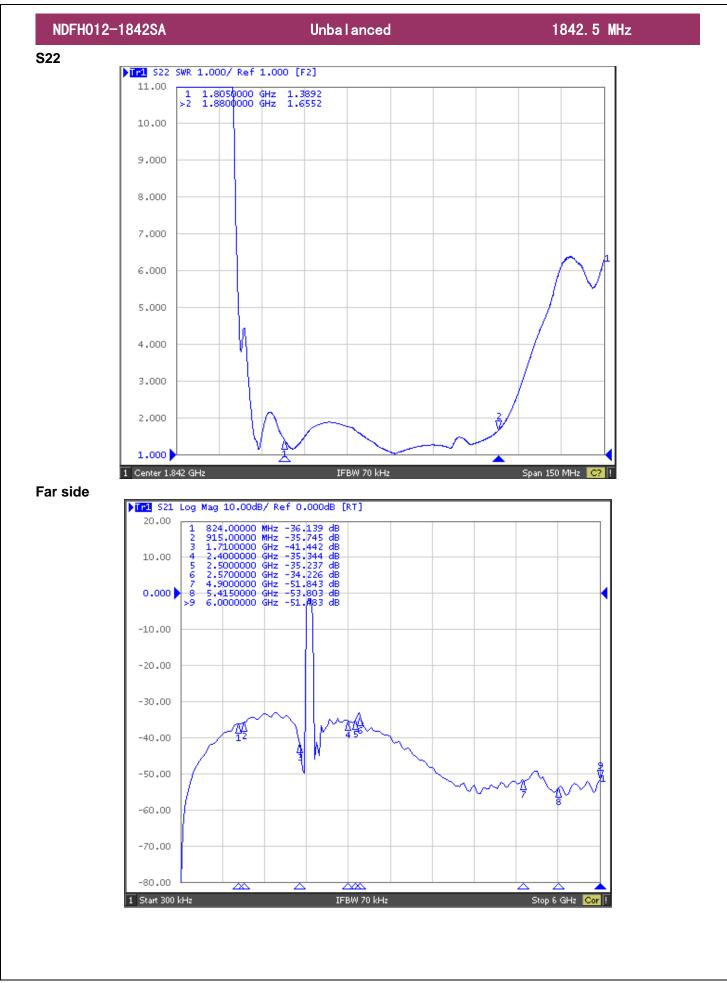
Typical Frequency Response

S21









Unba l anced

1842.5 MHz

Stability Characteristics

ltem No.	Test Item	STD Reference	Test Conditions	per lot
	Preconditioning	JESD22-A113	 Temperature Cycling, 5 cycles -40°C to 85°C Bake, 24 hrs @125±5°C; Reflow, 3 reflow cycles Drying, Room ambient temperature 	177
1	Temperature Cycling	JESD22-A104	-40 $^\circ\!\!\!C$ / +85 $^\circ\!\!\!C$,40min dwell,<1 min transfer time,500cycles	23
2	High Temperature Storage	JESD22-A103	85℃,240hr	23
3	Low Temperature Storage	JESD22-A119	-40℃, 240hr	23
4	Temperature Humidity bias	JESD22-A106B	85°C 85%RH 240hr	23
5	Unbiased Temperature/Humidity	JESD22-A102C	+121℃ 100%RH 96hr	23
6	Human Body Mode ESD	JESD22-A114F	Ta=25℃,≥150V	5
7	Drop Test	IEC 68-2-32	100cm , 3times Steel floor JIG(110g~150g)	6
8	Solderability	JESD22-B102	Characterization per JESD22-B102	5
9	Vibration, Variable Frequency	JESD22-B103	20 Hz to 2 kHz (log variation) in > 4 minutes, 4X in each orientation, 20g peak acceleration	23
10	Mechanical Shock	JESD22-B104	Y1 plane only, 5 pulses, 0.5 ms duration, 1500 g peak acceleration	23

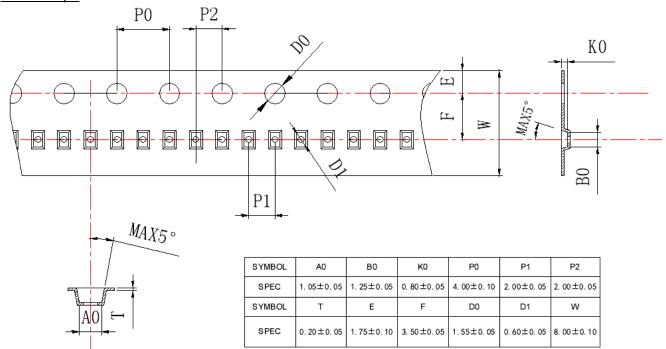
Requirements: The SAW filer shall remain within the electrical specifications after tests.

Unbalanced

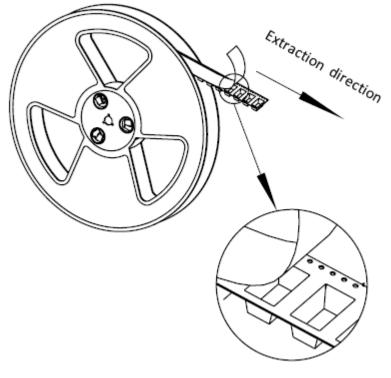
1842.5 MHz

Packing Information

Carrier Tape



Reel Dimensions



Material	PS
Unit	mm
Tolerance	±0.20 mm
Quantity	10000/reel

Unbal anced

1842.5 MHz

Outer Packing

Туре	Quantity	Dimension	Description	Weight
Carton Box I	10000	200×200×100	anti-static plastic bag & carton box 1 reel / bag	0.85
Carton Box II	20000	200×200×200	5 bags / box (50000 pcs) 10 bags / box (100000 pcs)	1.80

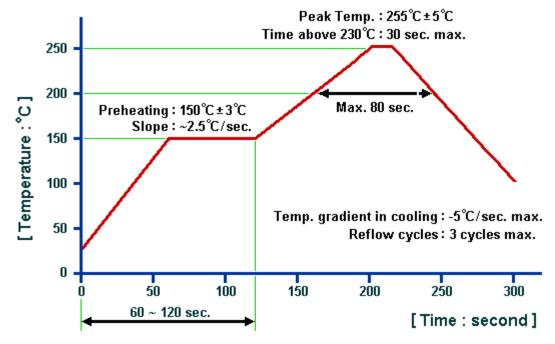
Unit: mm

Unit: kg

Remarks

- SAW devices should not be used in any type of fluid such as water, oil, organic solvent, etc.
- Be certain not to apply voltage exceeding the rated voltage of components.
- Do not operate outside the recommended operating temperature range of components.
- Sudden change of temperature shall be avoided, deterioration of the characteristics can occur.
- Be careful of soldering temperature and duration of components when soldering.
- Do not place soldering iron on the body of components.
- Be careful not to subject the terminals or leads of components to excessive force.
- SAW devices are electrostatic sensitive. Please avoid static voltage during operation and storage.
- Ultrasonic cleaning shall be avoided. Ultrasonic vibration may cause destruction of components.

Recommended Soldering Profile



C HUAYING 2017. All Rights Reserved.

- 1. The specifications of this device are subject to change or obsolescence without notice.
- 2. Typically, equipment utilizing this device requires emissions testing and government approval, which is the responsibility of the equipment manufacturer.
- 3. Our liability is only assumed for the Surface Acoustic Wave (SAW) component(s) per se, not for applications, processes and circuits implemented within components or assemblies.
- 4. For questions on technology, prices and delivery, please contact our sales offices or e-mail sales@dqhuaying.com.