

ES3A thru ES3J

Surface Mount Glass Passivated Superfast Rectifier Reverse Voltage 50 to 600V Forward Current 3A

RoHS

Features

- · Glass passivated superfast recovery Rectifiers
- Low leakage current
- Moisture sensitivity: level 1, per J-STD-020
- Solder dip 260 °C, 10 s
- Plastic package has Underwriters Laboratory Flammability Classification 94V-0



DO-214AB (SMC)+

Typical Applications

For use of general purpose rectification in lighting, cellular phone, portable device, power supplies and other consumer applications.

Maximum Ratings (TA = 25 °C unless otherwise noted)

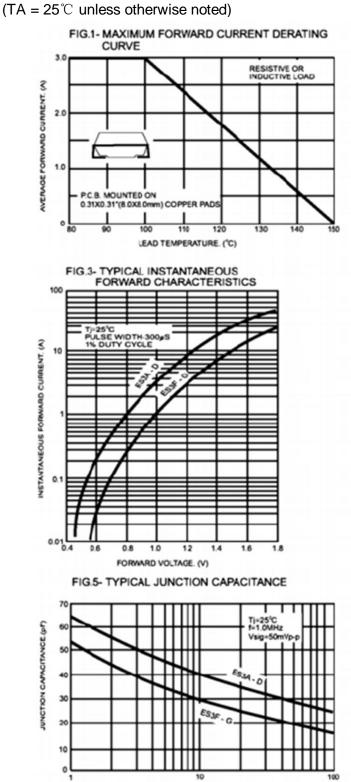
Parameter	Symbol	ES3A	ES3B	ES3C	ES3D	ES3F	ES3G	ES3J	Unit
Maximum repetitive peak reverse voltage	V _{RRM}	50	100	150	200	300	400	600	V
Maximum RMS voltage	V _{RMS}	35	70	105	140	210	280	420	V
Maximum DC blocking voltage	V _{DC}	50	100	150	200	300	400	600	V
Maximum average output rectified current I _{F(AV)} 3.0						А			
Peak forward surge current 8.3 ms single half sine-wave superimposed on rated load	I _{FSM} 100					A			
Rating for fusing(t<8.3ms)	l ² t 41				A ² sec				
Operating junction and storage temperature range	T_J,T_STG	, T _{STG} -55 to +150			°C				

Electrical Characteristics (TA = 25 °C unless otherwise noted)										
Parameter	Test Conditions	Symbol	ES3A	ES3B	ES3C	ES3D	ES3F	ES3G	ES3J	Unit
Maximum instantaneous forward voltage	I _F =3.0A T _A =25℃	V_{F}	0.95			1.3 1.7		Volts		
Maximum DC reverse current at rated DC	T _A =25℃	1	10.0							μA
blocking voltage	T _A =100℃	I _R	500							
Maximum reverse recovery time	I _F =0.5A,I _R =1.0A, I _{RR} =0.25A	t _{rr}	t _{rr} 35					nS		
Typical junction capacitance	4.0 V, 1 MHz	CJ	50 40				pF			
Thermal Characteristics										
Parameter		Symbol	ES3A	ES3B	ES3C	ES3D	ES3F	ES3G	ES3J	Unit
Typical thermal resistance ⁽¹⁾		R _{eja}	47						°C/W	
		R _{θJI}	12							

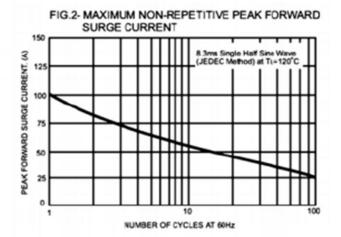
Notes:1. The thermal resistance from junction to ambient, case or mount, mounted on P.C.B with 8x8mm copper pads, 2 OZ, FR4 PCB



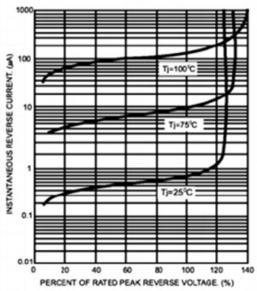
Ratings and Characteristics Curves



REVERSE VOLTAGE (V)





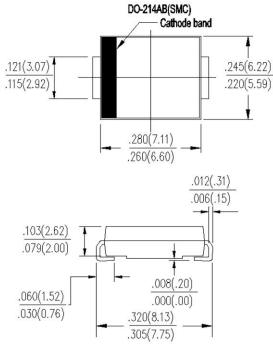


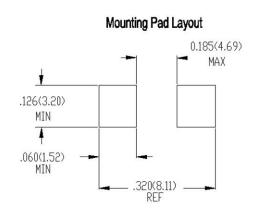


ES3A thru ES3J Surface Mount Glass Passivated Superfast Rectifier

Reverse Voltage 50 to 600V Forward Current 3A

Package Outline Dimensions

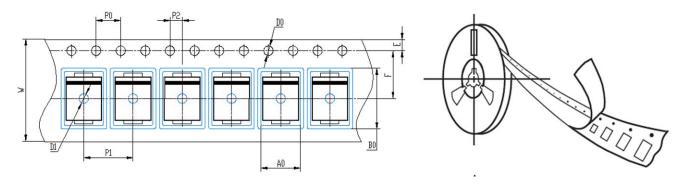




Packing Information

3000 pcs/Reel, 14 Reels/Box; 16mm Tape, 13" Reel

Tape & Reel Specification



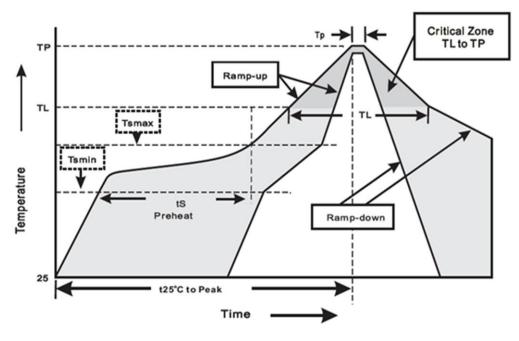
Symbo	SMC(mm)
W	16±0.2
E	1.75 ± 0.1
F	7.5 ± 0.05
DO	1.5 ± 0.1
D1	1.50 +0.1/-0
PO	4.0±0.1
P1	8.0±0.1
P2	2.0 ± 0.05
AO	6.22±0.1
BO	8.31 ± 0.1



ES3A thru ES3J Surface Mount Glass Passivated Superfast Rectifier

Reverse Voltage 50 to 600V Forward Current 3A

Soldering Parameters



Reflow Soldering		Sn-Pb Eutectic Assembly	Pb-Free assembly	
	- Temperature Min	100°C	150°C	
Pre Heat	- Temperature Max	150°C	200°C	
	- Time (min to max) (ts) 60 - 120 secs		60 – 180 secs	
Average ramp up rate (Liquidus Temp (TL) to peak		3°C/second max	3°C/second max	
TS(max) to TL - Ramp-up Rate		3°C/second max	3°C/second max	
Reflow	- Temperature (TL)	183°C	217°C	
	- Time (min to max) (ts)	60 – 150 seconds	60 - 150 seconds	
Peak Temperature (TP)		240+0/-5 °C	240+0/-5°C	
Time within 5°C of actual peak Temperature (tp)		10-30 seconds	20-40 seconds	
Ramp-down Rate		6°C/second max	6°C/second max	
Time 25°C to peak Temperature (TP)		6 minutes Max.	8 minutes Max.	
Do not exceed		260°C	260°C	

Wave Soldering	
Peak Temperature :	260+0/-5°C
Dipping Time :	10 seconds
Soldering :	1 time



Disclaimers

These materials are intended as a reference to assist our customers in the selection of the Suzhou Good-Ark product best suited to the customer's application; they do not convey any license under any intellectual property rights, or any other rights, belonging to Suzhou Good-Ark Electronics Co., Ltd.or a third party.

Suzhou Good-Ark Electronics Co., Ltd. assumes no responsibility for any damage, or infringement of any third-party's rights, originating in the use of any product data, diagrams, charts, programs, algorithms, or circuit application examples contained in these materials.

All information contained in these materials, including product data, diagrams, charts, programs and algorithms represents information on products at the time of publication of these materials, and are subject to change by Suzhou Good-Ark Electronics Co., Ltd. without notice due to product improvements or other reasons. It is therefore recommended that customers contact Suzhou Good-Ark Electronics Co., Ltd. or an authorized Suzhou Good-Ark Electronics Co., Ltd. for the latest product information before purchasing a product listed herein. The information described here may contain technical inaccuracies or typographical errors. Suzhou Good-Ark Electronics Co., Ltd. assumes no responsibility for any damage, liability, or other loss rising from these inaccuracies or errors. Please also pay attention to information published by Suzhou Good-Ark Electronics Co., Ltd. by various means, including our website home page. (http://www.goodark.com)

When using any or all of the information contained in these materials, including product data, diagrams, charts, programs, and algorithms, Please be sure to evaluate all information as a total system before making a final decision on the applicability of the information and products. Suzhou Good-Ark Electronics Co., Ltd. assumes no responsibility for any damage, liability or other loss resulting from the information contained herein.

The prior written approval of Suzhou Good-Ark Electronics Co., Ltd. is necessary to reprint or reproduce in whole or in part these materials.

Please contact Suzhou Good-Ark Electronics Co., Ltd. or an authorized distributor for further details on these materials or the products contained herein.