

DATASHEET

TS16949 認證通過

QC080000 認證通過

樣 品 認 定 書 For Approval

謹致執事者:茲提供敝公司產品之有關詳細規格 及圖面資料,敬請給予辦理測試認定手續。謝謝! 同時敬請返回一份有貴司測試認定後之本樣品認 定書!謝謝!

We are please sending you herewith ou specification and drawings for your approval.TK'S!

Please return to us one copy "For Approval" with your appoved signatures. TK'S!

浡	Fi	Customer		
台	厂	Customer	•	

呈送者 Director : 代一弘

職 稱 Title :

客戶料號 Customer:

認定意見:

億光品名	Commodity: 204-10SUBC/C470-S400-A4

型 號 Model No:

發出日期 Issue Date: 2013-06-15

認定日期 Approval date:

認	定簽章	Approval Signatur	res

深圳市卅亿光电有限公司

CHIPLIGHT ELECTRONICS CO.,LTD

http://www.chiplight.cn

TEL:86-755-3359 0909 FAX: 86-755-3359 0908

深圳市寶安43區广深路(原107国道)新安段245号六楼 郵編: 518101

銷售產品:紅外线发射管、接收管,红外接收头、贴片接收头,高速光耦,光电开关、贴片光电开关, 发光二极管、贴片发光管,LED闪光灯、贴片数码管,带座发光管,光/色感接收管及大功率等光電器件。



LAMP

204-10SUBC/C470/S400-A4



Features

- · Choice of various viewing angles
- · Available on tape and reel.
- Reliable and robust
- Pb free
- The product itself will remain within RoHS compliant version.
- Compliance with EU REACH
- Compliance Halogen Free .(Br <900 ppm , Cl <900 ppm , Br+Cl < 1500 ppm)

Description

•The series is specially designed for applications requiring higher brightness

SHENZHEN OFFICE:

TEL: 86-755-33590909 FAX: 86-755-33590908 E-mail:evlight@163.com



•The led lamps are available with different colors, intensities..

Applications

- TV set
- Monitor
- Telephone
- Computer

Device Selection Guide

Chip Materials	Emitted Color	Resin Color	
InGaN	Blue	Water Clear	

Absolute Maximum Ratings (Ta=25)

Parameter	Symbol	Rating	Unit
Continuous Forward Current	I _F	25	mA
Peak Forward Current (Duty 1/10 @ 1KHZ)	I _{FP}	100	mA
Reverse Voltage	V_R	5	V
Power Dissipation	P _d	90	mW
Operating Temperature	T _{opr}	-40 ~ +85	
Storage Temperature	Tstg	-40 ~ +100	
Soldering Temperature	T _{sol}	260 for 5 sec.	

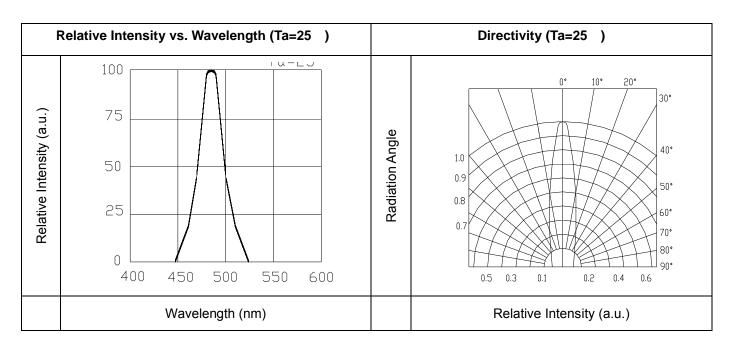
Electro-Optical Characteristics (Ta=25)

Parameter Symb	ol Min.	Тур.	Max.	Unit	Condition
----------------	---------	------	------	------	-----------



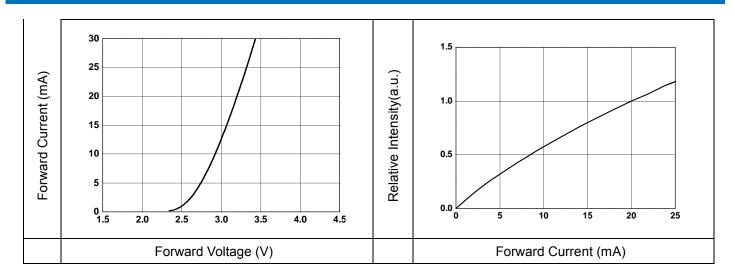
Luminous Intensity	lv	400	800		mcd	I _F =20mA
Viewing Angle	2θ _{1/2}		20		deg	I _F =20mA
Peak Wavelength	λ_{p}		468		nm	I _F =20mA
Dominant Wavelength	λ_{d}		470		nm	I _F =20mA
Spectrum Radiation Bandwidth	Δλ		35		nm	I _F =20mA
Forward Voltage	V _F		3.3	3.7	V	I _F =20mA
Reverse Current	I _R			50	μA	V _R =5V

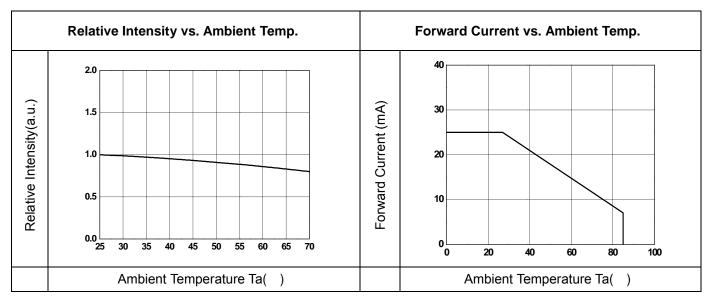
Typical Electro-Optical Characteristics Curves



Forward Current vs. Forward Voltage (Ta=25) Relative Intensity vs. Forward Current (Ta=25)

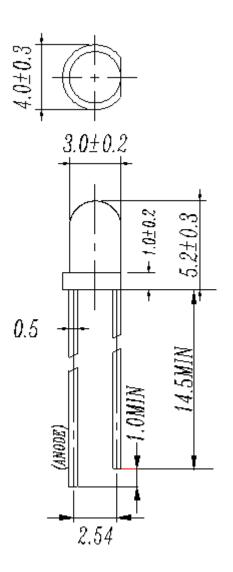






Package Dimension





Note: Note:

- 1. All dimensions are in millimeters
- 2. The height of flange must be less than 1.5mm(0.059").
- 3. Without special declared, the tolerance is ± 0.25 mm.



Moisture Resistant Packing Materials

Label Explanation



CPN: Customer's Production Number

P/N : Production Number QTY: Packing Quantity

CAT: Ranks

HUE: Dominant Wavelength

REF: VF

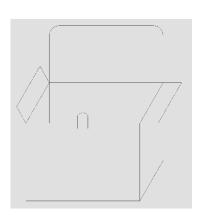
LOT No: Lot Number

Packing Specification

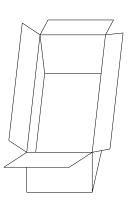
■ Anti-electrostatic bag



■ Inner Carton



■ Outside Carton





- Packing Quantity
 - 1.1000 PCS/1 Bag, 4 Bags/1 Inner Carton
 - 2 10 Inner Cartone/1 Outeide Carton

Notes

Lead Forming

- During lead formation, the leads should be bent at a point at least 3mm from the base of the epoxy bulb.
- Lead forming should be done before soldering.
- Avoid stressing the LED package during leads forming. The stress to the base may damage the LED's characteristics or it may break the LEDs.
- Cut the LED lead frames at room temperature. Cutting the lead frames at high temperatures may cause failure of the LEDs.
- When mounting the LEDs onto a PCB, the PCB holes must be aligned exactly with the lead position of the LED. If the LEDs are mounted with stress at the leads, it causes deterioration of the epoxy resin and this will degrade the LEDs.

2. Storage

- The LEDs should be stored at 30°C or less and 70%RH or less after being shipped from Everlight and the storage life limits are 3 months. If the LEDs are stored for 3 months or more, they can be stored for a year in a sealed container with a nitrogen atmosphere and moisture absorbent material.
- Please avoid rapid transitions in ambient temperature, especially, in high humidity environments where condensation can occur.

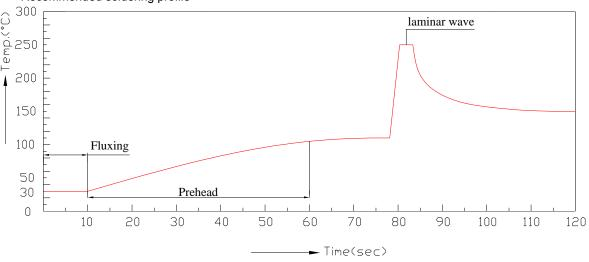
3. Soldering

- Careful attention should be paid during soldering. When soldering, leave more then 3mm from solder joint to epoxy bulb, and soldering beyond the base of the tie bar is recommended.
- Recommended soldering conditions:



Hand S	oldering	DIP Soldering		
Temp. at tip of iron	. at tip of iron 300 Max. (30W Max.)		100 Max. (60 sec Max.)	
Soldering time	3 sec Max.	Bath temp. & time	260 Max., 5 sec Max	
Distance	3mm Min.(From solder	Distance	3mm Min. (From solder	
	joint to epoxy bulb)		joint to epoxy bulb)	

■ Recommended soldering profile



- Avoiding applying any stress to the lead frame while the LEDs are at high temperature particularly when soldering.
- Dip and hand soldering should not be done more than one time
- After soldering the LEDs, the epoxy bulb should be protected from mechanical shock or vibration until the LEDs return to room temperature.
- A rapid-rate process is not recommended for cooling the LEDs down from the peak temperature.
- Although the recommended soldering conditions are specified in the above table, dip or hand soldering at the lowest possible temperature is desirable for the LEDs.



Wave soldering parameter must be set and maintain according to recommended temperature and dwell time in the solder wave.

4. Cleaning

- When necessary, cleaning should occur only with isopropyl alcohol at room temperature for a duration of no more than one minute. Dry at room temperature before use.
- Do not clean the LEDs by the ultrasonic. When it is absolutely necessary, the influence of ultrasonic cleaning on the LEDs depends on factors such as ultrasonic power and the assembled condition. Ultrasonic cleaning shall be pre-qualified to ensure this will not cause damage to the LED

5. Heat Management

- Heat management of LEDs must be taken into consideration during the design stage of LED application. The current should be de-rated appropriately by referring to the de-rating curve found in each product specification.
- The temperature surrounding the LED in the application should be controlled. Please refer to the data sheet de-rating curve.

6. ESD (Electrostatic Discharge)

The products are sensitive to static electricity or surge voltage. ESD can damage a die and its reliability.
When handling the products, the following measures against electrostatic discharge are strongly recommended:

Eliminating the charge

Grounded wrist strap, ESD footwear, clothes, and floors

Grounded workstation equipment and tools

ESD table/shelf mat made of conductive materials

Proper grounding is required for all devices, equipment, and machinery used in product assembly.

Surge protection should be considered when designing of commercial products.

If tools or equipment contain insulating materials such as glass or plastic,

the following measures against electrostatic discharge are strongly recommended:



Dissipating static charge with conductive materials

Preventing charge generation with moisture

Neutralizing the charge with ionizers

7. Directions for use

The LEDs should be operated with forward bias. The driving circuit must be designed so that the LEDs are not subjected to forward or reverse voltage while it is off. If reverse voltage is continuously applied to the LEDs, it may cause migration resulting in LED damage.

8. Other

- Above specification may be changed without notice. EVERLIGHT will reserve authority on material change for above specification.
- When using this product, please observe the absolute maximum ratings and the instructions for using outlined in these specification sheets. EVERLIGHT assumes no responsibility for any damage resulting from use of the product which does not comply

with the absolute maximum ratings and the instructions included in these specification sheets.

■ These specification sheets include materials protected under copyright of EVERLIGHT corporation. Please don't reproduce or cause anyone to reproduce them without EVERLIGHT's consent.