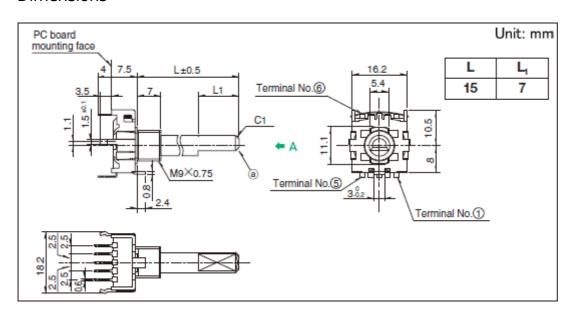


8-positions Low-profile Vertical Type SRBV Series

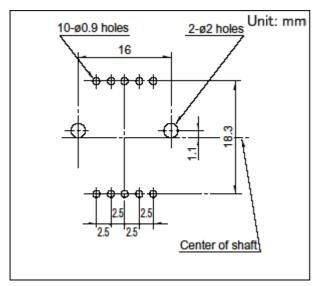
Poles			1
Positions			4
Changeover angle			30±3°
Changeover timing			Non shorting
Rotational torque			30±15mN·m
Actuator configuration			Flat
Actuator length			L: 15mm
Operating temperature range			-10℃ to +85℃
Rating (max.)/(min.) (Resistive load)			0.3A 16V DC/50μA 3V DC
Electrical performance	Contact resistance (Initial performance/After lifetime)		50 m Ω max./ 150 m Ω max.
	Insulation resistance		100MΩ min. 100V DC
	Voltage proof		100V AC for 1 minute
Mechanical performance	Terminal strength		5N for 1 minute
performance	Actuator strength	Rotational direction	0.6N·m
		Push direction	100N
	Wobble of actuator (load at the tip of shaft: 1N)	Measuring position from mounting surface	10mm
		Shaft wobble (max. value)	
		Applicable mounting dimension	15mm
Durability	Operating life without load		10,000 cycles 100m Ω max.
	Operating life with load (at max. rated load)		10,000 cycles 150m Ω max.

Environmental performance	Cold		-20±2℃ for 96h
	Dry heat		85±2℃ for 96h
	Damp heat		40±2℃, 90 to 95%RH for 96h
Minimum order unit (pcs.)		Japan	165
		Export	330

Dimensions

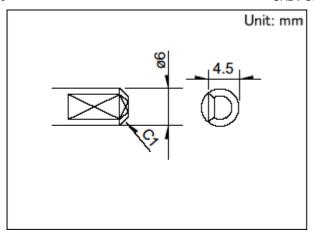


Mounting Hole Dimensions

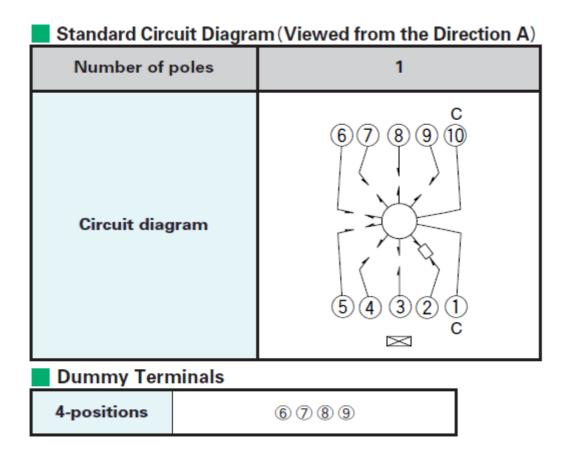


Viewed from direction A in the dimensions.

Operation Part Details (a)



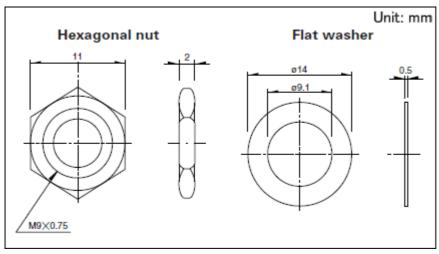
Circuit Diagram and Dummy Terminals



Packing Specifications

Bulk		
Number of packages (pcs.)	s 1 case / Japan	165
	1 case / export packing	330
Export package measurements (mm)		400×270×185

Attached Parts



The following parts are included with the product.

Soldering Conditions

Reference for Dip Soldering

Items	Preheating temperature -		
	Preheating time	-	
Dip soldering	Soldering temperature	260±5℃	
	Duration of immersion	10±1s	
Reference for Hand Solde	ring		
Soldering temperature		350±10℃	
Soldering time		3+1/0s	

Notes are common to this series/models.

- 1. This site catalog shows only outline specifications. When using the products, please obtain formal specifications for supply.
- 2. Please place purchase orders per minimum order unit (integer).
- 3. Products other than those listed in the above chart are also available. Please contact us for details.
- 4. This products can be used in vehicles.

 Although these products are designed to perform over a wide operating temperature range, please ensure that you receive and read the formal delivery specifications before use.