


Data Sheet of SAW Components



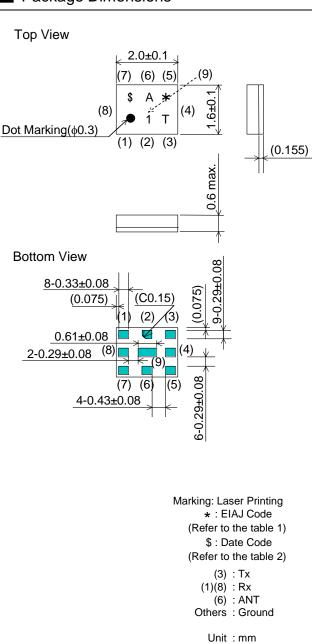
Note: Murata SAW Component is applicable for Cellular/Cordless phone (Terminal) relevant market only.

Please also read caution at the end of this document.



<u>Murata part number :SAYFH836MCC0F0A</u> [$Tx \rightarrow ANT$]

Package Dimensions



Specification

	Specification					
ltem ltem	-30 to 85°C	typ.				
Nominal Center Frequency(fc)	836.5MHz					
Insertion Loss						
1) 824 to 849 MHz	1.9 dB max.	1.7 dB max.	1.4 dB			
2) 826.4 to 846.6 MHz *	1.8 dB _{INT} max.	1.6 dB _{INT} max.	1.2 dB _{INT}			
Absolute Attenuation						
1) 0.1 to 470 MHz	35 dB min.	35 dB min.	43 dB			
2) 470 to 770 MHz	32 dB min.	32 dB min.	39 dB			
3) 779 to 804 MHz	30 dB min.	30 dB min.	45 dB			
4) 810 to 828 MHz	0.5 dB min.	0.5 dB min.	1 dB			
5) 860 to 869 MHz	3 dB min.	6.3 dB min.	9.7 dB			
6) 869 to 894 MHz	44 dB min.	44 dB min.	52 dB			
7) 921 to 960 MHz	25 dB min.	25 dB min.	40 dB			
8) 1475.9 to 1500.9 MHz	35 dB min.	35 dB min.	48 dB			
9) 1565.4 to 1605.8 MHz	40 dB min.	40 dB min.	46 dB			
10) 1648 to 1698 MHz	35 dB min.	35 dB min.	44 dB			
11) 1805 to 2170 MHz	35 dB min.	35 dB min.	40 dB			
12) 2400 to 2547 MHz	35 dB min.	35 dB min.	39 dB			
13) 2620 to 2690 MHz	32 dB min.	32 dB min.	43 dB			
14) 3296 to 3396 MHz	10 dB min.	10 dB min.	29 dB			
15) 4120 to 4245 MHz	5 dB min.	5 dB min.	14 dB			
16) 4944 to 12750 MHz	3 dB min.	3 dB min.	9 dB			
Ripple Deviation (824 to 849MHz)	1.1 dB max.	1.0 dB max.	0.4 dB			
Ripple Deviation any 5MHz (824 to 849MHz)	1.0 dB max.	1.0 dB max.	0.3 dB			
VSWR						
824 to 849MHz (Tx)	1.9 max.	1.9 max.	1.5			
824 to 849MHz (ANT)	1.9 max. 1.9 max. 1.5					
ANT Port Matching Impedance(nominal)	50Ω//6.8nH					
Tx Port Matching Impedance(nominal)	50Ω					
Rx Port Matching Impedance(nominal)	100Ω					
Input Signal Level	0.8W, 50000 hours (55°C)					

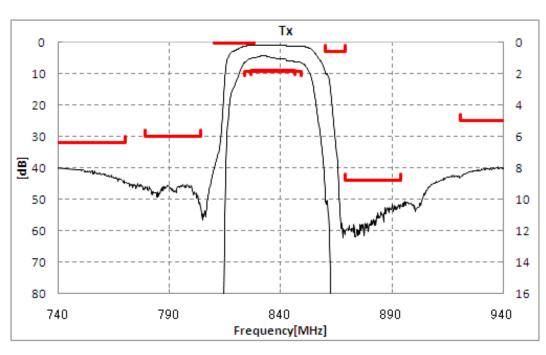
* Integration calculation (dB_{INT}):

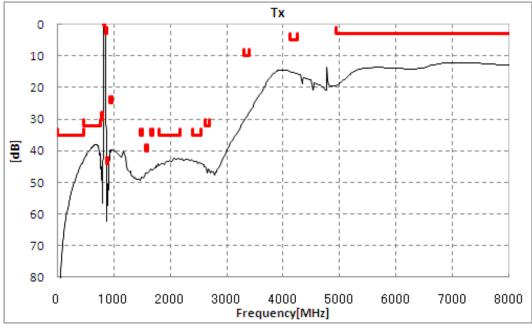
$$dB_{NT} = 10\log \left[\frac{\sum_{n=2}^{N} \left[\frac{\left(10^{(Loss(f_{n-1})/10)} + 10^{(Loss(f_{n})/10)} \right)}{2} \times \left(F_{n} - F_{n-1} \right) \right]}{F_{N} - F_{1}} \right]$$



Murata part number :SAYFH836MCC0F0A [Tx→ANT]

Frequency Performance



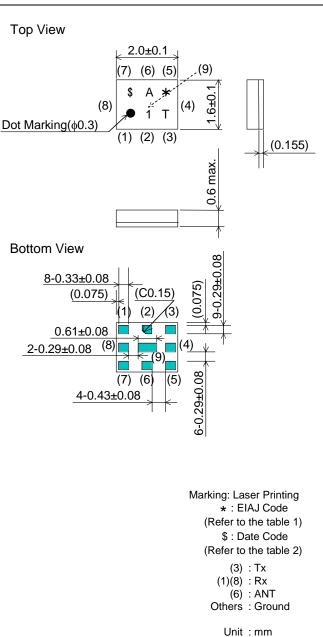


Feb 7, 2012 2/9



<u>Murata part number :SAYFH836MCC0F0A</u> [ANT→Rx]

Package Dimensions



Specification

			Specification					
	lten	n						
N		(5.)	-30 to 85°C 25±2°C typ.					
Nominal Cer		equency(tc)	881.5MHz					
Insertion Lo	SS							
1) 86	1) 869 to 894 MHz			2.0 dB max.	1.7 dB			
2) 871.	4 to	891.6 MHz *	2.4 dB _{INT} max.	2.0 dB _{INT} max.	1.6 dB _{INT}			
Absolute At	tenuati	on						
1) 0.	1 to	779 MHz	45 dB min.	45 dB min.	60 dB			
2) 77	9 to	824 MHz	45 dB min.	45 dB min.	61 dB			
3) 82	4 to	849 MHz	52 dB min.	52 dB min.	62 dB			
4) 846.	5 to	860 MHz	4 dB min.	4 dB min.	14 dB			
5) 91	4 to	1693 MHz	20 dB min.	20 dB min.	25 dB			
6) 169	3 to	1788 MHz	40 dB min.	40 dB min.	53 dB			
7) 178	8 to	2400 MHz	40 dB min.	40 dB min.	51 dB			
8) 240	8) 2400 to 2500 MHz			40 dB min.	50 dB			
9) 250	9) 2500 to 2592 MHz		40 dB min.	40 dB min.	50 dB			
10) 260	0) 2607 to 2682 MHz		35 dB min.	35 dB min.	50 dB			
11) 268	2682 to 5150 MHz		33 dB min.	33 dB min.	48 dB			
12) 515	2) 5150 to 12750 MHz		5 dB min.	5 dB min.	16 dB			
	,							
Ripple Devia	tion				0.3 dB			
(869 to 894)			1.6 dB max.	1.4 dB max.				
Ripple Devia	tion ar	ny 5MHz						
(869 to 894)	ИHz)	•	1.2 dB max.	1.2 dB max.	0.3 dB			
Amplitude B								
(869 to 894)			±1.0 dB max.	±1.0 dB max.	+0.4 dB			
Phase Balar			180±10deg.	180±10deg.				
	369 to 894MHz)		max.	nou±10deg. max.	180+4deg.			
VSWR	/SWR							
869 to 894N	Hz (Al	VT)	2.0 max.	1.5				
869 to 894N		. *	2.0 max.	2.0 max.	1.4			
ANT Port Mat	ching Im	pedance(nominal)	50Ω//6.8nH					
Tx Port Match	ing Imp	edance(nominal)	50Ω					
Rx Port Matcl	ing Imp	edance(nominal)		100Ω				

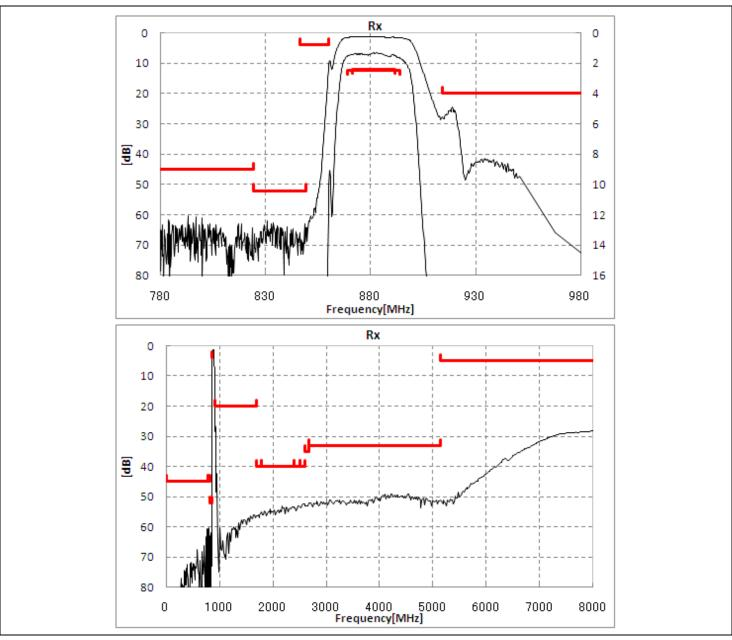
* Integration calculation (dB_{INT}):

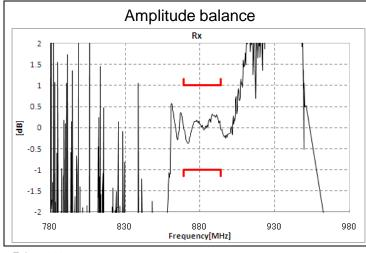
$$dB_{INT} = 10\log \left[\frac{\sum_{n=2}^{N} \left[\frac{\left(10^{(Loss(f_{n-1})/10)} + 10^{(Loss(f_{n})/10)}\right)}{2} \times \left(F_{n} - F_{n-1}\right) \right]}{F_{N} - F_{1}} \right]$$

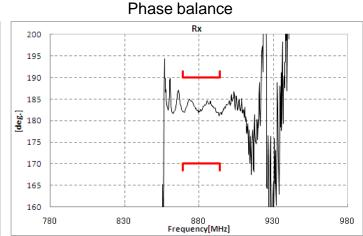


Murata part number :SAYFH836MCC0F0A [ANT→ Rx]

Frequency Performance





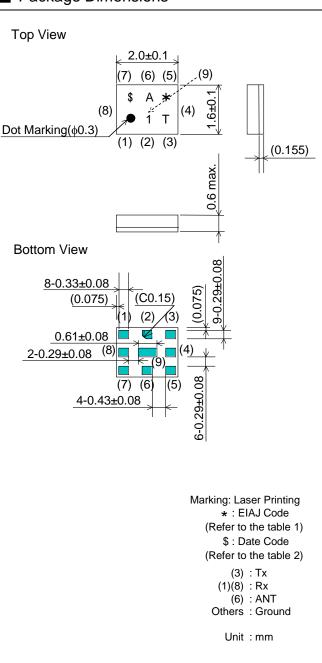


Feb 7, 2012



Murata part number :SAYFH836MCC0F0A [$Tx \rightarrow Rx$]

Package Dimensions



Specification

	H	em	Specification					
	ı	em	-30 to 85°C	25±2°C	typ.			
Isola	ation (differe	ntial mode)						
1)	824 to	849 MHz	55 dB min.	55 dB min.	65 dB			
2)	826.4 to	846.6 MHz*	56 dB _{INT} min.	56 dB _{INT} min.	67 dB _{INT}			
3)	869 to	894 MHz	50 dB min.	50 dB min.	56 dB			
4)	871.4 to	891.6 MHz*	51 dB _{INT} min.	51 dB _{INT} min.	57 dB _{INT}			
5)	1648 to	1698 MHz	40 dB min.	40 dB min.	65 dB			
Isola	ation (commo	on mode)						
1)	824 to	849 MHz	50 dB min.	50 dB min.	55 dB			
2)	2) 826.4 to 846.6 MHz*		52 dB _{INT} min.	52 dB _{INT} min.	57 dB _{INT}			

* Integration calculation (dB_{INT}):

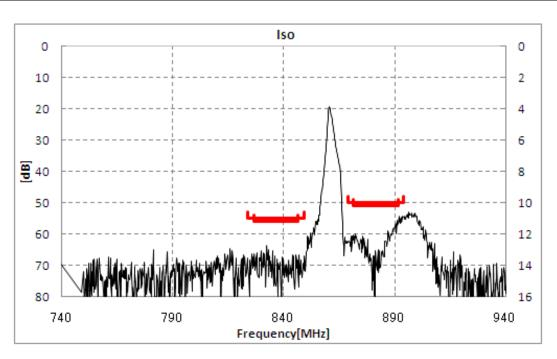
$$dB_{INT} = 10 \log \left[\frac{\sum_{n=2}^{N} \left[\frac{\left(10^{(Loss(f_{n-1})/10)} + 10^{(Loss(f_{n})/10)} \right)}{2} \times \left(F_{n} - F_{n-1} \right) \right]}{F_{N} - F_{1}} \right]$$

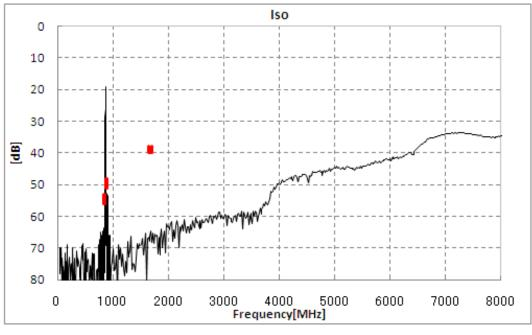


Murata part number: SAYFH836MCC0F0A

 $[Tx \rightarrow Rx]$

Frequency Performance



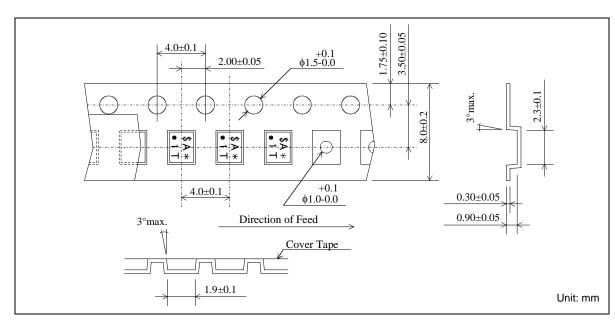


Feb 7, 2012 6/9

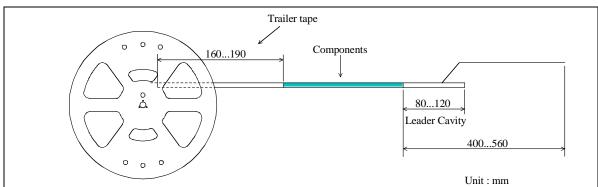


Murata part number: SAYFH836MCC0F0A

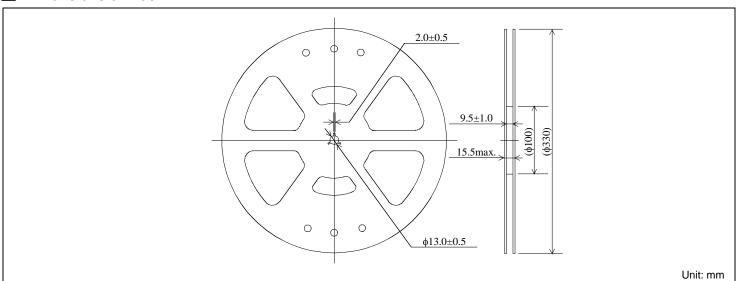
Dimensions of Carrier Tape



Dimensions of Tape



Dimensions of Reel

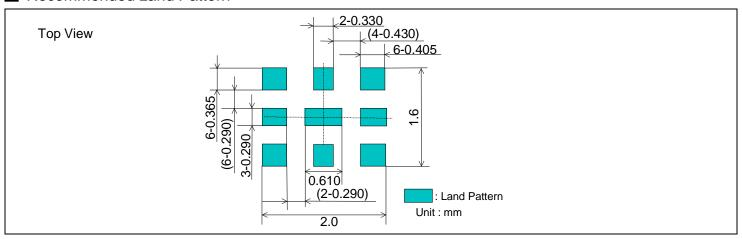


SAYFH836MCC0F0AR00 ... 10000pcs/reel SAYFH836MCC0F0AR05 ... 5000pcs/reel

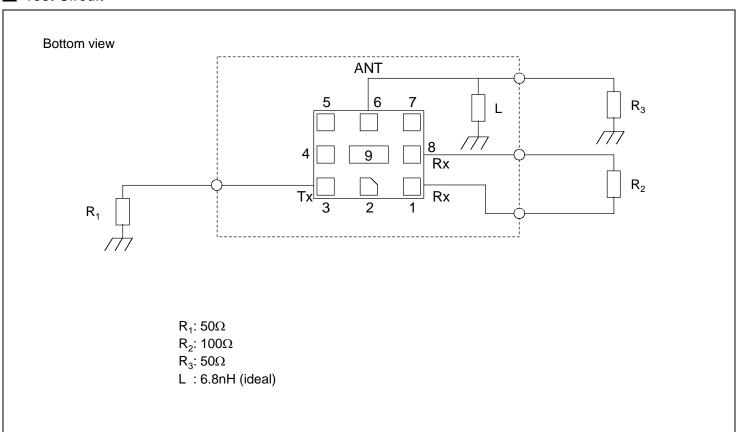


Murata part number: SAYFH836MCC0F0A

Recommended Land Pattern



Test Circuit



Feb 7, 2012 8/9



Murata part number: SAYFH836MCC0F0A

RoHS Compliance

This component is compliant with RoHS directive.

This component was always RoHS compliant from the first date of manufacture.

Caution - Limitation of Applications

This product is intended for the following applications only; however, please do not use this product in these applications where defects might directly cause damage to a third party's life, body or property.

- a. Mobile Telephone
- b. Cordless phone (except for Automotive use)
- c. PC (Including Notebook PC, Netbook PC, Tablet)
- d. Game
- e. Camera (except for Business/security use)
- f. Set Top Box
- g. Electronic dictionary
- h. Digital audio equipment
- •This catalog is for reference only and not an official product specification document, therefore, please review and approve our official product specification before ordering this product.

Marking code

Table 1 * : EIAJ Code

This rule of code is applied repeatedly every four year.

Г	2009	Jan.	Feb.	Mar.	Apr.	May	Jun.	Jul.	Aug.	Sep.	Oct.	Nov.	Dec.
	2013 2017	Α	В	С	D	Е	F	G	Н	J	K	L	M
Γ	2010	Jan.	Feb.	Mar.	Apr.	May	Jun.	Jul.	Aug.	Sep.	Oct.	Nov.	Dec.
	2014 2018	Ζ	Р	Ø	R	Ø	Т	J	٧	V	X	Y	Z
Г	2011	Jan.	Feb.	Mar.	Apr.	May	Jun.	Jul.	Aug.	Sep.	Oct.	Nov.	Dec.
	2015 2019	а	b	10	d	Φ	f	g	h	j	k	l	m
Г	2012	Jan.	Feb.	Mar.	Apr.	May	Jun.	Jul.	Aug.	Sep.	Oct.	Nov.	Dec.
	2016 2020	n	p	G	r	1	t	u	U	W	x	y	3

Table 2 \$: Date Code

date	1st	2nd	3rd	4th	5th	6th	7th	8th	9th	10th	
code	Α	В	С	D	Е	F	G	Η	J	K	
date	11th	12th	13th	14th	15th	16th	17th	18th	19th	20th	
code	L	М	Ν	Р	Q	R	S	T	U	V	
date	21st	22nd	23rd	24th	25th	26th	27th	28th	29th	30th	31st
code	W	Χ	Υ	Z	а	b	10	d	е	f	g

Feb 7, 2012 9/9



Murata part number: SAYFH836MCC0F0A

■Important notice

PLEASE READ THIS NOTICE BEFORE USING OUR PRODUCTS.

Please make sure that your product has been evaluated and confirmed from the aspect of the fitness for the specifications of our product when our product is mounted to your product.

All the items and parameters in this product specification/datasheet/catalog have been prescribed on the premise that our product is used for the purpose, under the condition and in the environment specified in this specification. You are requested not to use our product deviating from the condition and the environment specified in this specification. Please note that the only warranty that we provide regarding the products is its conformance to the specifications provided herein. Accordingly, we shall not be responsible for any defects in products or equipment incorporating such products, which are caused under the conditions other than those specified in this specification.

WE HEREBY DISCLAIMS ALL OTHER WARRANTIES REGARDING THE PRODUCTS, EXPRESS OR IMPLIED, INCLUDING WITHOUT LIMITATION ANY WARRANTY OF FITNESS FOR A PARTICULAR PURPOSE, THAT THEY ARE DEFECT-FREE, OR AGAINST INFRINGEMENT OF INTELLECTUAL PROPERTY RIGHTS.

The product shall not be used in any application listed below which requires especially high reliability for the prevention of such defect as may directly cause damage to the third party's life, body or property. You acknowledge and agree that, if you use our products in such applications, we will not be responsible for any failure to meet such requirements. Furthermore, YOU AGREE TO INDEMNIFY AND DEFEND US AND OUR AFFILIATES AGAINST ALL CLAIMS, DAMAGES, COSTS, AND EXPENSES THAT MAY BE INCURRED, INCLUDING WITHOUT LIMITATION, ATTORNEY FEES AND COSTS, DUE TO THE USE OF OUR PRODUCTS IN SUCH APPLICATIONS.

- Aircraft equipment.
- Aerospace equipment
- Undersea equipment.
- Power plant control equipment Medical equipment.
- Transportation equipment (vehicles, trains, ships, elevator, etc.).
- Traffic signal equipment.
- Disaster prevention / crime prevention equipment.
- Burning / explosion control equipment
- Application of similar complexity and/ or reliability requirements to the applications listed in the above.

We expressly prohibit you from analyzing, breaking, Reverse-Engineering, remodeling altering, and reproducing our product. Our product cannot be used for the product which is prohibited from being manufactured, used, and sold by the regulations and laws in the world.

We do not warrant or represent that any license, either express or implied, is granted under any our patent right, copyright, mask work right, or our other intellectual property right relating to any combination, machine, or process in which our products or services are used. Information provided by us regarding third-party products or services does not constitute a license from us to use such products or services or a warranty or endorsement thereof. Use of such information may require a license from a third party under the patents or other intellectual property of the third party, or a license from us under our patents or other intellectual property.

Please do not use our products, our technical information and other data provided by us for the purpose of developing of mass-destruction weapons and the purpose of military use.

Moreover, you must comply with "foreign exchange and foreign trade law", the "U.S. export administration regulations", etc.

Please note that we may discontinue the manufacture of our products, due to reasons such as end of supply of materials and/or components from our suppliers.



Murata part number: SAYFH836MCC0F0A

Customer acknowledges that Murata will, if requested by you, conduct a failure analysis for defect or alleged defect of Products only at the level required for consumer grade Products, and thus such analysis may not always be available or be in accordance with your request (for example, in cases where the defect was caused by components in Products supplied to Murata from a third party).

The product shall not be used in any other application/model than that of claimed to Murata.

Customer acknowledges that engineering samples may deviate from specifications and may contain defects due to their development status.

We reject any liability or product warranty for engineering samples.

In particular we disclaim liability for damages caused by

- the use of the engineering sample other than for evaluation purposes, particularly the installation or integration in the product to be sold by you,
 - deviation or lapse in function of engineering sample,
 - •improper use of engineering samples.

We disclaims any liability for consequential and incidental damages.

If you can't agree the above contents, you should inquire our sales.