

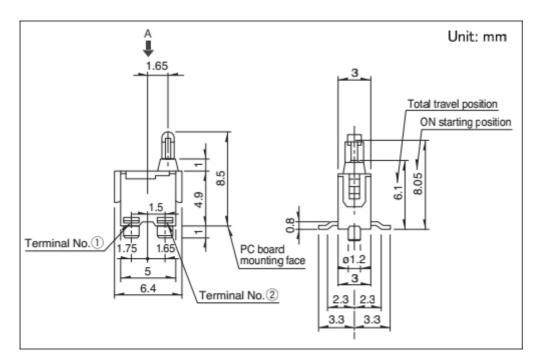
General-purpose Type SPPB Series

Operating direction		Vertical	
Poles		1	
Positions		1	
Operation part shape		Push	
Terminal type		For PC board (Reflow)	
Operating force		0.35N max.	
Packaging style		Taping	
Operating temperature range		-40℃ to +85℃	
Rating (max.)/(min.) (Resistive load)		0.1A 30V DC/50µA 3V DC	
Electrical performance	Contact resistance (Initial/After operating life)	1Ω max./ $2Ω$ max.	
	Insulation resistance	100MΩ min. 100V DC	
	Voltage proof	100V AC for 1 minute	
Mechanical performance	Terminal strength	3N for 1 minute	
	Actuator strength	10N	
Durability	Operating life without load	50,000 cycles $2Ω$ max.	
	Operating life with load Rating (max.) (Resistive load)	50,000 cycles 2Ω max.	
Environmental performance	Cold	-40℃ 500h	
	Dry heat	85℃ 500h	
	Damp heat	60℃, 90 to 95%RH 500h	
Minimum order unit (pcs.)	Japan	600	

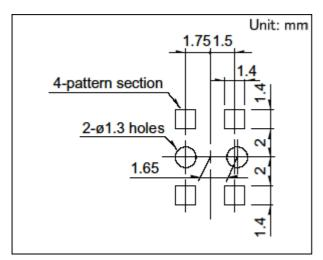
Export

2,400

Dimensions

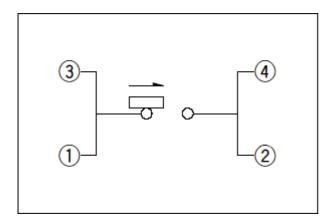


Land Dimensions

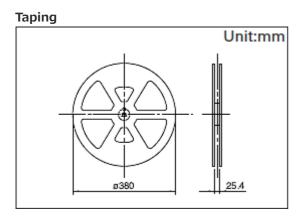


Viewed from direction A in the dimensions.

Circuit Diagram



Packing Specifications



Number of package (pcs.)	s 1 reel	600
VI 7	1 case / Japan	1,200
	1 case / export packing	2,400
Tape width (mm)		24
Export package measurements (mm)		406×406×160

Soldering Conditions

Example of Reflow Soldering Condition

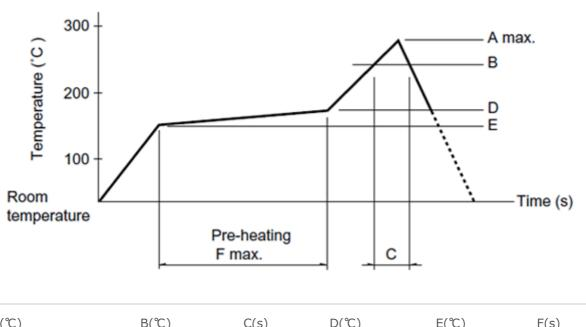
1. Heating method

Double heating method with infrared heater.

2. Temperature measurement

Thermocouple 0.1 to 0.2VCA (K) or CC (T) at soldering portion (copper foil surface) . A heat resisting tape should be used for fixed measurement.

3. Temperature profile



A(℃) 3s max.	B(℃)	C(s)	D(°C)	E(°C)	F(s)
250	230	40	180	150	120

- (1) The condition mentioned above is the temperature on the mounting surface of a PC board. There are cases where the PC board's temperature greatly differs from that of the switch, surface depending on the PC board's material, size, thickness, etc. The above-stated conditions shall also apply to switch surface temperatures.
- (2) Soldering conditions differ depending on reflow soldering machines. Prior verification of soldering condition is highly recommended.

Reference for Hand Soldering

Soldering temperature	350±5℃
Soldering time	5s max.

Notes are common to this series/models.

- 1. This site catalog shows only outline specifications. When using the products, please obtain formal specifications for supply.
- 2. Please place purchase orders per minimum order unit (integer).
- 3. This products can be used in vehicles.

 Although these products are designed to perform over a wide operating temperature range, please ensure that you receive and read the formal delivery specifications before use.