

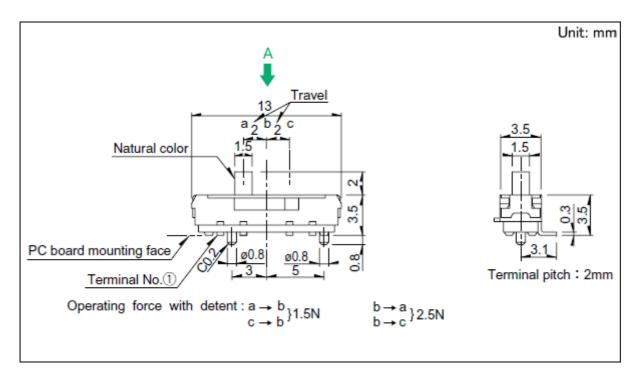
3.5(H)mm, 2.0mm-travel Type SSSS2 Series

Travel			2mm
Actuator directions			Vertical
Actuator length			2mm
Poles			1
Positions			3
Operating force		Refer to the dimensions.	
Changeover timing			Non shorting
Soldering			Reflow
Operating temperature range			-40℃ to +85℃
Rating (max.)/(min.) (Resistive load)			0.3A 6V DC/50μA 3V DC
Electrical performance	Contact resistance (Initial performance/After lifetime)		70m Ω max./130m Ω max.
	Insulation resistance		100MΩ min. 500V DC
	Voltage proof		500V AC for 1 minute
Mechanical performance	Terminal strength		3N for 1 minute
	Actuator strength	Operating direction	20N
		Pulling direction	10N
Durability	Operating life without load		10,000 cycles 100m Ω max.
	Operating life with load (at max. rated load)		10,000 cycles 130m Ω max.
Environmental performance	Cold		-20℃ 500h
	Dry heat		85℃ 500h
	Damp heat		60℃, 90 to 95%RH 500h
Minimum order unit (pcs.) Japan			1,000

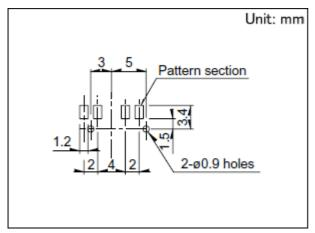
Export

4,000

Dimensions

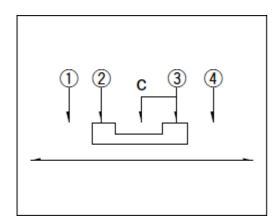


Land Dimensions

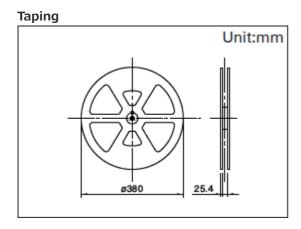


Viewed from direction A in the dimensions.

Circuit Diagram



Packing Specifications



Number of package (pcs.)	es 1 reel	1,000
(600.)	1 case / Japan	2,000
	1 case / export packing	4,000
Tape width (mm)		24
Export package measurements (mm)		406×406×190

Soldering Conditions

Example of Reflow Soldering Condition

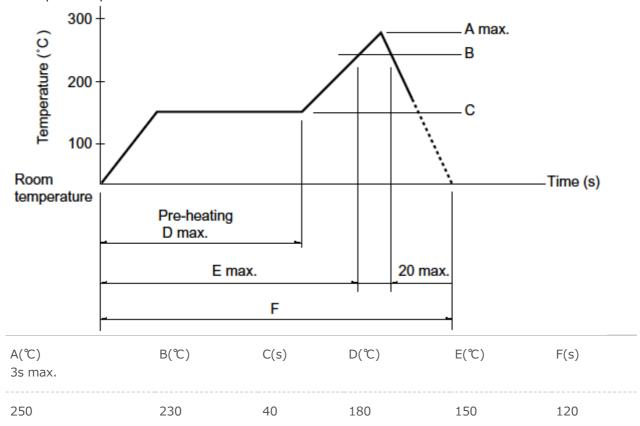
1. Heating method

Double heating method with infrared heater.

2. Temperature measurement

Thermocouple 0.1 to 0.2 Φ CA (K) or CC (T) at soldering portion (copper foil surface). A heat resisting tape should be used for fixed measurement.

3. Temperature profile



- (1) The condition mentioned above is the temperature on the mounting surface of a PC board. There are cases where the PC board's temperature greatly differs from that of the switch, depending on the PC board's material, size, thickness, etc. The above-stated conditions shall also apply to switch surface temperatures.
- (2) Soldering conditions differ depending on reflow soldering machines. Prior verification of soldering condition is highly recommended.

Reference for Hand Soldering

Soldering temperature	350±10℃
Soldering time	4s max.

Notes are common to this series/models.

- 1. This site catalog shows only outline specifications. When using the products, please obtain formal specifications for supply.
- 2. Please place purchase orders per minimum order unit (integer).
- 3. Products other than those listed in the above chart are also available. Please contact us for details.