

Technical Data Sheet 0603 Package Top Phototransiator

Features

MPT603Series

- 0603 package
- High photo sensitivity
- Small junction capacitance
- Pb free
- The product itself will remain within RoHS compliant version.

Descriptions

- The device is a phototransistor in miniature SMD package which is flat top view lens.
- The device is Spectrally matched to visible and infrared emitting diode.

Applications

• Infrared applied system

Devices Selection Guide

LED Part No.	Thickness	Lens Color
MPT6036C/3T	0.6mm	Clear
MPT6038C/3T	0.8mm	Clear
MPT60363T	0.6mm	Black
MPT60383T	0.8mm	Black

Everlight Electronics Co., Ltd. http://www.everlight.com Rev 1 Page: 1 of 10

Device No: DPT-0000110 Prepared date: 05-14-2010 Prepared by: JAINE TSAI

LifecyclePhase:正式發行 Expired Period: Forever

Revision : 1

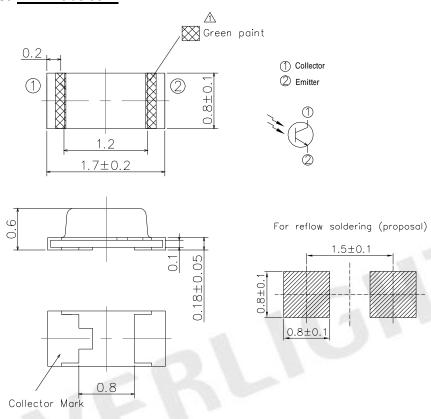
Release Date: 2010-05-26 19:22:07.0



Package Dimensions

MPT603Series

MPT6036C/3T & MPT60363T



Notes: 1. All dimensions are in millimeters

2.Tolerances unless dimensions ±0.1mm

Everlight Electronics Co., Ltd. http://www.everlight.com Rev 1 Page: 2 of 10

Device No: DPT-0000110 Prepared date: 05-14-2010 Prepared by: JAINE TSAI

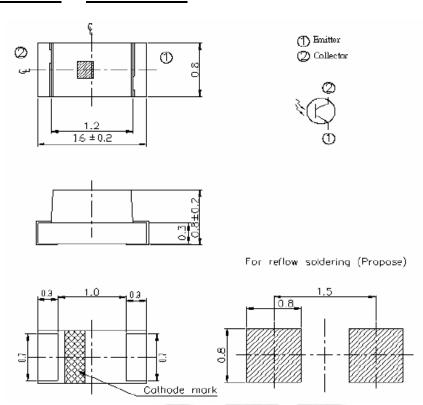
Revision : 1 Release Date:2010-05-26 19:22:07.0



Package Dimensions

MPT603Series

MPT6038C/3T & MPT60383T



Notes: 1.All dimensions are in millimeters

2. Tolerances unless dimensions ±0.1mm

Absolute Maximum Ratings (Ta=25)

Parameter	Symbol	Rating	Units
Collector-Emitter Voltage	V_{CEO}	30	V
Emitter-Collector-Voltage	V_{ECO}	5	V
Collector Current	I_{C}	20	mA
Operating Temperature	T_{opr}	-40 ~ +85	
Storage Temperature	T_{stg}	-40 ~ +100	
Soldering Temperature *1	T_{sol}	260	
Power Dissipation at(or below)	P_{c}	75	mW
25 Free Air Temperature			

Notes: *1:Soldering time 5 seconds.

Everlight Electronics Co., Ltd. http://www.everlight.com Rev 1 Page: 3 of 10



MPT603Series

Electro-Optical Characteristics (Ta=25) is for clear type

Parameter	Symbol	ool Condition		Тур	Max	Unit
Rang Of Spectral Bandwidth	0.1		Min 400		1100	nm
Wavelength Of Peak Sensitivity	P			940		nm
Collector-Emitter Breakdown Voltage	BV _{CEO}	I _C =100 µ A Ee=0mW/cm ²	30			V
Emitter-Collector Breakdown Voltage	$\mathrm{BV}_{\mathrm{ECO}}$	$I_E=100 \mu A$ $Ee=0 \text{mW/cm}^2$	5			V
Collector-Emitter Saturation Voltage	V _{CE(sat)}	I _C =2mA I _B =100 µ A			0.4	V
Collector Dark Current	I_{CEO}	V _{CE} =20V Ee=0mW/cm ²			100	nA
Rise Time	$t_{\rm r}$	V _{CE} =5V		15		c
Fall Time	$t_{ m f}$	$I_{C}=1mA$ $R_{L}=1000$		15	100	μS

Electro-Optical Characteristics (Ta=25) is for black type

Parameter	Symbol	Condition	Min	Тур	Max	Unit
Rang Of Spectral Bandwidth	0.1	1 1 1	730		1100	nm
Wavelength Of Peak Sensitivity	P			940		nm
Collector-Emitter Breakdown Voltage	BV _{CEO}	$I_C=100 \mu A$ $Ee=0mW/cm^2$	30			V
Emitter-Collector Breakdown Voltage	$\mathrm{BV}_{\mathrm{ECO}}$	$I_E=100 \mu A$ $Ee=0 mW/cm^2$	5			V
Collector-Emitter Saturation Voltage	V _{CE(sat)}	I _C =2mA I _B =100 µ A			0.4	V
Collector Dark Current	I_{CEO}	V _{CE} =20V Ee=0mW/cm ²			100	nA
Rise Time	$t_{\rm r}$	V _{CE} =5V		15		C
Fall Time	t_{f}	$I_C=1mA$ $R_L=1000$		15		μS

Everlight Electronics Co., Ltd. http://www.everlight.com Rev 1 Page: 4 of 10

Device No: DPT-0000110 Prepared date: 05-14-2010 Prepared by: JAINE TSAI

Revision : 1 Release Date:2010-05-26 19:22:07.0



MPT603Series

Bin Range of on state collector current

MPT6036C/3T

Bin	Min	Max	Unit	Condition
A1	0.27	0.66		$V_{CE}=5V$
A2	0.54	1.00	mA	$Ee=1mW/cm^2$
A3	0.81	1.32		p=940nm

MPT6038C/3T

Bin	Min	Max	Unit	Condition
B1	0.90	1.54		$V_{CE}=5V$
B2	1.26	1.87	mA	$Ee=1mW/cm^2$
В3	1.51	2.42		p=940nm

MPT60363T

Bin	Min	Max	Unit	Condition
A1	0.27	0.66	0 0 0	$V_{\rm CE}=5V$
A 2	0.54	1.00	mA	$Ee=1mW/cm^2$
A2	0.54	1.00		p=940nm

		1100		
MPT60383T				
Bin	Min	Max	Unit	Condition
B1	0.90	1.54		$V_{\text{CE}}=5V$
			mA	$V_{CE}=5V$ $Ee=1mW/cm^2$
B2	1.26	1.87		p=940nm

Everlight Electronics Co., Ltd. http://www.everlight.com Rev 1 Page: 5 of 10 Device No: DPT-0000110 Prepared by: JAINE TSAI Prepared date: 05-14-2010 Revision : 1 Release Date:2010-05-26 19:22:07.0



Precautions For Use

MPT603Series

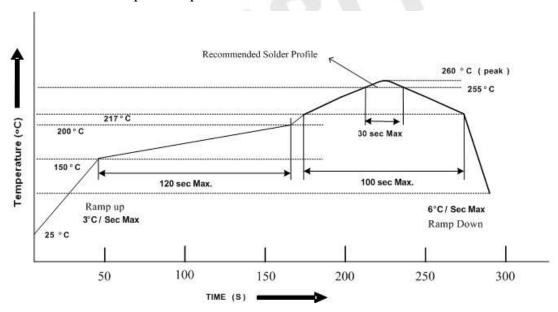
1. Over-current-proof

Customer must apply resistors for protection, otherwise slight voltage shift will cause big current change (Burn out will happen).

- 2. Storage
- 2.1 Do not open moisture proof bag before devices are ready to use.
- 2.2 Shelf life in sealed bag from the bag seal date:

18 months at $10^{\circ}\text{C} \sim 30^{\circ}\text{C}$ and < 90% RH.

- 2.3 After opening the package, the devices must be stored at $10^{\circ}\text{C}\sim30^{\circ}\text{C}$ and $\leq 60\%\text{RH}$, and used within 168 hours(floor life).
- 2.4 If the moisture absorbent material(desiccant material) has faded or unopened bag has exceeded the shelf life or devices(out of bag) have exceeded the floor life, baking treatment is required.
- 2.5 If baking is required, refer to IPC/JEDEC J-STD-033 for bake procedure or recommend the following conditions :
 - 192 hours at $40^{\circ}\text{C} + 5/-0^{\circ}\text{C}$ and < 5 % RH (reeled/tubed/loose units) or
 - 96 hours at $60^{\circ}\text{C} \pm 5^{\circ}\text{C}$ and < 5 % RH (reeled/tubed/loose units) or
 - 24 hours at $125^{\circ}\text{C} \pm 5^{\circ}\text{C}$, not suitable for reel or tubes.
- 3. Soldering Condition
- 3.1 Pb-free solder temperature profile



Everlight Electronics Co., Ltd.

T 0000110

Rev 1

Page: 6 of 10

Device No: DPT-0000110
Revision: 1

http://www.everlight.com Prepared date: 05-14-2010

Prepared by: JAINE TSAI

Release Date: 2010-05-26 19:22:07.0

LifecyclePhase:正式發行

Expired Period: Forever



MPT603Series

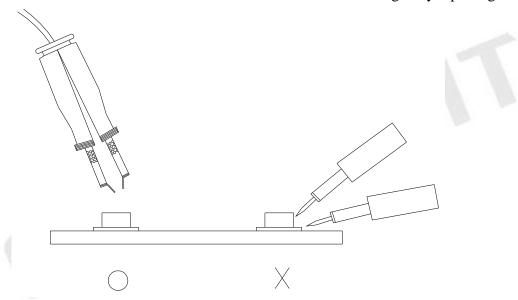
- 3.2 Reflow soldering should not be done more than two times.
- 3.3 When soldering, do not put stress on the LEDs during heating.
- 3.4 After soldering, do not warp the circuit board.

4. Soldering Iron

Each terminal is to go to the tip of soldering iron temperature less than 350 for 3 seconds within once in less than the soldering iron capacity 25W. Leave two seconds and more intervals, and do soldering of each terminal. Be careful because the damage of the product is often started at the time of the hand solder.

5.Repairing

Repair should not be done after the LEDs have been soldered. When repairing is unavoidable, a double-head soldering iron should be used (as below figure). It should be confirmed beforehand whether the characteristics of the LEDs will or will not be damaged by repairing.



Everlight Electronics Co., Ltd. http://www.everlight.com Rev 1 Page: 7 of 10

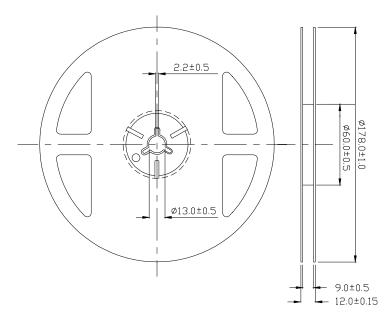
Device No: DPT-0000110 Prepared date: 05-14-2010 Prepared by: JAINE TSAI

Revision : 1 Release Date:2010-05-26 19:22:07.0 LifecyclePhase:正式發行 Expired Period: Forever



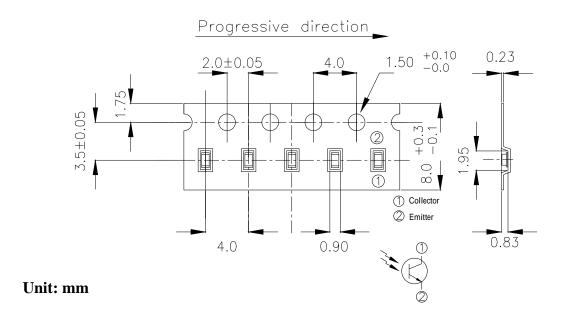
Package Dimensions MPT6036C/3T & MPT60363T

MPT603Series



Note: The tolerances unless mentioned is ± 0.1 mm, Unit = mm

Carrier Tape Dimensions:(Quantity: 3000pcs/reel)



Everlight Electronics Co., Ltd.

Device No: DPT-0000110

Revision: 1

LifecyclePhase:正式發行

http://www.everlight.com

Rev 1

Page: 8 of 10

Prepared date: 05-14-2010

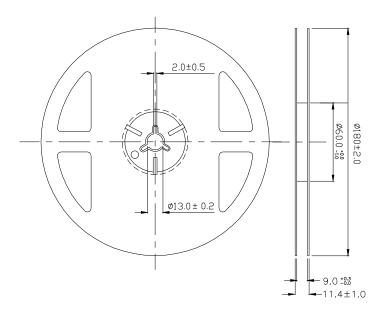
0 Prepared by: JAINE TSAI Release Date:2010-05-26 19:22:07.0

Expired Period: Forever



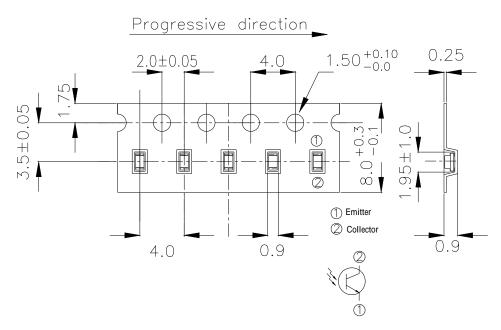
Package Dimensions MPT6038C/3T MPT60383T

MPT603Series



Note: The tolerances unless mentioned is ± 0.1 mm, Unit = mm

Carrier Tape Dimensions:(Quantity: 3000pcs/reel)



Note: The tolerances unless mentioned is ± 0.1 mm, Unit = mm

Revision

: 1

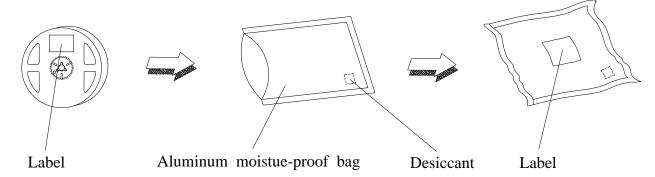
Everlight Electronics Co., Ltd. http://www.everlight.com Rev 1 Page: 9 of 10 Device No: DPT-0000110 Prepared date: 05-14-2010 Prepared by: JAINE TSAI

Release Date:2010-05-26 19:22:07.0



Packing Procedure

MPT603Series



Label Form Specification



CPN: Customer's Production Number

P/N: Production Number QTY: Packing Quantity

CAT: Ranks

HUE: Peak Wavelength

REF: Reference

LOT No: Lot Number

MADE IN TAIWAN: Production Place

Notes

- 1. Above specification may be changed without notice. EVERLIGHT will reserve authority on material change for above specification.
- 2. When using this product, please observe the absolute maximum ratings and the instructions for using outlined in these specification sheets. EVERLIGHT assumes no responsibility for any damage resulting from use of the product which does not comply with the absolute maximum ratings and the instructions included in these specification sheets.
- 3. These specification sheets include materials protected under copyright of EVERLIGHT corporation. Please don't reproduce or cause anyone to reproduce them without EVERLIGHT's consent.

EVERLIGHT ELECTRONICS CO., LTD.

Office: No 25, Lane 76, Sec 3, Chung Yang Rd, Tucheng, Taipei 236, Taiwan, R.O.C Tel: 886-2-2267-2000, 2267-9936

Fax: 886-2267-6244, 2267-6189, 2267-6306

http://www.everlight.com

Everlight Electronics Co., Ltd. http://www.everlight.com Rev 1 Page: 10 of 10

Device No: DPT-0000110 Prepared date: 05-14-2010 Prepared by: JAINE TSAI

Revision: 1 Release Date: 2010-05-26 19:22:07.0