

GBJ35005(H) THRU GBJ3510(H)

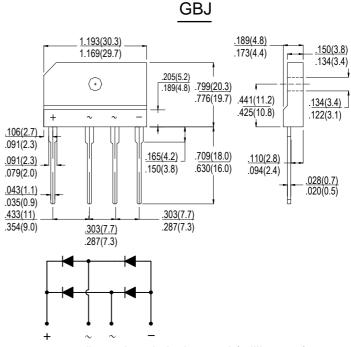
SINGLE PHASE 35.0 AMP GLASS PASSIVATED BRIDGE RECTIFIER

Features

- · Glass passivated die construction
- · Low forward voltage drop
- · High current capability
- · High surge current capability
- · Plastic material-UL flammability 94V-0

Mechanical Data

- · Case: Molded plastic, GBJ
- Terminals: Plated Leads Solderable per MIL-STD-202, Method 208
- Polarity: As Marked on Case
- · Mounting Position: Any
- · Marking: Type Number
- · Lead Free: For RoHS / Lead Free Version



dimensions in inches and (millimeters)

Maximum Ratings and Electrical Characteristics

Rating at 25°C ambient temperature unless otherwise specified. Single Phase, half wave, 60Hz, resistive or inductive load. For capacitive load, derate current by 20%.

TYPE NUMBER(NOTE 1)	SYMBOL	GBJ 35005(H)	GBJ 3501(H)	GBJ 3502(H)	GBJ 3504(H)	GBJ 3506(H)	GBJ 3508(H)	GBJ 3510(H)	UNITS
Peak Repetitive Reverse Voltage Working Peak Reverse Voltage	Vrrm Vrwm	50	100	200	400	600	800	1000	٧
DC Blocking Voltage	VDC								
RMS Reverse Voltage	VRMS	35	70	140	280	420	560	700	V
Average Rectified Output Current (Note 2)@T _C =90 ℃	IF(AV)	35.0							Α
Non-Repetitive Peak Forward Surge Current 8.3ms Single half sine-wave superimposed on rated load (JEDEC Method)	Іғѕм	350							А
I ² t Rating for Fusing (t < 8.3ms)	l²t	664						A ² s	
Forward Voltage per element @IF=17.5A	VFM	1.05							٧
Peak Reverse Current @TA=25 ℃ At Rated DC Blocking Voltage @TA=125 ℃	lr	5.0 500							uA
Typical Junction Capacitance per leg	CJ	75							pF
Between junction and ambient, Without heatsink	RөJA	22							- °C/W
Between junction and case, With heatsink	Rejc	0.8							
Operating and Storage Temperature Range	Т _Ј ,Тѕтс	-55to+150							$^{\circ}\mathbb{C}$

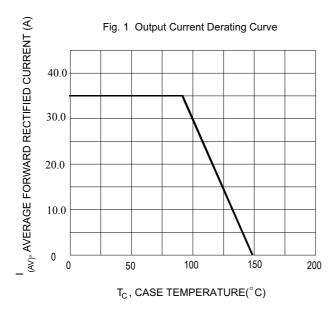
Note:1. "H": Halogen Free.

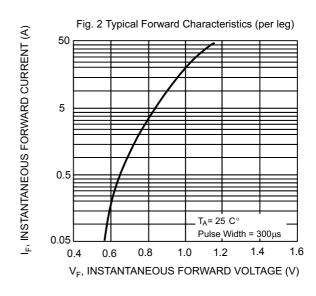
2. Unit case mounted on aluminum piate heatsink.

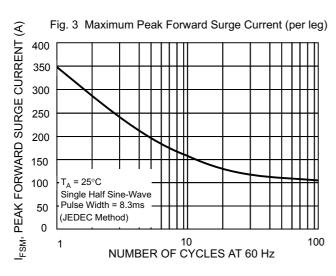
version:02 1 of 3 www.dyelec.com

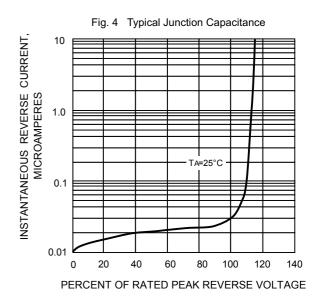


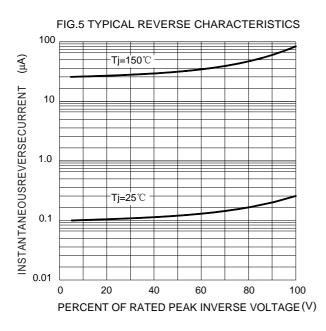
GBJ35005(H) THRU GBJ3510(H)













GBJ35005(H) THRU GBJ3510(H)

Important Notice and Disclaimer

- Reproducing and modifying information of the document is prohibited without permission from DIYI.
- DIYI reserves the right to make changes to this document and its products and specifications at any time without notice. Customers should obtain and confirm the latest product information and specifications before final design, purchase or use.
- DIYI disclaims any and all liability arising out of the application or use of any product including damages incidentally and consequentially occurred.
- DIYI does not assume any and all implied warranties, including warranties of fitness for particular purpose, non-infringement and merchantability.
- Applications shown on the here in document are examples of standard use and operation. Customers are responsible in comprehending the suitable use in particular applications.
 - DIYI makes no representation or warranty that such applications will be suitable for the specified use without further testing or modification.
- The products shown herein are not designed and authorized for equipments requiring high level of reliability or relating to human life and for any applications concerning life-saving or life-sustaining, such as medical instruments, transportation equipment, aerospace machinery et cetera. Customers using or selling these products for use in such applications do so at their own risk and agree to fully indemnify DIYI for any damages resulting from such improper use or sale.
- Since DIYI uses lot number as the tracking base, please provide the lot number for tracking when complaining.

version:02 3 of 3 www.dyelec.com