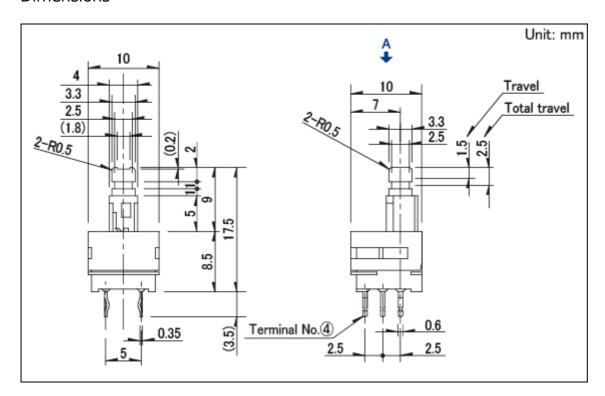


# 1.5mm-travel Vertical Type SPPH1 Series

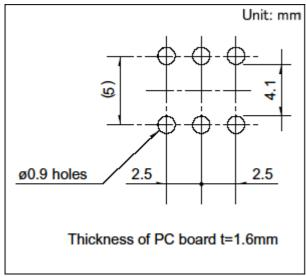
Changeover timing		Non shorting
Travel		1.5mm
Total travel		2.5mm
Operating force		2(+1, -0.7)N
Mounting method		PC board
Poles		2
Knob style		Standard
Operation		Momentary
Terminal type		Snap-in
Operating temperature range		-10℃ to +60℃
Rating (max.)/(min.) (Resistive load)		0.1A 30V DC/50μA 3V DC
Electrical performance	Contact resistance (Initial performance/After lifetime)	$20$ m $\Omega$ max./ $40$ m $\Omega$ max.
	Insulation resistance	100MΩ min. 500V DC
	Voltage proof	500V AC for 1 minute
Mechanical performance	Terminal strength	5N for 1 minute
	Actuator strength Operating direction	50N
Durability	Operating life without load	10,000 cycles $40mΩ$ max.
	Operating life with load (at max. rated load)	10,000 cycles $40mΩ$ max.
Environmental	Cold	-20℃ 96h
performance	Dry heat	85°C 96h
	Damp heat	40℃, 90 to 95%RH 96h
Minimum order unit (pcs.) Japan		800

Export 4,000

#### **Dimensions**

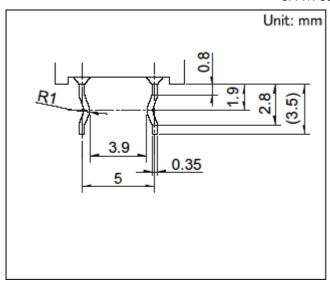


## Mounting Hole Dimensions

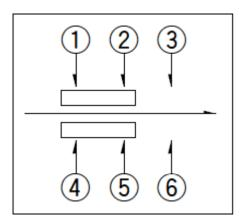


Viewed from direction A in the dimensions.

### **Terminal Configuration**



# Circuit Diagram



# Packing Specifications

#### Bulk

Number of packages 1 case / Japan (pcs.)	800
1 case / export packing	4,000
Export package measurements (mm)	400×270×290

## **Soldering Conditions**

#### **Reference for Dip Soldering**

Items	Preheating temperature	-
	Preheating time	-
Dip soldering	Soldering temperature	260±5℃
	Duration of immersion	10±1s

#### **Reference for Hand Soldering**

Soldering temperature	350±5℃	

Soldering time 3+1/0s

#### Notes are common to this series/models.

- 1. This site catalog shows only outline specifications. When using the products, please obtain formal specifications for supply.
- 2. Please place purchase orders per minimum order unit (integer).
- 3. Products other than those listed in the above chart are also available. Please contact us for details.
- 4. This products can be used in vehicles.

  Although these products are designed to perform over a wide operating temperature range, please ensure that you receive and read the formal delivery specifications before use.