

Specification of Electret Condenser Microphone

(RoHS Compliance&Halogen-Free)

Customer Name :	Foster
Customer Model:	557570
GoerTek Model :	B4012AP422-003

(GoerTek	CUSTOMER APPROVAL
DESIGN	Arthur Apr.17 2012	
CHECK	Dave Apr.17 2012	
STANDARD	Aimee Apr.17 2012	
APPROVAL	Worden Apr.17 2012	





Restricted

1 Security warning

- 1.1 The information contained in this document is the exclusive property of GoerTek Inc. and should not be disclosed to any third party without the written consent of GoerTek Inc.
- 1.2 This product and all of it's part are ROHS Compliance and observe halogen free and Sb 2O3 free.

2 Publication history

Version	Modified P/O No.	Date	Description	Design	Approval
1.0	/	2012.04.17	New Design	Arthur	Worden



Contents

1	Test Condition	- 4
2	Electrical Characteristics	- 4
3	Frequency Response Curve and Limits – – – – – – – – – – – – – – – – – – –	- 4
4	Measurement Circuit	- 5
5	Test setup Drawing	- 5
6	Mechanical Characteristics	- 6
	6.1 Appearance Drawing	- 6
	6.2 Weight	- 6
7	Soldering	- 7
	7.1 Jig for soldering	_ 7
	7.2 Cautions	- 7
8	Reliability Test	- 8
	8.1 Vibration Test	- 8
	8.2 Drop Test — — — — — — — — — — — — — — — — — — —	- 8
	8.3 High Temperature Test	- 8
	8.4 Low Temperature Test	- 8
	8.5 Humidity Test — — — — — — — — — — — — — — — — —	- 8
	8.6 Soldering Heat Shock — — — — — — — — — — — — — — — — — — —	- 8
	8.7 Temperature Shock Test	- 8
	8.8 ESD Shock Test — — — — — — — — — — — — — — — — — — —	- 8
9	Packing	- 9
	9.1 Packing Specification	- 9
	9.2 Packing Explain	- 10
10	Stock and Transportation	- 10
	10.1 Stock	- 10
	10.2 Transportation	- 10
	10.3 Storage Temperature Range	- 10
	10.4 Operating Temperature Range	- 10
11	Output Inspection standard	- 10



PRODUCT SPECIFICATIONS

Type : Electret Condenser Microphone

Model: B4012AP422-003

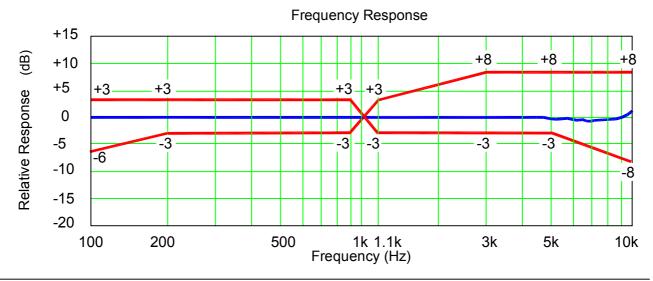
1 Test Condition (Vs=2.1V, $RL=2.21k\Omega$, L=50cm)

Standard Conditions (Re. IEC 60268-4)	Temperature	Humidity	Air pressure
Environment Conditions	+15℃~+35℃	25%RH~75%RH	86kPa \sim 106kPa
Judgement Conditions	+20℃±2℃	60%RH~70%RH	86kPa \sim 106kPa

2 Electrical Characteristics

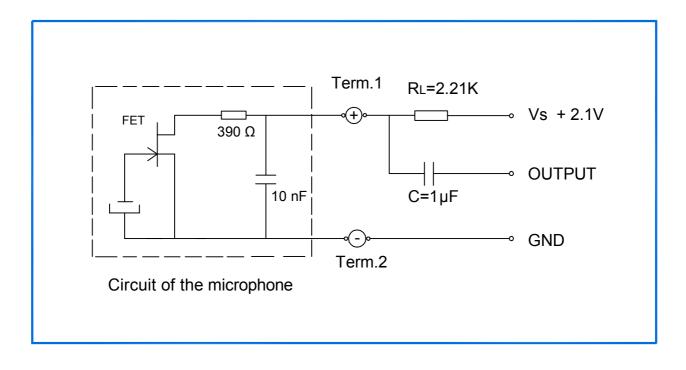
Item	Symbol	Test Conditions	Min	Тур	Max	Unit
Sensitivity	S	f=1kHz, Pin=1Pa	-44	-42	-40	dB 0dB=1V/Pa
Output Impedance	Zout	f=1kHz, Pin=1Pa			2.2k	Ω
Directivity	D(θ)	Omnidirectional				dB
Current Consumption	Ι	Vs=2.1V , RL=2.21kΩ	100		260	μA
S/N Ratio	S/N(A)	f=1kHz, Pin=1Pa A-Weighted Curve	58			dB
Decreasing Voltage Characteristic	∆S	f=1kHz, Pin=1Pa Vs=2.0 1.5V			3	dB
Operating Voltage Range	Vs		1.1		10	V
Input SPL					120	dB

3 Frequency Response Curve and Limits

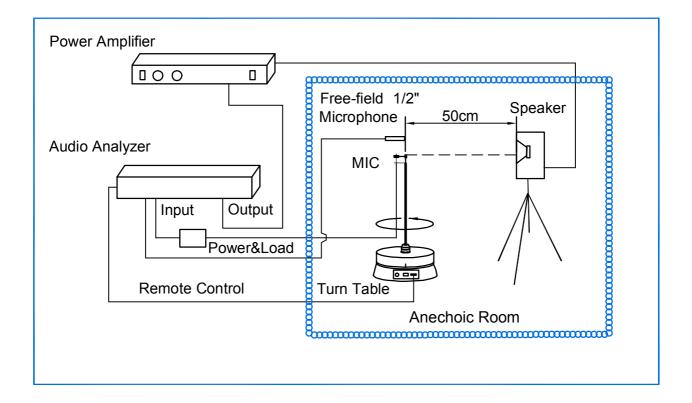




4 Measurement Circuit



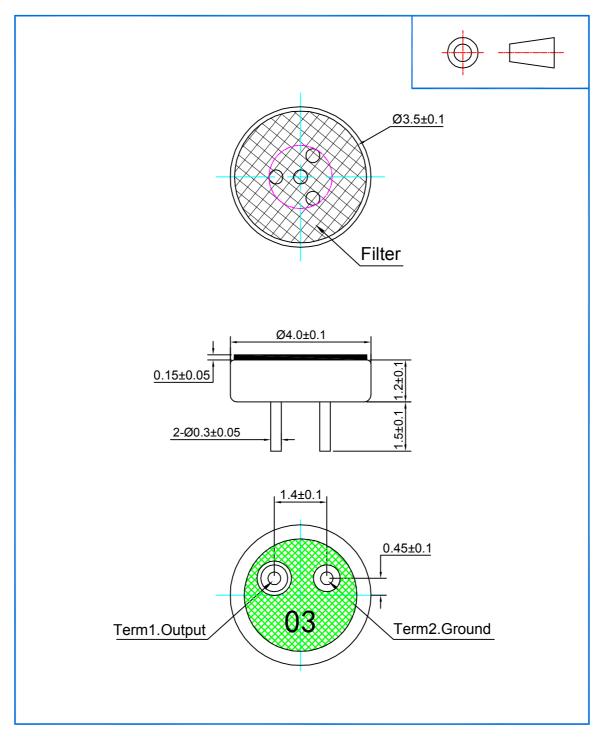
5 Test Setup Drawing





6 Mechanical Characteristics

6.1 Appearance Drawing (Unit: mm)



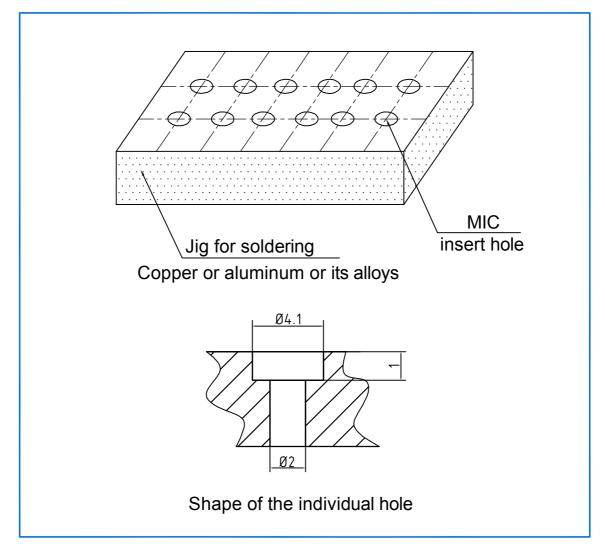
6.2 Weight

Less than 0.2g.



7 Soldering

7.1 Jig for soldering (Unit: mm)



7.2 Cautions

- 7.2.1 We use antistatic welding machine which can control soldering temperature automatically during soldering process.
- 7.2.2 The temperature of the high-frequency electric welding machine is set at 310 $^\circ\!\!C$ and welding time less than 2 seconds.
- 7.2.3 ECM should be fixed on the soldering jig which has higher heat radiation effects during soldering process.
- 7.2.4 ECM may be destroyed by static electricity easily, so the measures for eliminating static electricity should be executed.
- 7.2.5 Don't do the X-ray inspection on ECM after being assembled on the main board.
- 7.2.6 Don't do the cleaning process with any kind of volatile solvent (Acetone, TCE, alcohol, etc.,), water, or detergent. Any dust or particle got into ECM can reduce the sensitivity of the microphone.
- 7.2.7 Process conditions may affect the acoustic characteristics.
- 7.2.8 Wave soldering conditions may affect the acoustic characteristics.



8 Reliability Test

1

Г

8.1 Vibration Test	To be no interference in operation after vibrations,10Hz to 55 Hz for 1 minute full amplitude 1.52mm,for 2 hours at three axises in state of standard packing,sensitivity to be within \pm 3dB from initial sensitivity. (The measurement to be done after 2 hours of conditioning at +15 °C ~+35°C, R.H 25% ~75%)
8.2 Drop Test	To be no interference in operation after dropped to concrete floor 6 time from 1 meter height in state of Outer packing, sensitivity to be within ± 3 dB from initial sensitivity. (The measurement to be done after 2 hours of conditioning at +15 °C ~+35°C, R.H 25% ~75%)
8.3 High Temperature Test	After exposure at +85°C for 200 hours, sensitivity to be within ±3dB from initial sensitivity. (The measurement to be done after 2 hours of conditioning at +15 $^{\circ}C$ +35 $^{\circ}C$, R.H 25% ~75%)
8.4 Low Temperature Test	After exposure at -40°C for 200 hours, sensitivity to be within ±3dB from initial sensitivity. (The measurement to be done after 2 hours of conditioning at +15 \degree C ~+35 \degree C, R.H 25% ~75%)
8.5 Humidity Test	After exposure at +50 $^{\circ}$ C and 95% relative humidity for 120 hours, sensitivity to be within ±3dB from initial sensitivity. (The measurement to be done after 2 hours of conditioning at +15 $^{\circ}$ C ~+35 $^{\circ}$ C, R.H 25% ~75%)
8.6 Temperature Cycle Test	After exposure at -25 $^{\circ}$ C for 30 minutes, at 20 $^{\circ}$ C for 10 minutes, at+70 $^{\circ}$ C for 30 minutes,at 20 $^{\circ}$ C for 10 minutes,5 cycles,sensitivity to be within ±3dB from initial sensitivity. (The measurement to be done after 2 hours of conditioning at +15 $^{\circ}$ C \sim +35 $^{\circ}$ C, R.H 25% \sim 75%)
8.7 Temperature Shock Test	After exposure at -25 $^{\circ}$ C for 60 minutes, at+70 $^{\circ}$ C for 60 minutes(change time 20 seconds), 32 cycles,sensitivity to be within ±3dB from initial sensitivity. (The measurement to be done after 2 hours of conditioning at +15 $^{\circ}$ C ~+35 $^{\circ}$ C, R.H 25% ~75%)
8.8 ESD Shock Test	The microphone under test must be discharged between each ESD exposure without ground. (contact:±8kV,air:±15kV) There is no interference in operation after 10 times exposure.

٦



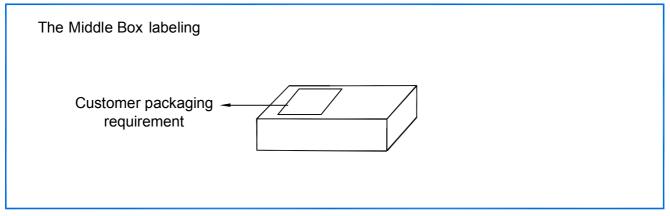
9 Packing

9.1 Packing Specification

	Drawing(Unit: mm)	Qty(pcs.)	Material	Marking
Packing		100	Plastic Lid	
Packing		100	Plastic Tray	
Middle Box		20×100	Paper	Particular for Customer's P.O
Outer Box		30×2000	Paper	Particular for Customer's P.O



9.2 Packing explain



10 Stock and Transportation

- 10.1 Keep ECM in warehouse with less than 75% humidity and without sudden temperature change, acid air, any other harmful air or strong magnetic field.
- 10.2 The ECM with normal pack can be transported by ordinary conveyances.Please protect products against moist, shock, sunburn and pressure during transportation.
- 10.3 Storage Temperature Range : -25 °C ~+70 °C
- 10.4 Operating Temperature Range : $-25^{\circ}C \sim +70^{\circ}C$

11 Output Inspection standard

Output inspection standard is excuted according to 《ISO2859-1:1999》.