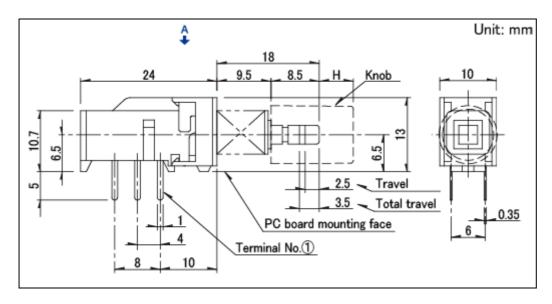


2.5mm-travel Large-sized Horizontal Type SPUN Series

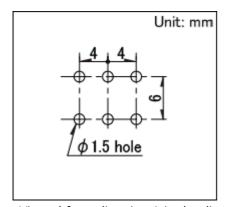
Changeover timing		Non shorting		
Travel		2.5mm		
Total travel		3.5mm		
Rating		Standard		
Operating force		2±1N		
Mounting method		PC board		
Poles		2		
Operation		Momentary		
Terminal type		Straight		
Operating temperature range		-10℃ to +60℃		
Rating (max.)/(min.) (Resistive load)		0.1A 30V DC/50μA 3V DC		
Electrical performance	Contact resistance (Initial performance/After lifetime)		20 m Ω max./ 40 m Ω max.	
	Insulation resistance		100MΩ min. 500V DC	
	Voltage proof		500V AC for 1 minute	
Mechanical	Terminal strength		5N for 1 minute	
performance	Actuator strength	Operating direction	50N	
		Pulling direction	50N	
Durability	Operating life without load		$30,000$ cycles $40m\Omega$ max.	
	Operating life with load (at max. rated load)		10,000 cycles $40mΩ$ max.	
Environmental performance	Cold		-20℃ 96h	
	Dry heat		85℃ 96h	
	Damp heat		40℃, 90 to 95%RH 96h	

Minimum order unit (pcs.)	Japan	250
	Export	1,250

Dimensions

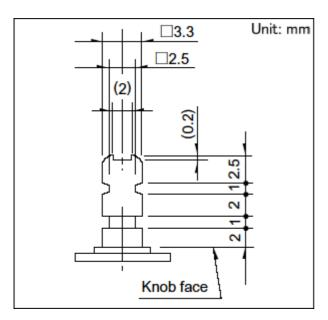


Mounting Hole Dimensions

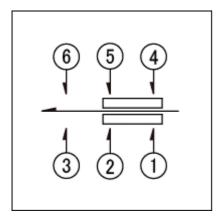


Viewed from direction A in the dimensions.

Actuator Configuration at Front Edge



Circuit Diagram



Packing Specifications

Bulk

Number of package (pcs.)	s 1 case / Japan	250
(1000)	1 case / export packing	1,250
Export package measurements (mm)		400×270×290

Soldering Conditions

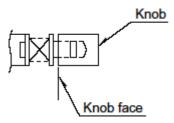
Reference for Dip Soldering

Items	Preheating temperature	100℃ max.	
	Preheating time	60s max.	
Dip soldering	Soldering temperature	260±5℃	
	Duration of immersion	10±1s	
Reference for Hand Solderin	g		
Soldering temperature		350±5℃	
Soldering time		3+1/0s	

Products Line of Knob

Knob outline drawing		Model	Knob attachment height (H)	
Square knob	11.9	Color:Black	UE201011	(2)
Round knob	e10.2	Color:Black	UE200011	(6)

We recommend the use of adhesive to secure the knob when mounting onto switches.



Notes are common to this series/models.

- 1. This site catalog shows only outline specifications. When using the products, please obtain formal specifications for supply.
- 2. Please place purchase orders per minimum order unit (integer).
- 3. Products other than those listed in the above chart are also available. Please contact us for details.