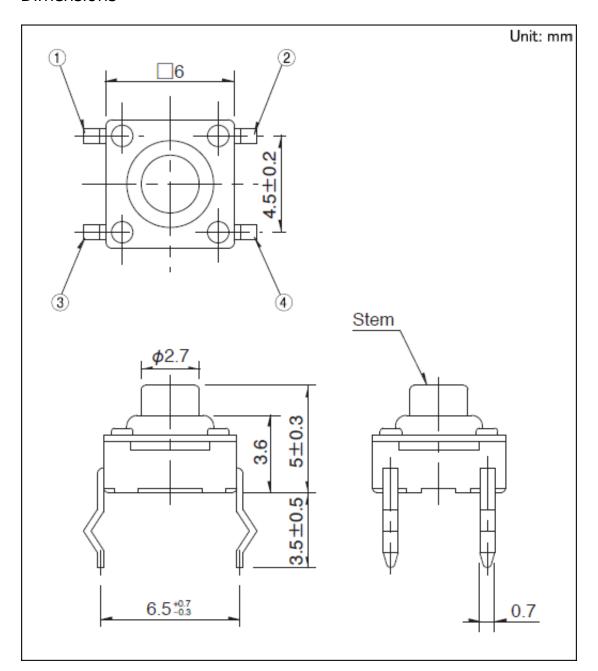


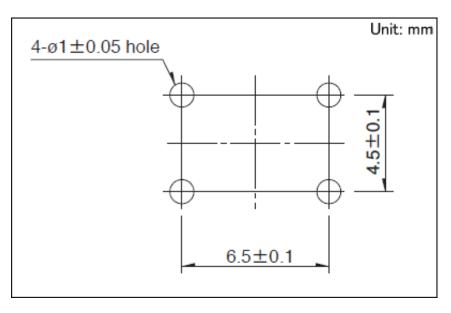
# 6.0mm Square Dust-proof Type (Snap-in) SKHW Series

Туре		Snap-in
Operating force Operating direction Travel		1.57N
		Top push
		0.3mm
Operating life (5mA 5V DC)		1,000,000 cycles
Initial contact resistance		100m $\Omega$ max.
Stem color		Dark gray
Stem height		h=5mm
Series type		Sharp feeling type
Operating temperature range		-40℃ to +90℃
Rating (max.)		50mA 12V DC
Rating (min.)		10μA 1V DC
Electrical performance	Insulation resistance	100M $\Omega$ min. 100V DC for 1min.
performance	Voltage proof	250V AC for 1 min.
Durability	Vibration	10 to 55 to 10Hz/min., the amplitude is 1.5mm for all the frequencies, in the 3 direction of X, Y and Z for 2 hours respectively
Environmental	Cold	-40±2℃ for 96h
performance	Dry heat	90±2℃ for 96h
	Damp heat	60±2℃, 90 to 95%RH for 96h
Minimum order unit	Japan	1,000
(pcs.)	Export	1,000

#### **Dimensions**

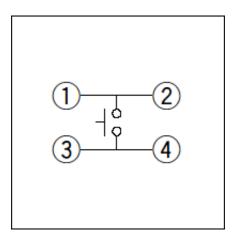


## Mounting Hole Dimensions



Viewed from mounting face.

## Circuit Diagram



## **Packing Specifications**

#### Bulk

Number of package (pcs.)	s 1 case / Japan	10,000
. ,	1 case / export packing	30,000
Export package mea	surements (mm)	309×476×347

## **Soldering Conditions**

#### **Conditions for Auto-dip**

-	
Items	Condition
Flux built-up	Mounting surface should not be exposed to flux
Preheating temperature	Ambient temperature of the soldered surface of PC board. 100℃ max.
Preheating time	60s max.
Soldering temperature	260℃ max.
Duration of immersion	5s max.
Number of soldering	2 times max.
Manual Soldering	
Items	Condition

360℃ max.

Soldering temperature

Duration of soldering	3s max.
Capacity of soldering iron	60W max.

- 1. Consult with us for availability of TACT switch™ washing.
- 2. Prevent flux penetration from the top side of the TACT switch™.
- 3. Switch terminals and a PC board should not be coated with flux prior to soldering.
- 4. The second soldering should be done after the switch returns to normal temperature.
- 5. Use the flux with a specific gravity of at least 0.81. (EC-19s-8 by TAMURA Corporation, or their equivalents.)

#### Notes are common to this series/models.

- 1. This site catalog shows only outline specifications. When using the products, please obtain formal specifications for supply.
- 2. Please use 1.6mm thick PC boards.
- 3. Please place purchase orders per minimum order unit (integer).
- 4. Please contact us for automotive use products.