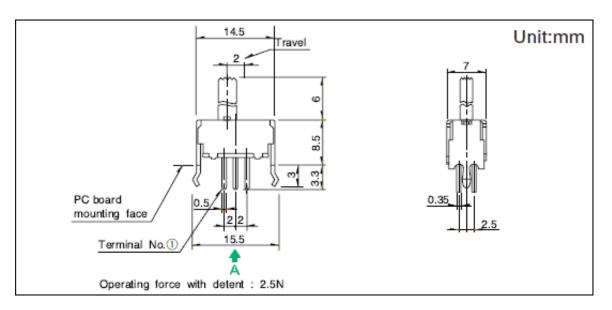


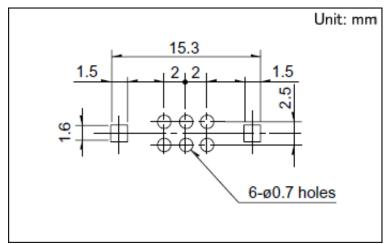
8.5(H)mm, 2.0mm-travel Type SSSF Series

Travel			2mm
Actuator directions			Vertical
Actuator length			6mm
Poles			2
Positions			2
Operating force			Refer to the dimensions.
Mounting method			Snap-in (t1.6)
Changeover timing			Non shorting
Soldering			Manual, Dip
Operating temperature range			-40℃ to +85℃
Rating (max.)/(min.) (Resistive load)			0.1A 30V DC/10µA 1V DC
Electrical performance	Contact resistance (Initial performance/After lifetime)		25mΩ max./65mΩ max.
	Insulation resistance		100MΩ min. 500V DC
	Voltage proof		500V AC for 1 minute
Mechanical performance	Terminal strength		5N for 1 minute
	Actuator strength	Operating direction	30N
		Pulling direction	30N
Durability	Operating life without load		10,000 cycles 45mΩ max.
	Operating life with load (at max. rated load)		10,000 cycles 65mΩ max.
Environmental performance	Cold		-40℃ 500h

Dimensions

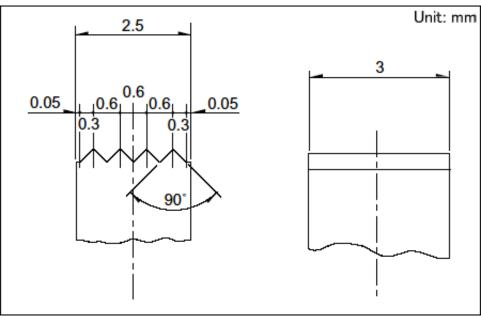


Mounting Hole Dimensions

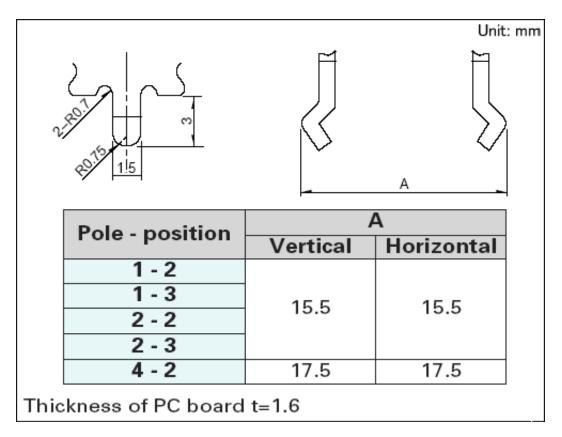


Viewed from direction A in the dimensions.

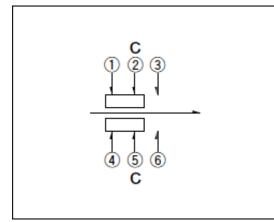
Actuator Configuration



Shape of Frame Leg



Circuit Diagram



Packing Specifications

Bulk

Number of packages 1 case / Japan (pcs.)	800
1 case / export packing	4,000
Export package measurements (mm)	400×270×290

Soldering Conditions

Reference for Dip Soldering

Items	Preheating temperature	100℃ max.
	Preheating time	60s max.
Dip soldering	Soldering temperature	260±5℃
	Duration of immersion	10±1s

Reference for Hand Soldering

Soldering temperature	350±10℃
Soldering time	3+1/0s

Notes are common to this series/models.

- 1. This site catalog shows only outline specifications. When using the products, please obtain formal specifications for supply.
- 2. Please place purchase orders per minimum order unit (integer).
- 3. Products other than those listed in the above chart are also available. Please contact us for details.