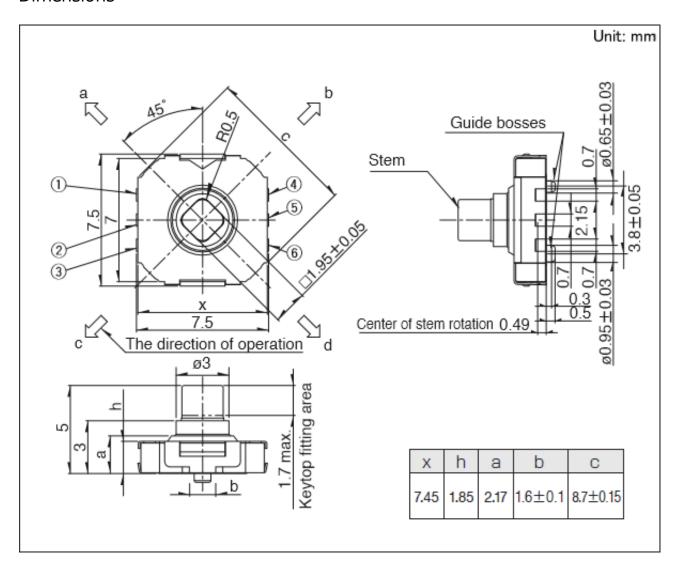


4-direction Type with Center-push Function (Surface Mount) SKRH Series

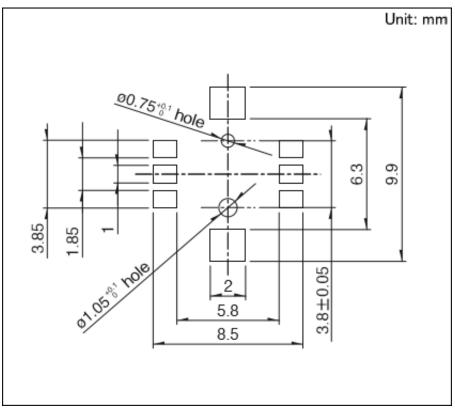
Туре				Surface mount
Operating force	4-di	4-direction		1.2N
	Cen	Center push		2.35N
Travel	4-direction			0.25mm
	Cen	Center push		0.15mm
Operating life (5mA 5V DC)				1,000,000 cycles for each direction
Initial contact resistance			100m Ω max.	
Stem color			Natural	
Guide bosses			With	
Operating temperature range			-40°C to +85°C	
Ratings (max.)/(min.) (Resistive load)			50mA 12V DC/10μA 1V DC	
Electrical performance	Directional resolution			4-direction
	Insulation resistance			100MΩ min. 100V DC
	Voltage proof			100V AC for 1 minute
Mechanical performance	Directional operating force			1.2±0.69N
	Push operating force			2.35±0.69N
	Actuator streng	gth Op	erating direction	
Durability	Operating life	Ce	nter push	1,000,000 cycles
Environmental performance	Cold			-40±2℃ for 96h
	Dry heat			90±2℃ for 96h

Damp heat		60±2℃, 90 to 95%RH for 96h	
Minimum order unit (pcs.)	Japan	1,300	
	Export	1,300	

Dimensions

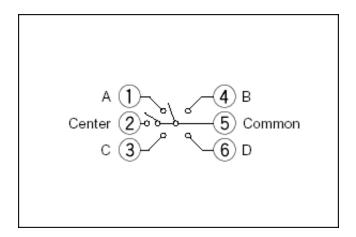


Land Dimensions



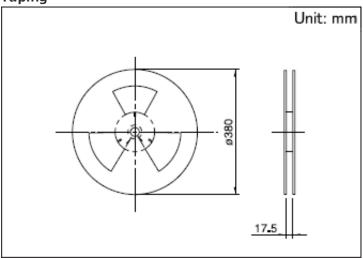
Viewed from mounting face

Circuit Diagram



Packing Specifications

Taping



Number of package (pcs.)	1 reel	1,300
	1 case / Japan	10,400
	1 case / export packing	10,400
Tape width (mm)		16
Export package measurements (mm)		401×401×214

Soldering Condition

Example of Reflow Soldering Condition

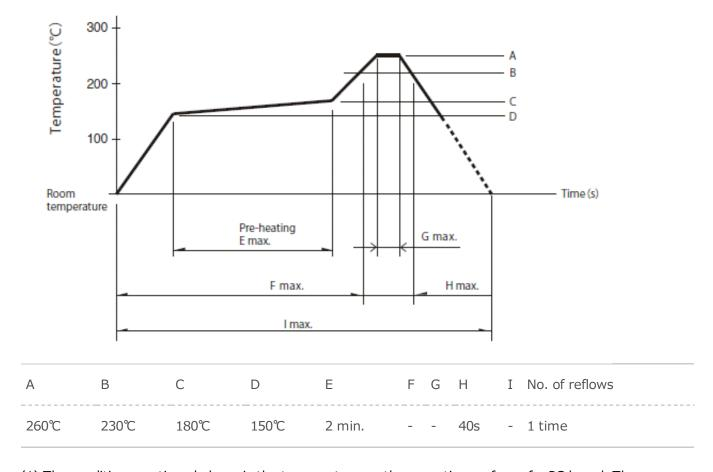
1. Heating method:

Double heating method with infrared heater.

2. Temperature measurement:

Thermocouple 0.1 to 0.2 Φ CA (K) or CC (T) at solder joints (copper foil surface). A heat resisting tape should be used to fix thermocouple.

3. Temperature profile



- (1) The condition mentioned above is the temperature on the mounting surface of a PC board. There are cases where the PC board's temperature greatly differs from that of the switch, depending on the PC board's material, size, thickness, etc. The above-stated conditions shall also apply to switch surface temperatures.
- (2) Soldering conditions differ depending on reflow soldering machines. Prior verification of soldering condition is highly recommended.

Reference for Hand Soldering

Tip temperature	350±5℃
Soldering time	3s max.
No. of solders	1 time

Notes are common to this series/models.

- 1. This site catalog shows only outline specifications. When using the products, please obtain formal specifications for supply.
- 2. 4-directional operating force and travel are measured at 4.3mm height from the bottom of the switch.
- 3. Please place purchase orders for taping products per minimum order unit (1 reel or a case).