# MESSRS:

## SPECIFICATION FOR APPROVAL

## 产品规格书

DESCRIPTION : SMD BUZZER

PART NO. : KLJ-8540-3627

USER' S PART NO. :

DATE : 2009. 03. 30

CUSTOMER APPROVED :

| Approved By | Checked By | Made By |
|-------------|------------|---------|
|             |            |         |

## 常州市凯丽金电子有限公司

地址: 常州市新北区漓江路

网址: www.kailijin.cn 邮箱: 866@kailijin.cn 电话: 0519-88671999 手机: 13656128000

## KLJ-8540A-3627

DATE:2009.03.30

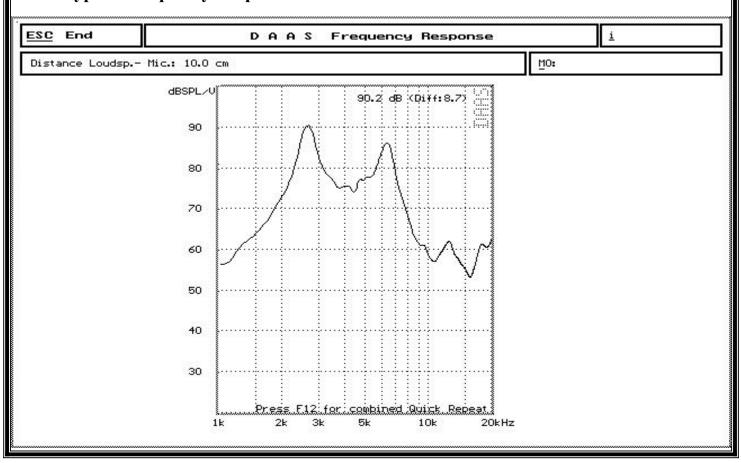
#### 1. Electrical Characteristics

VER .:0

| Oscillation Frequency (Hz)     | 2731                        |  |
|--------------------------------|-----------------------------|--|
| Operating Voltage (Vp-p)       | 2.5 ~4.5                    |  |
| Rated Voltage (Vp-p)           | 3.6                         |  |
| Current Consumption (mA/max.)  | 90 at Rated Voltage         |  |
| Sound Pressure Level (dB/min.) | 86 at 10cm at Rated Voltage |  |
| Coil Resistance (Ω)            | 16 ± 3                      |  |
| Operating Temperature (°C)     | <b>-20</b> ∼ +60            |  |
| Storage Temperature (°C)       | <b>-</b> 30 ∼ +80           |  |
| Environmental protection rule  | ROHS                        |  |

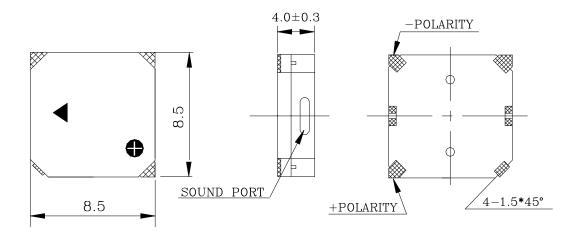
 $\overline{PS : Vp-p} = 1/2 duty$ , square wave

### 2 . Typical Frequency Response Curve



#### 3. Dimensions and Material

#### 3-1 Shape

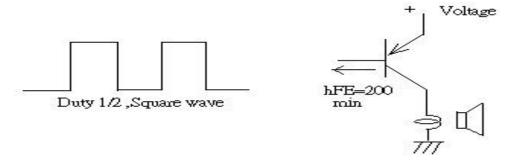


Unit: mm TOL:  $\pm 0.3$ 

#### 3-2 Material

| Housing       | LCP plastic resin (Color : Black) |
|---------------|-----------------------------------|
| Leading Pin   | Tin Plated Brass                  |
| Weight (Gram) | 0.6                               |

### 4 . Recommend Driving Circuit



The base current Ib should high enough so that it saturates the collector current of the transistor with the CB load.

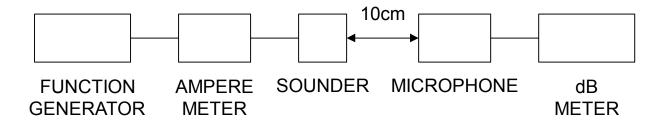
#### **5. TESTING METHOD**

#### · Standard Measurement conditions


Temperature:  $25\pm2$   $\mathcal{C}$  Humidity: 45-60%

#### · Acoustic Characteristics

The oscillation frequency, current consumption and sound pressure are measured by the measuring instruments shown below.



In the measuring test, buzzers is placed as follows:



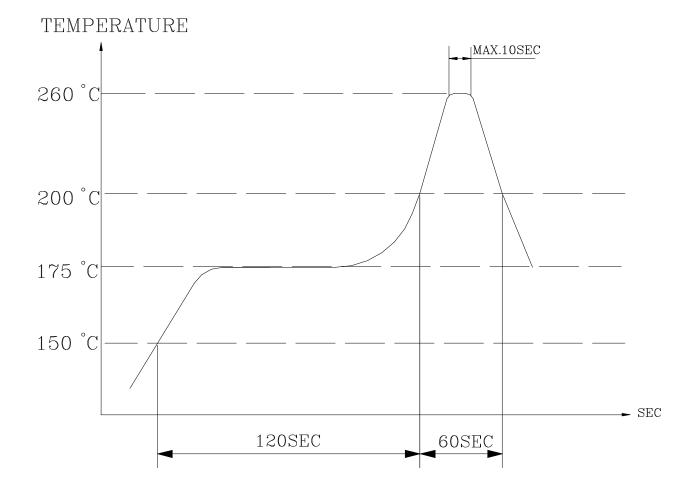
## 6. RELIABILITY

| ITEMS        | METHOD OF TEST AND MEASUREMENTS  | PERFORMANCE    |
|--------------|--|----------------|
| Coldness     | After 98 hours of being exposed to -30 ${\mathcal C}$  | No abnormality |
| withstanding | environment, should be returned to normal  | shall exist    |
|              | environment for 2 hours, then re-proceed to test.  |                |
| Hotness      | After 98 hours of being exposed to +80 ${\mathcal C}$  | No abnormality |
| withstanding | environment, should be returned to normal  | shall exist    |
|              | environment for 2 hours, then re-proceed to test.  |                |
| Humidity     | After 98 hours of being exposed to 40 $^{\circ}\!$ | No abnormality |
| withstanding | environment in actual operation, should be   | shall exist    |
|              | returned to normal environment for 2 hours, then   |                |
|              | re-proceed to test.  |                |
| Durability   | Testing after 1,000 hours actual continuous  | No abnormality |
|              | operation. (at standard measurement conditions)  | shall exist    |
| Drop         | A natural drop from 75cm high down to the  | No abnormality |
| withstanding | ground.  | shall exist    |
| Vibration    | Vibration of 2,000 cycles per minute, 2mm  | No abnormality |
| withstanding | amplitude, applied in X, Y and Z directions for 30   | shall exist    |
|              | minutes each.  |                |

#### 7. Soldering Condition

(1) Recommendable reflow soldering condition is as follows (Reflow soldering is twice)

Note: It is requested that reflow soldering should be executed after heat of product goes down to normal.

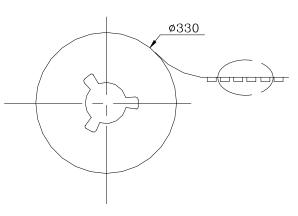


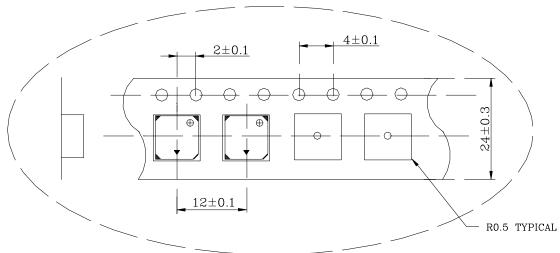
Heat resistant line
(Used when heat resistant reliablity test is performed)

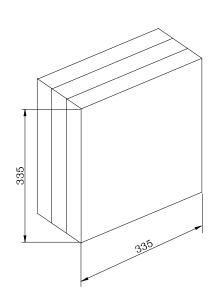
(2) Manual soldering Manual soldering temperature 350 C within 10 sec.

#### 8. PACKAGE METHOD

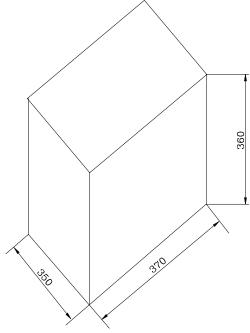
CARRIER REEL 1K PCS BUZZER







INNER BOX 1 ROLL CARRIER REEL



CARTON BOX 10 INNER BOX 10K PCS BUZZER

Unit:mm