SPECIFICATION FOR APPROVAL

产品规格书

DESCRIPTION				: SMD BUZZER
PART	NO			: KLJ-7525-3627
USER'	S	PART	NO.	:
DATE				: 2012.05.09
CUSTOMER APPROVED				•

Approved By	Checked By	Made By
明 华	黄英姿	姚力波

常州市凯丽金电子有限公司

CHANGZHOU KAILIJIN ELECTRONICS CO., LTD

- 地址:常州市天宁区恒生科技园 1-1301
- 网址: www.kailijin.cn
- 邮箱: <u>866@kailijin.cn</u>
- 电话: 0519-88671999-801
- 手机: 13656128000

KLJ-7525-3627

DATE:2012.05.09

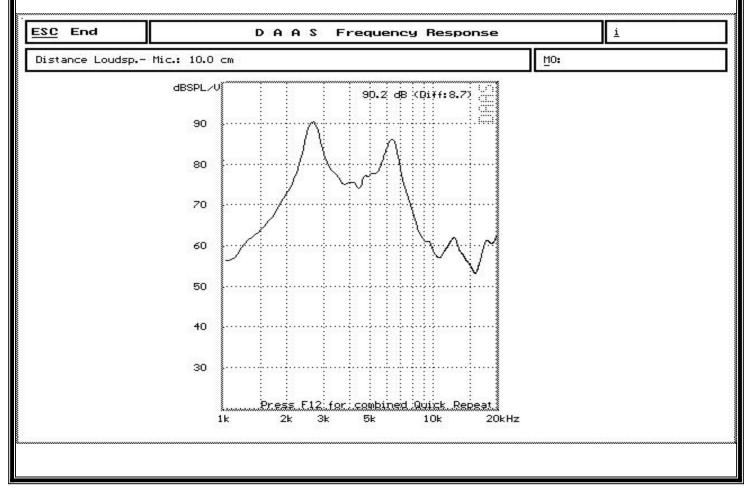
1. Electrical Characteristics

VER .:0

2731	
2.5~4.5	
3.6	
90 at Rated Voltage	
85 at 10cm at Rated Voltage	
16 ± 3	
-20 ~ +60	
-30 ~ +80	
ROHS	

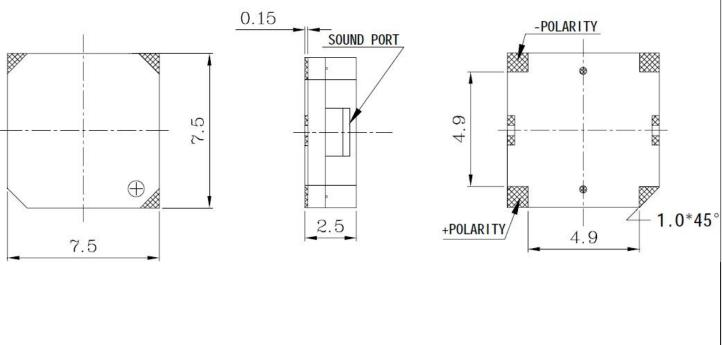
PS: Vp-p=1/2duty, square wave

2. Typical Frequency Response Curve



3 . Dimensions and Material

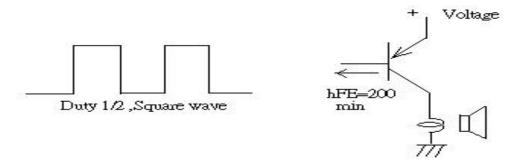
3-1 Shape



3-2 Material

Housing	LCP plastic resin (Color : Black)
Leading Pin	Tin Plated Brass
Weight (Gram)	0.6

4 . Recommend Driving Circuit



The base current Ib should high enough so that it saturates the collector current of the transistor with the CB load.

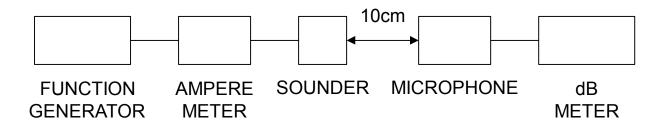
5. TESTING METHOD

· Standard Measurement conditions

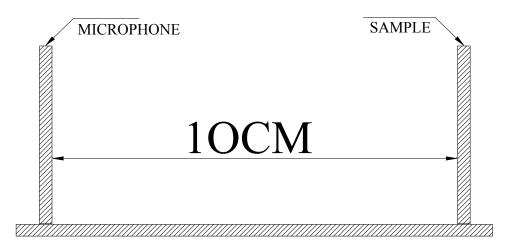
Temperature:25±2°C Humidity:45-60%

· Acoustic Characteristics

The oscillation frequency, current consumption and sound pressure are measured by the measuring instruments shown below.



In the measuring test, buzzers is placed as follows:

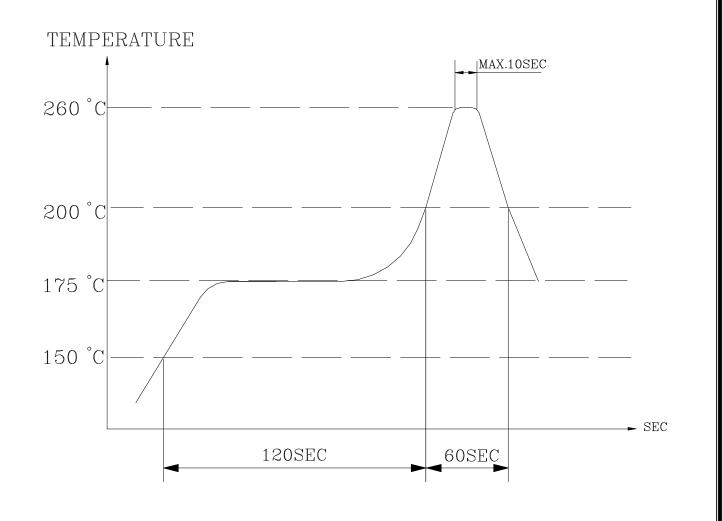


6. RELIABILITY

ITEMS	METHOD OF TEST AND MEASUREMENTS	PERFORMANCE
Coldness	After 98 hours of being exposed to -30 $^{\circ}\!C$	No abnormality
withstanding	environment, should be returned to normal	shall exist
	environment for 2 hours, then re-proceed to test.	
Hotness	After 98 hours of being exposed to +80 ${}^\circ\!\!C$	No abnormality
withstanding	environment, should be returned to normal	shall exist
	environment for 2 hours, then re-proceed to test.	
Humidity	After 98 hours of being exposed to 40 ${}^\circ\!\!{}^\circ$ 95%RH	No abnormality
withstanding	environment in actual operation, should be	shall exist
	returned to normal environment for 2 hours, then	
	re-proceed to test.	
Durability	Testing after 1,000 hours actual continuous	No abnormality
	operation. (at standard measurement conditions)	shall exist
Drop	A natural drop from 75cm high down to the	No abnormality
withstanding	ground.	shall exist
Vibration	Vibration of 2,000 cycles per minute, 2mm	No abnormality
withstanding	amplitude, applied in X, Y and Z directions for 30	shall exist
	minutes each.	

7.Soldering Condition

- (1)Recommendable reflow soldering condition is as follows
 (Reflow soldering is twice)
- Note:It is requested that reflow soldering should be executed after heat of product goes down to normal.



Heat resistant line

(Used when heat resistant reliablity test is performed)

(2) Manual soldering

Manual soldering temperature 350°C within 10 sec.

