


DATASHEET

1.9mm Round Subminiature "Z-Bend" Lead Phototransistor PT91-21B/TR10



Features

- Fast response time
- High photo sensitivity
- Small junction capacitance
- Compatible with infrared and vapor phase reflow solder process.
- Pb free
- The product itself will remain within RoHS compliant version.

Descriptions

• PT91-21B/TR10 is a phototransistor in miniature SMD package which is molded in black plastic with spherical top view lens. The device is spectrally matched to infrared emitting diode.

Applications

- Miniature switch
- Counters and sorter
- Position sensor
- Infrared applied system

Device Selection Guide

Part Category	Chip Material	Lens Color	
PT	Silicon	Black	

Revision

: 6

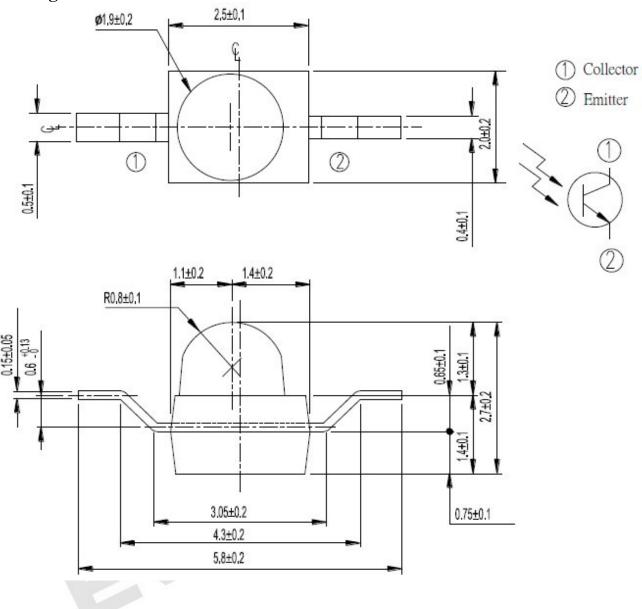
www.everlight.com

Release Date: 2015-10-06 19:56:15.0

Copyright © 2013, Everlight All Rights Reserved. Release Date : 23-Sep-2015. Issue No:DPT-0000299. Rev:6

LifecyclePhase: Expired Period: Forever Expired Period: Forever

Package Dimensions



Notes: 1.All dimensions are in millimeters

2. Tolerances unless dimensions ±0.1mm

Revision

: 6 LifecyclePhase:

Expired Period: Forever

Release Date:2015-10-06 19:56:15.0

Absolute Maximum Ratings (Ta=25)

Parameter	Symbol	Rating	Units
Collector-Emitter Voltage	V_{CEO}	30	V
Emitter-Collector-Voltage	V_{ECO}	5	V
Collector Current	I_{C}	20	mA
Operating Temperature	T_{opr}	-25 ∼ +85	
Storage Temperature	T_{stg}	-40 ~ +85	
Soldering Temperature *1	T_{sol}	260	
Power Dissipation at(or below) 25 Free Air Temperature	P_d	75	mW

Notes: *1:Soldering time 5 seconds.

Electro-Optical Characteristics (Ta=25)

Parameter	Symbol	Condition	Min	Тур	Max	Unit
Rang Of Spectral Bandwidth	$\lambda_{0.5}$		730		1100	nm
Wavelength Of Peak Sensitivity	$\lambda_{ ext{P}}$			940	1	nm
Collector-Emitter Breakdown Voltage	$\mathrm{BV}_{\mathrm{CEO}}$	I_{C} =100 μ A Ee=0mW/cm ²	30			V
Emitter-Collector Breakdown Voltage	$\mathrm{BV}_{\mathrm{ECO}}$	$I_E=10\mu A$ $Ee=0mW/cm^2$	5			V
Collector-Emitter Saturation Voltage	$V_{\text{CE(sat)}}$	$I_C=2mA$ Ee=1mW/cm ²			0.4	V
Collector Dark Current	I_{CEO}	V _{CE} =20V Ee=0mW/cm ²			100	nA
On State Collector Current	$I_{C(ON)}$	V _{CE} =5V Ee=1mW/cm ²	1.0	3.0		mA

3

Revision

: 6

www.everlight.com

Release Date:2015-10-06 19:56:15.0

Copyright © 2013, Everlight All Rights Reserved. Release Date : 23-Sep-2015. Issue No:DPT-0000299. Rev:6

LifecyclePhase: Expired Period: Forever Expired Period: Forever

Typical Electro-Optical Characteristics Curves

Fig.1 Spectral Sensitivity

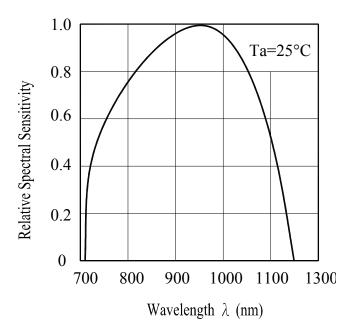


Fig.2 Collector Current vs. Irradiance

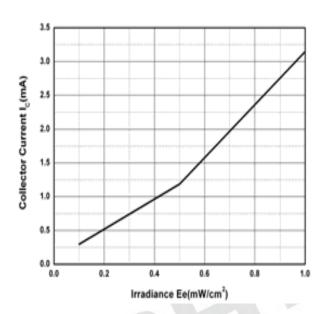
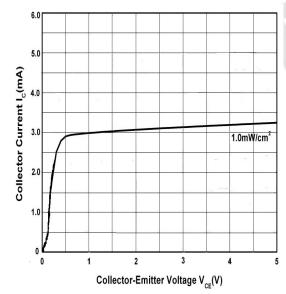


Fig.3 Collector Current vs.

Collector-Emitter Voltage



Revision

: 6 LifecyclePhase: Release Date:2015-10-06 19:56:15.0

Precautions For Use

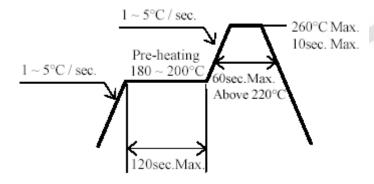
1. Over-current-proof

Customer must apply resistors for protection, otherwise slight voltage shift will cause big current change (Burn out will happen).

- 2. Storage
 - 2.1 Do not open moisture proof bag before the products are ready to use.
 - or less and 90%RH or less. 2.2 Before opening the package, the Phototransisitor should be kept at 30
 - 2.3 The Phototransisitor should be used within a year.
 - 2.4 After opening the package, the Phototransisitor should be kept at 30 or less and 60%RH or less.
- 2.5 The Phototransisitor should be used within 168 hours (7 days) after opening the package.
- 2.6 If the moisture absorbent material (silica gel) has faded away or the Phototransisitor have exceeded the storage time, baking treatment should be performed using the following conditions.

for 24 hours. Baking treatment: 60±5

- 3. Soldering Condition
- 3.1 Pb-free solder temperature profile



- 3.2 Reflow soldering should not be done more than two times.
- 3.3 When soldering, do not put stress on the Phototransisitor during heating.
- 3.4 After soldering, do not warp the circuit board.

5

Revision

www.everlight.com

Release Date: 2015-10-06 19:56:15.0

Expired Period: Forever

Copyright © 2013, Everlight All Rights Reserved. Release Date: 23-Sep-2015. Issue No:DPT-0000299. Rev:6

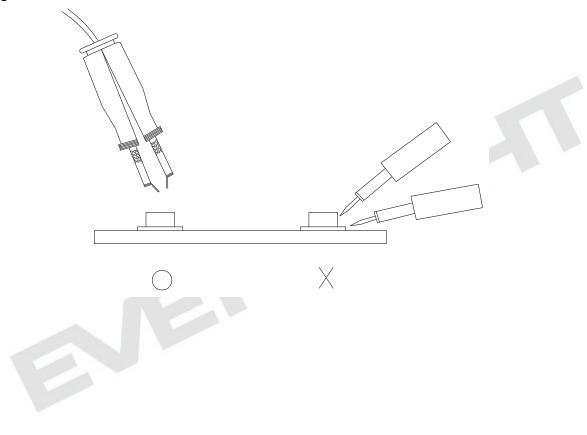
: 6 LifecyclePhase:

4. Soldering Iron

Each terminal is to go to the tip of soldering iron temperature less than 350 for 3 seconds within once in less than the soldering iron capacity 25W. Leave two seconds and more intervals, and do soldering of each terminal. Be careful because the damage of the product is often started at the time of the hand solder.

5.Repairing

Repair should not be done after the Phototransisitor have been soldered. When repairing is unavoidable, a double-head soldering iron should be used (as below figure). It should be confirmed beforehand whether the characteristics of the Phototransisitor will or will not be damaged by repairing.



6

Revision

: 6

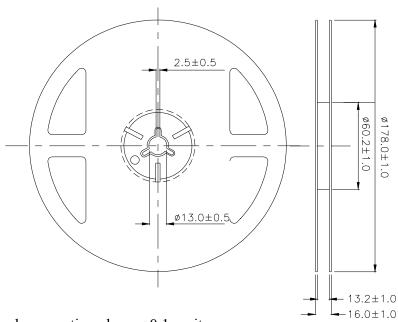
www.everlight.com

Release Date: 2015-10-06 19:56:15.0

Copyright © 2013, Everlight All Rights Reserved. Release Date : 23-Sep-2015. Issue No:DPT-0000299. Rev:6

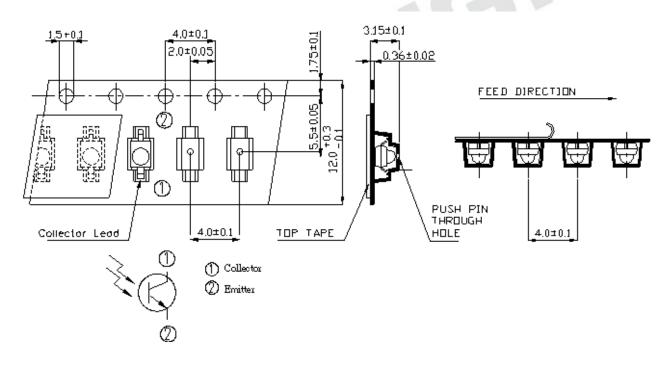
LifecyclePhase: Expired Period: Forever Expired Period: Forever

Package Dimensions



Note: The tolerances unless mentioned are ±0.1, unit=mm.


Carrier Taping Dimensions: (Quantity: 1000PCS/Reel)



Note: The tolerances unless mentioned are ±0.1, unit=mm

Release Date: 2015-10-06 19:56:15.0

Label Form Specification



CPN: Customer's Production Number

P/N: Production Number QTY: Packing Quantity

CAT: Ranks

HUE: Peak Wavelength

REF: Reference

LOT No: Lot Number

Notes

- 1. Above specification may be changed without notice. EVERLIGHT will reserve authority on material change for above specification.
- 2. When using this product, please observe the absolute maximum ratings and the instructions for using outlined in these specification sheets. EVERLIGHT assumes no responsibility for any damage resulting from use of the product which does not comply with the absolute maximum ratings and the instructions included in these specification sheets.
- 3. These specification sheets include materials protected under copyright of EVERLIGHT corporation. Please don't reproduce or cause anyone to reproduce them without EVERLIGHT's consent.

EVERLIGHT ELECTRONICS CO., LTD.

Office: No. 6-8, Zhonghua Rd., Shulin Dist.,

New Taipei City 23860, Taiwan

Tel: 886-2-2685-6688 Fax: 886-2685-2699, 6897

http://www.everlight.com

Release Date: 2015-10-06 19:56:15.0

Expired Period: Forever

8

Revision

www.everlight.com

Copyright © 2013, Everlight All Rights Reserved. Release Date : 23-Sep-2015. Issue No:DPT-0000299. Rev:6

: 6 LifecyclePhase: