0.105 (2.67) 0.095 (2.41)



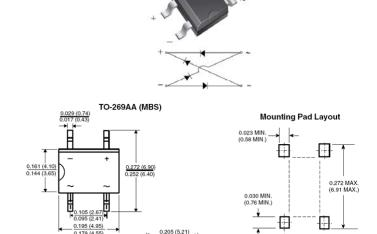
# Miniautre Glass Passivated Single-Phase Surface Mount Bridge Rectifier Reverse Voltage 200 to 1000 Volts Forward Current 0.5 Ampere

#### **Features**

- Plastic package has Underwriters Laboratory Flammability Classification 94V-0
- ◆ Glass passivated chip junctions
- ◆ High surge overload rating:35A peak
- ◆ Saves space on printed circuit boards
- ◆ High temperature soldering guaranteed:260°C/10 seconds
- ◆ Add suffix "E" for Halogen Free
- ◆ Halogen-free according to IEC 61249-2-21 definition

#### **Mechanical Data**

- ◆ Case:Molded plastic body over passivated junctions
- ◆ Terminals: plated leads solderable per MIL-STD-750, Method 2026
- ◆ Mounting Position:Any
- ♦ Weight:0.078 oz.,0.22g



## **Maximum Ratings & Electrical Characteristics**

(T<sub>A</sub>=25°C unless otherwise noted)

Parameter	Symbol	MB2S	MB4S	MB6S	MB8S	MB10S	Unit
Maximum repetitive peak reverse voltage	$V_{RRM}$	200	400	600	800	1000	V
Maximum RMS voltage	$V_{RMS}$	140	280	420	560	700	V
Maximum DC blocking voltage	$V_{DC}$	200	400	600	800	1000	V
Maximum Average forward output current (see Fig.1) on glass-epoxy P.C.B on aluminum substrate	I <sub>F(AV)</sub>	0.5 <sup>(1)</sup> 0.8 <sup>(2)</sup>					
Peak forward surge current 8.3 MS single HALF sine-way superimposed on rated load (JEDEC Method)	I <sub>FSM</sub>	35					
Rating for fusig (t<8.3ms)	l <sup>2</sup> t	5					
Maximum instantaneous forward voltage drop per leg at 0.4A	VF	1.00					
Maximum DC reverse current at TA=25℃ rated DC blocking voltage per leg TA=125℃	IR	5 100					
Typical thermal resistance per leg	$R_{ hetaJA}$ $R_{ hetaJA}$ $R_{ hetaJL}$	85 <sup>(1)</sup> 70 <sup>(2)</sup> 20 <sup>(1)</sup>					
Typical junction capacitance per at 4.0V,1.0MHz	Cj	13					
Operating junction and storage temperature range	$T_{J,T_{STG}}$	-55 to +150					

Notes: 1. On glass epoxy P.C.B. mounted on 0.05×0.05"(1.3×1.3mm) pads

2. On aluminum substrate P.C.B.whth an area of 0.8×0.8" (20×20mm) mounted on 0.05×0.05"(1.3×1.3mm) solder pad

Miniautre Glass Passivated Single-Phase Surface Mount Bridge Rectifier

Reverse Voltage 200 to 1000 Volts Forward Current 0.5 Ampere

### **Ratings and Characteristics Curves**

(TA =  $25^{\circ}$ C unless otherwise noted)

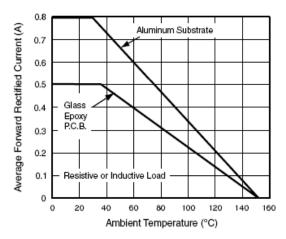


Figure 1.Derating Curve for Output Rectified Current

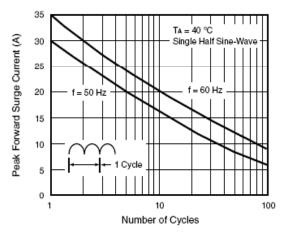


Figure 2.Maximum Non-Repetitive Peak Forward Surge Current Per Leg

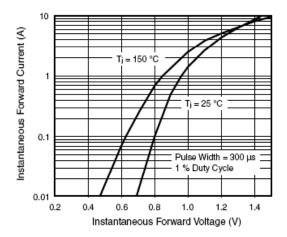


Figure 3. Typical Forward Voltage Characteristics Per Leg

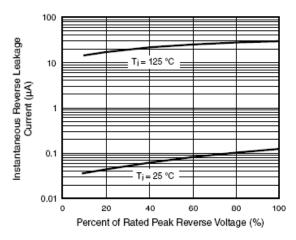


Figure 4.Typical Reverse Leakage Characteristics Per Leg

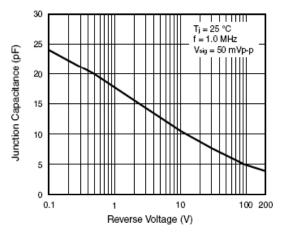
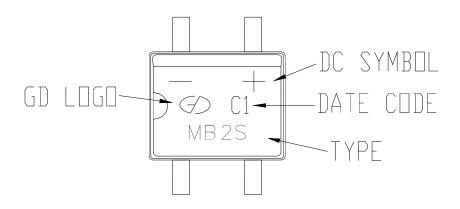


Figure 5. Typical Junction Capacitance Per Leg



Miniautre Glass Passivated Single-Phase Surface Mount Bridge Rectifier Reverse Voltage 200 to 1000 Volts Forward Current 0.5 Ampere

Marking



### DATE CODE

Year	2009	2010	2011	2012	2013	2014	2015	2016	2017	2018	2019	2020
Code	9	Α	В	С	D	Е	F	G	Н	J	K	0
Month	1	2	3	4	5	6	7	8	9	10	11	12
Code	1	2	3	4	5	6	7	8	9	0	N	D